

MONTHLY SUMMARY REPORT

State Board of Administration of Florida

November 30 2024



CONTENTS

- **3** INTRODUCTION
- 3 DISCLOSURE OF MATERIAL IMPACTS
- 3 FACTS-AT-A-GLANCE
- 4 Porfolio Manager Commentary
- 5 PORTFOLIO COMPOSITION
- 6 FUND PERFORMANCE
- 7 PRIME Account Summary
- 8 INVENTORY OF HOLDINGS
- 14 PARTICIPANT CONCENTRATION
- 15 COMPLIANCE
- 16 TRADE ACTIVITY

Past performance is no guarantee of future results.

Views are as of the issue date and are subject to change based on market conditions and other factors. These views should not be construed as a recommendation for any specific security.

An investment in Florida PRIME is neither insured nor guaranteed by the Federal Deposit Insurance Corporation or any other government agency.

Although money market funds seek to preserve the value of your investment at \$1.00 per share, it is possible to lose money by investing in this fund.



INTRODUCTION

This report is prepared for stakeholders in Florida PRIME in accordance with Section 218.409(6)(a), Florida Statutes. The statute requires:

(1) Reporting of any material impacts on the funds and any actions or escalations taken by staff to address such impacts;

(2) Presentation of a management summary that provides an analysis of the status of the current investment portfolio and the individual transactions executed over the last month; and

(3) Preparation of the management summary "in a manner that will allow anyone to ascertain whether the investment activities during the reporting period have conformed to investment policies."

This report, which covers the period from November 30 I, 2024, through November 30, 2024, has been prepared by the SBA with input from Federated Hermes ("Federated"), investment advisor for Florida PRIME in a format intended to comply with the statute.

DISCLOSURE OF MATERIAL IMPACTS

During the reporting period, Florida PRIME was in material compliance with investment policy. There were no developments that had a material impact on the liquidity or operation of Florida PRIME. Details are available in the PRIME policy compliance table. This report also includes details on market conditions; fees; fund holdings, transactions and performance; and client composition.



FACTS-AT-A-GLANCE PRIME is an exclusive service for Florida governmental organizations, providing a cost-effective investment vehicle for their surplus funds. Florida PRIME, the Local Government Surplus Funds Trust Fund, is utilized by hundreds of governmental investors including state agencies, state universities and colleges, counties, cities, special districts, school boards, and other direct support organizations of the State of Florida.

Florida PRIME is a government investment pool that offers management by an industry leader in professional money management, conservative investment policies, an extensive governance framework, a Standard & Poor's "AAAm" rating, full transparency, and best-in-class financial reporting.



PORTFOLIO MANAGER COMMENTARY

Records, as they say, are made to be broken. But some seem so out of reach we don't pay attention to them until they are nearly upon us. Think Cal Ripken's consecutive games-played streak, Katie Ledecky's gold medals or LeBron James' career points. That's the case with the record amount of money market fund assets under management reached in late November. That number? \$7 trillion. The broader liquidity market, including pooled investments such as Florida Prime, is also experiencing highs.

Of course, the tremendous inflows started when the Federal Reserve began hiking rates in March 2022 and continued as rates climbed through 3%, 4% and 5%. But with the Fed cutting rates, surely the recent success is coming to an end, right? We don't think so. A hypothetical theme popular in the markets in the coming months might be that clients can hardly wait to transfer their "sideline cash" to the stock and bond markets if yields dip much further. We believe that for most investors, cash is not coal waiting to be shoveled into a furnace to power riskier asset classes. Liquidity vehicles' utility as a mechanism to pay expenses with the potential for an attractive return and as a crucial part of a balanced portfolio will persist. If the Fed's terminal fed funds rate settles in the mid 3s (we now think 3.5% to 4% is possible), cash should remain a robust investment.

It is still too early to truly assess the ramifications on the liquidity markets of Donald Trump's return to the White House. We don't invest based on rumor, speculation or promises. However, we continue to think many of his potential policies, especially on tariffs and immigration, could be inflationary. Those primarily impact the money markets through the Fed, which should be factored into its updated Summary of Economic Projections released after its meeting on Dec. 18. In fact, that document is probably more important than the Committee's decision to lower or maintain the target range—at present a coinflip as we expect policymakers to adopt an every-othermeeting cut approach in 2025. A pause in December likely means a cut in January; a cut likely means a pause. If policymakers slow the pace of easing due to concerns about inflation stalling or trending back up, money markets likely will see yields stabilize at elevated levels.

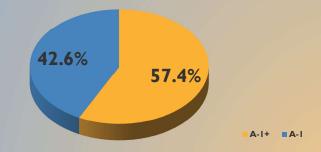
The cyclical inflow season commenced in November, with Pool assets under management increasing by \$900 million to reach \$25.40 billion. The yield of the portfolio declined by 19 basis points due to the Fed easing, ending at 4.85%.

The Pool's manager found value in fixed-rate securities compared to floating-rate securities.. This led to a shortening of the portfolio's Weighted Average Maturity (WAM) by 3 days to end at 47 days and its Weighted Average Life (WAL) by nine days to reach 67 days. At the end of the month, yields on I-, 3-, 6- and I2-month U.S. Treasuries were 4.61%, 4.49%, 4.43% and 4.28%, respectively.

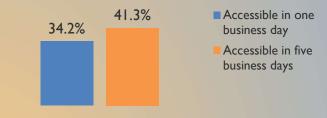


PORTFOLIO COMPOSITION FOR NOVEMBER 30 2024

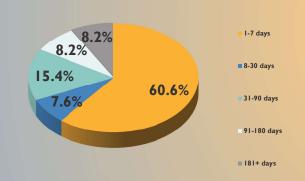
CREDIT QUALITY COMPOSITION



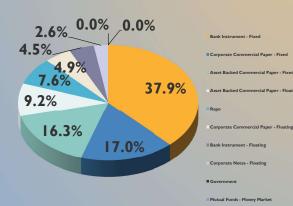
HIGHLY LIQUID HOLDINGS-11/26



EFFECTIVE MATURITY SCHEDULE



PORTFOLIO COMPOSITION



TOP HOLDINGS & AVG. MATURITY

١.	Cooperatieve Rabobank UA	4.9%					
2.	Mizuho Financial Group, Inc.	4.8%					
3.	ABN Amro Bank NV	4.8%					
4.	Toronto Dominion Bank	4.8%					
5.	Australia & New Zealand Banking Group Ltd.	4.7%					
6.	Bank of Montreal	4.7%					
7.	DNB Bank ASA	4.6%					
8.	JPMorgan Chase & Co.	4.6%					
9.	National Bank of Canada	4.6%					
10.	Canadian Imperial Bank of Commerce	4.4%					
SEC	Weighted Average Maturity (WAM)						
47 C	47 Days						
We	Weighted Average Life (Spread WAL)						
67 C	o7 Days						

Percentages based on total value of investments



FUND PERFORMANCE THROUGH NOVEMBER 2024

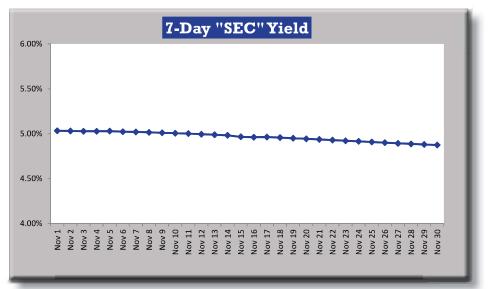
		Florida PRIME	Performance Data
	Annualized Net Participant Yield ¹	Net-of-Fee Benchmark ²	Above (Below) Benchmark
One Month	4.82%	4.66%	0.15%
Three Months	5.20%	4.98%	0.22%
One Year	5.55%	5.24%	0.31%
Three Years	4.07%	3.73%	0.34%
Five Years	2.63%	2.38%	0.25%
Ten Years	1.97%	1.72%	0.25%
Since 1/96	2.59%	2.36%	0.22%

Note: Net asset value at month end: \$25,749 million, which includes investments at market value, plus all cash, accrued interest receivable and payables., ¹Net of fees. Participant yield is calculated on a 365-day basis and includes adjustments for expenses and other accounting items to reflect realized earnings by participants. ² ²The net-of-fee benchmark is the S&P AAA/AA Rated GIP All 30-Day Net Index for all time periods.

ABOUT ANNUALIZED YIELDS:

Performance data in the table and chart is annualized, meaning that the amounts are based on yields for the periods indicated, converted to their equivalent if obtained for a 12-month period.

For example, ignoring the effects of compounding, an investment that earns 0.10% over a 1-month period yields 1.20% on an annualized basis. Likewise, an investment that earns a total of 3.60% over three years yields 1.20% on an annualized basis, ignoring compounding.



The 7-Day "SEC" Yield in the chart is calculated in accordance with the yield methodology set forth by SEC Rule 2a-7 for money market funds. The 7-day yield = net income earned over a 7-day period / average units outstanding over the period / 7 times 365. Note that unlike other performance measures, the SEC yield does not include realized gains and losses from sales of securities.



PRIME ACCOUNT SUMMARY FOR NOVEMBER 2024

	Summ	ary of Cash Flows
Opening Balance (11/01/24)	\$	24,492,596,297
Participant Deposits		3,768,911,601
Gross Earnings		98,737,297
Participant Withdrawals		(2,885,849,782)
Fees		(667,623)
Closing Balance (11/30/24)	\$	25,473,727,790
Net Change over Month	\$	981,131,493

	Detailed Fee Disclosu Basis Po				
November	Amount	Equivalent*			
SBA Client Service, Account Mgt. &					
Fiduciary Oversight Fee	\$ 201,407.49	0.97			
Federated Investment Management Fee	437,502.49	2.10			
BNY Mellon Custodial Fee**	7,810.14	0.04			
Bank of America Transfer Agent Fee	11,002.08	0.05			
S&P Rating Maintenance Fee	4,098.36	0.02			
Audit/External Review Fees	 5,802.13	0.03			
Total Fees	\$ 667,622.69	3.21			

*The basis point equivalent is an annualized rate based on the dollar amount of fees charged for the month times 12, divided by an average of the fund's beginning and ending total value (amortized cost) for the month which was \$24,983,162,044.

**All custodian banking fees are allocated based on both market value (size) and level of service accurately passing through all charges to pool participants. Charges may fluctuate month-to-month.

The data included in this report is unaudited.



INVENTORY OF HOLDINGS FOR NOVEMBER 29,2024

Security Name	Security Classification	Cpn	Maturity	Rate Reset	Par	Current Yield	Amort Cost (2)	Mkt Value (1)	Unrealiced Gain/Loss
1320 W Jefferson LLC, Sep 01, 2060	VARIABLE RATE DEMAND NOTE	4.74	9/1/2060	12/5/2024	5,500,000	4.81	\$5,500,000	\$5,500,000	\$0
ABN Amro Bank NV, Amsterdam TD	TIME DEPOSIT	4.58	12/2/2024		1,225,000,000	4.66	\$1,225,000,000	\$1,225,000,000	\$0
AJC Capital, LLC, Jan 01, 2042	VARIABLE RATE DEMAND NOTE	4.75	1/1/2042	12/5/2024	5,530,000	4.75	\$5,530,000	\$5,530,000	\$0
ARI Fleet Lease Trust 2024-A, A I, 5.568%, 03/14/2025	ASSET BACKED NOTE	5.57	3/14/2025		859,588	5.57	\$859,588	\$859,588	\$0
Albion Capital LLC CPABS4-2	COMMERCIAL PAPER - ABS- 4(2)		12/4/2024		78,669,000	4.90	\$78,637,664	\$78,618,552	-\$19,112
Albion Capital LLC CPABS4-2	COMMERCIAL PAPER - ABS- 4(2)		2/28/2025		108,165,000	4.79	\$106,921,553	\$106,908,959	-\$12,594
Anglesea Funding LLC CPABS4-2	COMMERCIAL PAPER - ABS- 4(2)		12/2/2024		135,000,000	4.69	\$134,982,713	\$134,948,427	-\$34,285
Anglesea Funding LLC CPABS4-2	COMMERCIAL PAPER - ABS- 4(2)		12/4/2024		100,000,000	4.79	\$99,949,626	\$99,936,290	-\$13,336
Anglesea Funding LLC CPABS4-2	COMMERCIAL PAPER - ABS- 4(2)		12/16/2024		100,000,000	4.71	\$99,802,000	\$99,782,43 I	-\$19,569
Anglesea Funding LLC CPABS4-2	COMMERCIAL PAPER - ABS- 4(2)		12/19/2024		85,000,000	4.72	\$84,803,650	\$84,782,195	-\$21,455
Anglesea Funding LLC CPABS4-2	COMMERCIAL PAPER - ABS- 4(2)		1/6/2025		50,000,000	4.89	\$49,758,652	\$49,755,780	-\$2,872
Anglesea Funding LLC CPABS4-2	COMMERCIAL PAPER - ABS- 4(2)		1/9/2025		55,000,000	4.89	\$54,718,875	\$54,710,212	-\$8,664
Anglesea Funding LLC CPABS4-2	COMMERCIAL PAPER - ABS- 4(2)		2/18/2025		100,000,000	5.09	\$98,921,580	\$98,958,925	\$37,345
Anglesea Funding LLC CPABS4-2	COMMERCIAL PAPER - ABS- 4(2)		2/19/2025		65,000,000	4.76	\$64,330,223	\$64,314,897	-\$15,325
Anglesea Funding LLC CPABS4-2	COMMERCIAL PAPER - ABS- 4(2)		2/21/2025		85,000,000	4.77	\$84,101,644	\$84,082,113	-\$19,531
Anglesea Funding LLC, Mar 14, 2025	COMMERCIAL PAPER ASSET BACKED CALLABLE	4.81	3/14/2025	12/3/2024	145,000,000	4.88	\$145,000,000	\$145,011,642	\$11,642
Archer LLC, Jun 01, 2060	VARIABLE RATE DEMAND NOTE	4.74	6/1/2060	12/5/2024	18,000,000	4.81	\$18,000,000	\$18,000,000	\$0
Ascension Health Alliance Senior Credit Group CP	COMMERCIAL PAPER		1/14/2025		10,000,000	4.88	\$9,941,944	\$9,938,766	-\$3,178
Ascension Health Alliance Senior Credit Group CP	COMMERCIAL PAPER		1/28/2025		40,000,000	4.89	\$39,693,889	\$39,683,884	-\$10,005
Atlantic Asset Securitization LLC CPABS4-2	COMMERCIAL PAPER - ABS- 4(2)		12/16/2024		80,000,000	4.91	\$79,832,328	\$79,825,945	-\$6,383
Atlantic Asset Securitization LLC CPABS4-2	COMMERCIAL PAPER - ABS- 4(2)		1/10/2025		10,000,000	4.88	\$9,946,585	\$9,945,563	-\$1,022
Australia & New Zealand Banking Group, Melbourne TD	TIME DEPOSIT	4.58	12/2/2024		1,200,000,000	4.66	\$1,200,000,000	\$1,200,000,000	\$0
BPCE SA CP4-2	COMMERCIAL PAPER - 4-2		12/16/2024		175,000,000	5.26	\$174,628,124	\$174,622,121	-\$6,004
BPCE SA CP4-2	COMMERCIAL PAPER - 4-2		3/3/2025		100,000,000	4.74	\$98,824,444	\$98,810,378	-\$14,066
BWF Forge TL Properties Owner LLC, May 01, 2059	VARIABLE RATE DEMAND NOTE	4.74	5/1/2059	12/5/2024	28,500,000	4.74	\$28,500,000	\$28,500,000	\$0
Bank of America N.A. CD	CERTIFICATE OF DEPOSIT	5.18	1/24/2025		114,000,000	5.20	\$114,000,000	\$114,071,877	\$71,877
Bank of America N.A. CD	CERTIFICATE OF DEPOSIT	5.22	2/5/2025		95,000,000	5.24	\$95,000,000	\$95,077,042	\$77,042
Bank of America N.A. CD	CERTIFICATE OF DEPOSIT	5.20	2/10/2025		50,000,000	5.22	\$50,000,000	\$50,040,413	\$40,413
Bank of America N.A. CD	CERTIFICATE OF DEPOSIT	5.48	5/9/2025		42,000,000	5.50	\$42,000,000	\$42,137,196	\$137,196
Bank of America N.A. CD	CERTIFICATE OF DEPOSIT	5.53	5/28/2025		95,000,000	5.55	\$95,000,000	\$95,380,709	\$380,709
Bank of America N.A. Repo Triparty Term Fixed 7 or More Days	REPO TRIPARTY TERM FIXED >= 7 DAYS	4.58	12/2/2024		1,818,000,000	4.64	\$1,818,000,000	\$1,818,000,000	\$0
Bank of America N.A., Jul 31, 2025	VARIABLE RATE CERTIFICATE OF DEPOSIT	4.93	7/31/2025	12/3/2024	100,000,000	5.00	\$100,000,000	\$100,045,538	\$45,538
Bank of Montreal CDYAN	CERTIFICATE OF DEPOSIT - YANKEE	5.50	6/10/2025		100,000,000	5.52	\$100,000,000	\$100,402,603	\$402,603
Bank of Montreal CP4-2	COMMERCIAL PAPER - 4-2		1/27/2025		35,000,000	5.15	\$34,729,565	\$34,737,248	\$7,683
Bank of Montreal CP4-2	COMMERCIAL PAPER - 4-2		5/2/2025		105,000,000	5.56	\$102,672,502	\$102,961,083	\$288,581
Bank of Montreal CP4-2	COMMERCIAL PAPER - 4-2		5/8/2025		25,000,000	5.52	\$24,428,348	\$24,497,408	\$69,059
Bank of Montreal CP4-2	COMMERCIAL PAPER - 4-2		6/24/2025		150,000,000	5.45	\$145,601,043	\$146,152,388	\$551,345
Bank of Montreal, Jan 06, 2025	VARIABLE RATE CERTIFICATE OF DEPOSIT	5.09	1/6/2025	12/3/2024	165,000,000	5.16	\$165,000,000	\$165,062,385	\$62,385
Bank of Montreal, Jan 06, 2025	VARIABLE RATE CERTIFICATE OF DEPOSIT	4.96	1/6/2025	12/3/2024	135,000,000	5.03	\$135,000,000	\$135,032,443	\$32,443
Bank of Montreal, Jan 06, 2025	VARIABLE RATE COMMERCIAL PAPER - 4-2	4.96	1/6/2025	12/3/2024	175,000,000	5.03	\$175,000,000	\$175,042,432	\$42,432

See notes at end of table.



INVENTORY OF HOLDINGS FOR NOVEMBER 29,2024

Security Name	Security Classification	Cpn	Maturity	Rate Reset	Par	Current Yield	Amort Cost (2)	Mkt Value (1)	Unrealiced Gain/Loss
Bank of Montreal, Mar 07, 2025	VARIABLE RATE COMMERCIAL PAPER - 4-2	4.88	3/7/2025	12/3/2024	100,000,000	4.95	\$100,000,000	\$100,038,209	\$38,209
Bank of Montreal, Mar 12, 2025	VARIABLE RATE COMMERCIAL PAPER - 4-2	4.88	3/12/2025	12/3/2024	200,000,000	4.95	\$200,000,000	\$200,077,170	\$77,170
Bank of New York Mellon CP	COMMERCIAL PAPER		12/5/2024		200,000,000	4.69	\$199,897,556	\$199,848,048	-\$49,508
Bank of Nova Scotia, Toronto, Jan 03, 2025	VARIABLE RATE CERTIFICATE OF DEPOSIT	4.96	1/3/2025	12/3/2024	170,000,000	5.03	\$170,000,000	\$170,040,958	\$40,958
Barton Capital S.A. CPABS4-2	COMMERCIAL PAPER - ABS- 4(2)		12/6/2024		50,000,000	4.76	\$49,962,506	\$49,955,375	-\$7,131
Bedford Row Funding Corp., Dec 12, 2024	VARIABLE RATE COMMERCIAL PAPER-ABS-4(2)	4.81	12/12/2024	12/3/2024	100,000,000	4.88	\$100,000,000	\$100,003,970	\$3,970
Bedford Row Funding Corp., Jan 08, 2025	VARIABLE RATE COMMERCIAL PAPER-ABS-4(2)	4.81	1/8/2025	12/3/2024	50,000,000	4.88	\$50,000,000	\$50,005,484	\$5,484
Bedford Row Funding Corp., Jan 16, 2025	VARIABLE RATE COMMERCIAL PAPER-ABS-4(2)	4.81	1/16/2025	12/3/2024	75,000,000	4.88	\$75,000,000	\$75,006,237	\$6,237
Bennington Stark Capital Co., LLC CPABS4-2	COMMERCIAL PAPER - ABS- 4(2)		12/3/2024		75,000,000	4.68	\$74,975,357	\$74,961,738	-\$13,619
BofA Securities, Inc. CP4-2	COMMERCIAL PAPER - 4-2		4/2/2025		100,000,000	4.58	\$98,508,889	\$98,418,426	-\$90,463
BofA Securities, Inc. CP4-2	COMMERCIAL PAPER - 4-2		4/4/2025		15,000,000	4.66	\$14,768,534	\$14,759,025	-\$9,509
Canadian Imperial Bank of Commerce CDYAN	CERTIFICATE OF DEPOSIT - YANKEE	4.17	10/1/2025		256,000,000	4.20	\$256,000,000	\$255,115,643	-\$884,357
Canadian Imperial Bank of Commerce CDYAN	CERTIFICATE OF DEPOSIT - YANKEE	4.46	10/8/2025		150,000,000	4.48	\$150,000,000	\$149,833,502	-\$166,499
Canadian Imperial Bank of Commerce CDYAN	CERTIFICATE OF DEPOSIT - YANKEE	5.53	4/10/2025		150,000,000	5.55	\$150,000,000	\$150,427,829	\$427,829
Canadian Imperial Bank of Commerce CDYAN	CERTIFICATE OF DEPOSIT - YANKEE	5.55	4/17/2025		15,000,000	5.57	\$15,000,000	\$15,046,536	\$46,536
Canadian Imperial Bank of Commerce CDYAN	CERTIFICATE OF DEPOSIT - YANKEE	5.50	5/23/2025		100,000,000	5.52	\$100,000,000	\$100,370,655	\$370,655
Canadian Imperial Bank of Commerce CP4-2	COMMERCIAL PAPER - 4-2		2/4/2025		50,000,000	5.20	\$49,550,235	\$49,576,005	\$25,770
Canadian Imperial Bank of Commerce CP4-2	Commercial Paper - 4-2		5/22/2025		200,000,000	5.52	\$195,022,036	\$195,672,620	\$650,584
Canadian Imperial Bank of Commerce CP4-2	COMMERCIAL PAPER - 4-2		11/12/2025		100,000,000	4.65	\$95,749,361	\$95,773,844	\$24,483
Canadian Imperial Bank of Commerce, Jan 03, 2025	VARIABLE RATE CERTIFICATE OF DEPOSIT	5.09	1/3/2025	12/3/2024	110,000,000	5.16	\$110,000,000	\$110,046,611	\$46,611
Chariot Funding LLC, Jun 04, 2025	COMMERCIAL PAPER ASSET BACKED CALLABLE	4.88	6/4/2025	12/3/2024	135,000,000	4.95	\$135,000,000	\$135,013,333	\$13,333
Chariot Funding LLC, Jun 17, 2025	COMMERCIAL PAPER ASSET BACKED CALLABLE	4.88	6/17/2025	12/3/2024	83,000,000	4.95	\$83,000,000	\$83,008,63 I	\$8,631
Chariot Funding LLC, Mar 04, 2025	COMMERCIAL PAPER ASSET BACKED CALLABLE	4.90	3/4/2025	12/3/2024	125,000,000	4.97	\$125,000,000	\$125,057,244	\$57,244
Chariot Funding LLC, Mar 14, 2025	COMMERCIAL PAPER ASSET BACKED CALLABLE	4.90	3/14/2025	12/3/2024	35,000,000	4.97	\$35,000,000	\$35,007,865	\$7,865
Chariot Funding LLC, Mar 20, 2025	COMMERCIAL PAPER ASSET BACKED CALLABLE	4.86	3/20/2025	12/3/2024	50,000,000	4.93	\$50,000,000	\$50,005,840	\$5,840
Chariot Funding LLC, Mar 24, 2025	COMMERCIAL PAPER ASSET BACKED CALLABLE	4.90	3/24/2025	12/3/2024	130,000,000	4.97	\$130,000,000	\$130,049,664	\$49,664
Chesham Finance LLC Series III CPABS4-2	COMMERCIAL PAPER - ABS- 4(2)		12/2/2024		150,000,000	4.68	\$149,966,458	\$149,942,697	-\$23,761
Citibank N.A., New York, Jan 10, 2025	VARIABLE RATE CERTIFICATE	4.96	1/10/2025	12/3/2024	220,000,000	5.03	\$220,000,000	\$220,071,278	\$71,278
Citigroup Global Markets, Inc. CP4-2	COMMERCIAL PAPER - 4-2		8/18/2025		75,000,000	4.68	\$72,578,750	\$72,566,566	-\$12,184
City Furniture, Inc., Aug 01, 2044	VARIABLE RATE DEMAND NOTE	4.70	8/1/2044	12/5/2024	76,200,000	4.70	\$76,200,000	\$76,200,000	\$0
Collateralized Commercial Paper FLEX Co., LLC, Mar 05, 2025	COMMERCIAL PAPER ASSET BACKED CALLABLE	4.86	3/5/2025	12/3/2024	115,000,000	4.93	\$115,000,000	\$115,039,965	\$39,965
Collateralized Commercial Paper FLEX Co., LLC, Mar 10, 2025	COMMERCIAL PAPER ASSET BACKED CALLABLE	4.86	3/10/2025	12/3/2024	150,000,000	4.93	\$150,000,000	\$150,019,677	\$19,677



INVENTORY OF HOLDINGS FOR NOVEMBER 29,2024

Security Name	Security Classification	Cpn	Maturity	Rate Reset	Par	Current Yield	Amort Cost (2)	Mkt Value (1)	Unrealiced Gain/Loss
	COMMERCIAL PAPER ASSET BACKED CALLABLE	4.86	3/10/2025	12/3/2024	75,000,000	4.93	\$75,000,000	\$75,026,032	\$26,032
	COMMERCIAL PAPER ASSET BACKED CALLABLE	4.86	3/24/2025	12/3/2024	70,000,000	4.93	\$70,000,000	\$70,008,326	\$8,326
	COMMERCIAL PAPER ASSET BACKED CALLABLE	4.86	4/1/2025	12/3/2024	100,000,000	4.93	\$100,000,000	\$100,013,169	\$13,169
	COMMERCIAL PAPER ASSET BACKED CALLABLE	4.86	3/20/2025	12/3/2024	45,000,000	4.93	\$45,000,000	\$45,005,148	\$5,148
	COMMERCIAL PAPER ASSET BACKED CALLABLE	4.86	3/25/2025	12/3/2024	50,000,000	4.93	\$50,000,000	\$50,004,469	\$4,469
Cooperatieve Rabobank UA TD	TIME DEPOSIT	4.58	12/2/2024		700,000,000	4.66	\$700,000,000	\$700,000,000	\$0
Cooperatieve Rabobank UA TD	TIME DEPOSIT	4.58	12/3/2024		550,000,000	4.66	\$550,000,000	\$550,000,000	\$0
5 1	CERTIFICATE OF DEPOSIT - YANKEE	4.59	12/3/2024		500,000,000	4.67	\$500,000,000	\$500,000,935	\$935
DNB Bank ASA CP4-2	COMMERCIAL PAPER - 4-2		12/9/2024		150,000,000	5.15	\$149,833,332	\$149,811,125	-\$22,208
DNB Bank ASA CP4-2	COMMERCIAL PAPER - 4-2		4/10/2025		25,000,000	4.75	\$24,587,882	\$24,587,078	-\$804
DNB Bank ASA TD	TIME DEPOSIT	4.58	12/2/2024		1,000,000,000	4.66	\$1,000,000,000	\$1,000,000,000	\$0
	VARIABLE RATE DEMAND NOTE	4.75	9/1/2041	12/5/2024	4,515,000	4.75	\$4,515,000	\$4,515,000	\$0
Dreyfus Government Cash Management Fund	OVERNIGHT MUTUAL FUND	4.53	12/2/2024		4,246,893	4.61	\$4,246,893	\$4,246,893	\$0
	VARIABLE RATE DEMAND NOTE	4.62	12/1/2054	12/5/2024	30,000,000	4.68	\$30,000,000	\$30,000,000	\$0
Enterprise Fleet Financing, LLC 2024-3, A1, 5.493%, 07/21/2025	ASSET BACKED NOTE	5.49	7/21/2025		7,759,192	5.49	\$7,759,192	\$7,776,658	\$17,466
Fairway Finance Co. LLC CPABS4-2	COMMERCIAL PAPER - ABS- 4(2)		3/28/2025		36,600,000	4.54	\$36,080,188	\$36,044,565	-\$35,623
Fairway Finance Co. LLC CPABS4-2	COMMERCIAL PAPER - ABS- 4(2)		5/1/2025		30,000,000	4.72	\$29,429,975	\$29,417,708	-\$12,267
Falcon Asset Funding LLC CPABS4-2	COMMERCIAL PAPER - ABS- 4(2)		1/28/2025		50,000,000	4.83	\$49,621,389	\$49,615,000	-\$6,389
Falcon Asset Funding LLC CPABS4-2	COMMERCIAL PAPER - ABS- 4(2)		1/30/2025		100,000,000	4.89	\$99,210,000	\$99,204,448	-\$5,552
Falcon Asset Funding LLC CPABS4-2	COMMERCIAL PAPER - ABS- 4(2)		2/4/2025		68,000,000	4.84	\$67,422,945	\$67,415,609	-\$7,336
Falcon Asset Funding LLC CPABS4-2	COMMERCIAL PAPER - ABS- 4(2)		3/6/2025		25,000,000	4.79	\$24,693,229	\$24,689,937	-\$3,292
Falcon Asset Funding LLC CPABS4-2	COMMERCIAL PAPER - ABS- 4(2)		3/7/2025		203,000,000	4.79	\$200,482,800	\$200,456,883	-\$25,917
Gotham Funding Corp. CPABS4-2	COMMERCIAL PAPER - ABS- 4(2)		1/27/2025		120,000,000	4.84	\$119,107,000	\$119,091,335	-\$15,665
Great Bear Funding LLC CPABS4-2	COMMERCIAL PAPER - ABS- 4(2)		12/2/2024		75,000,000	4.69	\$74,990,396	\$74,971,366	-\$19,030
	REPO TRIPARTY TERM FIXED >= 7 DAYS	4.59	12/2/2024		100,000,000	4.65	\$100,000,000	\$100,000,000	\$0
	VARIABLE RATE DEMAND NOTE	4.74	3/1/2062	12/5/2024	50,000,000	4.74	\$50,000,000	\$50,000,000	\$0
	COMMERCIAL PAPER ASSET BACKED CALLABLE	4.90	7/8/2025	12/3/2024	75,000,000	4.97	\$75,000,000	\$75,008,855	\$8,855
	COMMERCIAL PAPER ASSET BACKED CALLABLE	4.88	6/4/2025	12/3/2024	55,000,000	4.95	\$55,000,000	\$55,002,697	\$2,697
	COMMERCIAL PAPER ASSET BACKED CALLABLE	4.86	3/10/2025	12/3/2024	38,000,000	4.93	\$38,000,000	\$38,014,361	\$14,361
	COMMERCIAL PAPER ASSET BACKED CALLABLE	4.90	3/11/2025	12/3/2024	60,000,000	4.97	\$60,000,000	\$60,029,489	\$29,489
Jupiter Securitization Company LLC CPABS4-2	COMMERCIAL PAPER - ABS- 4(2)		12/2/2024		100,000,000	4.87	\$99,986,750	\$99,961,798	-\$24,952
Jupiter Securitization Company LLC CPABS4-2	COMMERCIAL PAPER - ABS- 4(2)		12/9/2024		10,000,000	4.80	\$9,989,556	\$9,987,235	-\$2,320
Jupiter Securitization Company LLC CPABS4-2	COMMERCIAL PAPER - ABS- 4(2)		2/4/2025		140,000,000	4.84	\$138,811,945	\$138,796,841	-\$15,103
	COMMERCIAL PAPER - ABS- 4(2)		3/7/2025		74,000,000	4.79	\$73,082,400	\$73,072,952	-\$9,448
LMA-Americas LLC CPABS4-2	COMMERCIAL PAPER - ABS- 4(2)		1/17/2025		25,900,000	4.87	\$25,738,493	\$25,736,486	-\$2,007
	COMMERCIAL PAPER - ABS- 4(2)		1/30/2025		50,000,000	4.84	\$49,608,333	\$49,602,224	-\$6,109

See notes at end of table.



INVENTORY OF HOLDINGS FOR NOVEMBER 29,2024

Security Name	Security Classification	Cpn	Maturity	Rate Reset	Par	Current Yield	Amort Cost (2)	Mkt Value (1)	Unrealiced Gain/Loss
La Fayette Asset Securitization LLC CPABS4-2	COMMERCIAL PAPER - ABS- 4(2)		12/12/2024		140,000,000	5.17	\$139,785,255	\$139,767,419	-\$17,836
Longship Funding LLC CPABS4-2	COMMERCIAL PAPER - ABS- 4(2)		1/31/2025		I 30,000,000	4.78	\$128,973,506	\$128,962,145	-\$11,361
Longship Funding LLC CPABS4-2	COMMERCIAL PAPER - ABS- 4(2)		2/10/2025		100,000,000	4.81	\$99,074,895	\$99,073,576	-\$1,319
Longship Funding LLC CPABS4-2	COMMERCIAL PAPER - ABS- 4(2)		2/14/2025		200,000,000	4.79	\$198,062,500	\$198,044,486	-\$18,014
MUFG Bank Ltd. CDYAN	CERTIFICATE OF DEPOSIT - YANKEE	4.75	1/29/2025		100,000,000	4.83	\$100,000,000	\$100,015,805	\$15,805
MUFG Bank Ltd. CDYAN	CERTIFICATE OF DEPOSIT - YANKEE	4.61	12/2/2024		150,000,000	4.69	\$150,000,000	\$150,000,164	\$164
MUFG Bank Ltd. CP	COMMERCIAL PAPER		12/9/2024		I 50,000,000	5.30	\$149,828,832	\$149,809,328	-\$19,505
Manhattan Asset Funding Company LLC CPABS4-2	COMMERCIAL PAPER - ABS- 4(2)		12/12/2024		65,948,000	5.16	\$65,847,044	\$65,838,441	-\$8,603
Mizuho Bank Ltd., Canada Branch TD	TIME DEPOSIT	4.59	12/2/2024		1,200,000,000	4.67	\$1,200,000,000	\$1,200,000,000	\$0
NRW.Bank CP4-2	COMMERCIAL PAPER - 4-2		4/25/2025		200,000,000	4.43	\$196,572,361	\$196,370,734	-\$201,627
National Australia Bank Ltd., Melbourne CP4-2	COMMERCIAL PAPER - 4-2		2/10/2025		50,000,000	5.16	\$49,512,344	\$49,535,504	\$23,160
National Australia Bank Ltd., Melbourne, Dec 09, 2024	VARIABLE RATE COMMERCIAL PAPER - 4-2	5.03	12/9/2024	12/3/2024	100,000,000	5.10	\$100,000,000	\$100,009,928	\$9,928
National Bank of Canada, Montreal CP4-2	COMMERCIAL PAPER - 4-2		1/22/2025		30,000,000	5.10	\$29,790,700	\$29,795,250	\$4,550
National Bank of Canada, Montreal CP4-2	COMMERCIAL PAPER - 4-2		1/27/2025		120,000,000	5.10	\$119,082,297	\$119,106,805	\$24,508
National Bank of Canada, Montreal CP4-2	COMMERCIAL PAPER - 4-2		1/31/2025		115,000,000	5.08	\$114,062,722	\$114,085,319	\$22,597
National Bank of Canada, Montreal CP4-2	COMMERCIAL PAPER - 4-2		2/5/2025		65,000,000	5.19	\$64,414,889	\$64,440,952	\$26,063
National Bank of Canada, Montreal CP4-2	COMMERCIAL PAPER - 4-2		3/18/2025		150,000,000	5.41	\$147,721,790	\$147,922,400	\$200,610
National Bank of Canada, Montreal CP4-2	COMMERCIAL PAPER - 4-2		5/28/2025		90,000,000	5.56	\$87,663,750	\$87,970,500	\$306,750
National Bank of Canada, Montreal CP4-2	COMMERCIAL PAPER - 4-2		10/31/2025		50,000,000	4.57	\$47,982,083	\$47,943,160	-\$38,923
National Bank of Canada, Montreal CP4-2	COMMERCIAL PAPER - 4-2		2/3/2025		90,000,000	5.19	\$89,214,400	\$89,250,240	\$35,840
National Bank of Canada, Montreal, Jan 16, 2025	VARIABLE RATE COMMERCIAL PAPER - 4-2	4.95	1/16/2025	12/3/2024	200,000,000	5.02	\$200,000,000	\$200,070,090	\$70,090
National Bank of Canada, Montreal, Jan 17, 2025	VARIABLE RATE COMMERCIAL PAPER - 4-2	4.95	1/17/2025	12/3/2024	100,000,000	5.02	\$100,000,000	\$100,036,266	\$36,266
National Bank of Canada, Montreal, Mar 13, 2025	VARIABLE RATE COMMERCIAL PAPER - 4-2	4.88	3/13/2025	12/3/2024	160,000,000	4.95	\$160,000,000	\$160,077,626	\$77,626
Nordea Bank Abp TD	TIME DEPOSIT	4.58	12/2/2024		500,000,000	4.66	\$500,000,000	\$500,000,000	\$0
Old Line Funding, LLC CPABS4-2	COMMERCIAL PAPER - ABS- 4(2)		9/25/2025		25,000,000	4.21	\$24,168,084	\$24,079,167	-\$88,917
Old Line Funding, LLC CPABS4-2	COMMERCIAL PAPER - ABS- 4(2)		10/20/2025		75,000,000	4.54	\$72,092,214	\$72,010,113	-\$82,101
Old Line Funding, LLC CPABS4-2	COMMERCIAL PAPER - ABS- 4(2)		10/28/2025		50,000,000	4.53	\$48,018,597	\$47,958,261	-\$60,337
Old Line Funding, LLC, Apr 21, 2025	COMMERCIAL PAPER ASSET BACKED CALLABLE	4.87	4/21/2025	12/3/2024	50,000,000	4.94	\$50,000,000	\$50,009,527	\$9,527
Old Line Funding, LLC, Apr 28, 2025	COMMERCIAL PAPER ASSET BACKED CALLABLE	4.87	4/28/2025	12/3/2024	100,000,000	4.94	\$100,000,000	\$100,028,939	\$28,939
Old Line Funding, LLC, Mar 05, 2025	COMMERCIAL PAPER ASSET BACKED CALLABLE	4.83	3/5/2025	12/3/2024	90,000,000	4.90	\$90,000,000	\$90,017,164	\$17,164
Old Line Funding, LLC, May 01, 2025	COMMERCIAL PAPER ASSET BACKED CALLABLE	4.82	5/1/2025	12/3/2024	75,000,000	4.89	\$75,000,000	\$75,009,164	\$9,164
Overbaugh Family (2016) Survivorship Trust, Apr 01, 2042	VARIABLE RATE DEMAND NOTE	4.75	4/1/2042	12/5/2024	7,015,000	4.75	\$7,015,000	\$7,015,000	\$0
Paradelle Funding LLC CPABS4-2	COMMERCIAL PAPER - ABS- 4(2)		2/21/2025		60,000,000	5.13	\$59,327,600	\$59,353,760	\$26,160
Paradelle Funding LLC CPABS4-2	COMMERCIAL PAPER - ABS- 4(2)		10/30/2025		20,000,000	4.56	\$19,197,100	\$19,180,313	-\$16,787
Pennsylvania State Higher Education Assistance Agency, (Taxable Series A), 06/01/2054	MUNICIPAL VARIABLE RATE DEMAND NOTE	4.60	6/1/2054	12/2/2024	36,995,000	4.60	\$36,995,000	\$36,995,000	\$0
Ridgefield Funding Company, LLC Series A CPABS4-2	COMMERCIAL PAPER - ABS- 4(2)		12/16/2024		15,000,000	5.18	\$14,968,562	\$14,967,365	-\$1,198
Royal Bank of Canada CP4-2	COMMERCIAL PAPER - 4-2		10/9/2025		150,000,000	4.54	\$144,384,000	\$144,313,025	-\$70,976
Royal Bank of Canada CP4-2	COMMERCIAL PAPER - 4-2		11/6/2025		100,000,000	4.57	\$95,843,333	\$95,601,666	-\$241,667
Royal Bank of Canada, Jul 09, 2025	VARIABLE RATE COMMERCIAL PAPER - 4-2	4.93	7/9/2025	12/3/2024	200,000,000	5.00	\$200,000,000	\$200,135,850	\$135,850



INVENTORY OF HOLDINGS FOR NOVEMBER 29,2024

Security Name	Security Classification	Cpn	Maturity	Rate Reset	Par	Current Yield	Amort Cost (2)	Mkt Value (1)	Unrealiced Gain/Loss
Scheel Investments, LLC, Sep 01, 2041	VARIABLE RATE DEMAND NOTE	4.75	9/1/2041	12/5/2024	6,720,000	4.75	\$6,720,000	\$6,720,000	\$0
Sheffield Receivables Company LLC CPABS4-2	COMMERCIAL PAPER - ABS- 4(2)		12/9/2024		260,000,000	4.88	\$259,725,555	\$259,667,850	-\$57,705
Sheffield Receivables Company LLC CPABS4-2	COMMERCIAL PAPER - ABS- 4(2)		12/12/2024		280,000,000	5.15	\$279,572,221	\$279,534,080	-\$38,141
Sheffield Receivables Company LLC CPABS4-2	COMMERCIAL PAPER - ABS- 4(2)		12/17/2024		50,000,000	4.88	\$49,894,222	\$49,884,525	-\$9,697
Sheffield Receivables Company LLC CPABS4-2	COMMERCIAL PAPER - ABS- 4(2)		2/4/2025		60,000,000	4.80	\$59,492,685	\$59,482,388	-\$10,297
Sheffield Receivables Company LLC CPABS4-2	COMMERCIAL PAPER - ABS- 4(2)		2/10/2025		100,000,000	4.81	\$99,075,516	\$99,060,869	-\$14,647
Sheffield Receivables Company LLC CPABS4-2	COMMERCIAL PAPER - ABS- 4(2)		2/21/2025		50,000,000	4.83	\$49,468,139	\$49,460,534	-\$7,605
Sheffield Receivables Company LLC, Dec 13, 2024	VARIABLE RATE COMMERCIAL PAPER-ABS-4(2)	4.78	12/13/2024	12/3/2024	105,000,000	4.85	\$105,000,000	\$105,004,110	\$4,110
Starbird Funding Corp. CPABS4-2	COMMERCIAL PAPER - ABS- 4(2)		12/9/2024		30,000,000	5.18	\$29,966,467	\$29,961,706	-\$4,761
Sumitomo Mitsui Trust Bank Ltd. CDYAN	CERTIFICATE OF DEPOSIT - YANKEE	4.73	2/3/2025		130,000,000	4.81	\$130,000,000	\$130,011,519	\$11,519
Sumitomo Mitsui Trust Bank Ltd. ECD(USD)	EURO CERTIFICATE OF DEPOSIT	0.00	1/31/2025		100,000,000	4.88	\$99,143,836	\$99,156,281	\$12,445
Sumitomo Mitsui Trust Bank Ltd. ECD(USD)	EURO CERTIFICATE OF DEPOSIT	4.71	2/25/2025		150,000,000	4.79	\$150,000,000	\$150,000,000	\$0
Sumitomo Mitsui Trust Bank Ltd. ECD(USD)	EURO CERTIFICATE OF DEPOSIT	4.78	1/6/2025		150,000,000	4.86	\$150,000,000	\$150,007,860	\$7,860
Sumitomo Mitsui Trust Bank Ltd. ECD(USD)	EURO CERTIFICATE OF DEPOSIT	5.10	12/13/2024		100,000,000	5.19	\$100,000,000	\$100,000,000	\$0
Svenska Handelsbanken, Stockholm CP4-2	COMMERCIAL PAPER - 4-2		4/2/2025		50,000,000	4.54	\$49,259,528	\$49,224,438	-\$35,090
Taxable Tender Option Bond Trust 2021-MIZ9064TX, (Series 2021-MIZ- 9064TX), 11/01/2056	MUNICIPAL VARIABLE RATE DEMAND NOTE	5.00	11/1/2056	12/5/2024	I 3,000,000	5.00	\$13,000,000	\$13,000,000	\$0
Taxable Tender Option Bond Trust 2022-MIZ9084TX, (Series 2022-MIZ- 9084TX), 02/01/2027	MUNICIPAL VARIABLE RATE DEMAND NOTE	5.00	2/1/2027	12/5/2024	10,300,000	5.00	\$10,300,000	\$10,300,000	\$0
Taxable Tender Option Bond Trust 2022-MIZ9094TX, (Series 2022-MIZ- 9094TX), 12/01/2059	MUNICIPAL VARIABLE RATE DEMAND NOTE	5.00	12/1/2059	12/5/2024	3,200,000	5.00	\$3,200,000	\$3,200,000	\$0
Texas State, Veterans Bonds (Taxable Series 2023A), 12/01/2054	MUNICIPAL VARIABLE RATE DEMAND NOTE	4.68	12/1/2054	12/4/2024	17,920,000	4.68	\$17,920,000	\$17,920,000	\$0
The Greathouse 2021 Children's Trust, Dec 01, 2046	VARIABLE RATE DEMAND NOTE	4.75	12/1/2046	12/5/2024	13,625,000	4.75	\$13,625,000	\$13,625,000	\$0
Thunder Bay Funding, LLC, Apr 14, 2025	COMMERCIAL PAPER ASSET BACKED CALLABLE	4.83	4/14/2025	12/3/2024	100,000,000	4.90	\$100,000,000	\$100,014,291	\$14,291
Thunder Bay Funding, LLC, Apr 17, 2025	COMMERCIAL PAPER ASSET BACKED CALLABLE	4.82	4/17/2025	12/3/2024	50,000,000	4.89	\$50,000,000	\$50,005,418	\$5,418
Toronto Dominion Bank CDYAN	CERTIFICATE OF DEPOSIT - YANKEE	5.15	2/12/2025		100,000,000	5.17	\$100,000,000	\$100,069,814	\$69,814
Toronto Dominion Bank CDYAN	CERTIFICATE OF DEPOSIT - YANKEE	4.55	10/22/2025		10,000,000	4.57	\$10,000,000	\$9,997,016	-\$2,984
Toronto Dominion Bank CDYAN	CERTIFICATE OF DEPOSIT - YANKEE	5.40	3/28/2025		95,000,000	5.42	\$95,000,000	\$95,194,955	\$194,955
Toronto Dominion Bank CDYAN	CERTIFICATE OF DEPOSIT - YANKEE	5.53	5/28/2025		15,000,000	5.55	\$15,000,000	\$15,060,112	\$60,112
Toronto Dominion Bank CP4-2	COMMERCIAL PAPER - 4-2		2/21/2025		150,000,000	5.32	\$148,281,416	\$148,407,780	\$126,364
Toronto Dominion Bank CP4-2	COMMERCIAL PAPER - 4-2		2/24/2025		25,000,000	5.08	\$24,710,742	\$24,725,491	\$14,749
Toronto Dominion Bank CP4-2	COMMERCIAL PAPER - 4-2		3/20/2025		50,000,000	4.64	\$49,324,805	\$49,302,273	-\$22,533
Toronto Dominion Bank CP4-2	COMMERCIAL PAPER - 4-2		4/2/2025		100,000,000	5.44	\$98,258,112	\$98,444,466	\$186,354
Toronto Dominion Bank CP4-2	COMMERCIAL PAPER - 4-2		5/28/2025		40,000,000	5.55	\$38,960,677	\$39,106,400	\$145,723
Toronto Dominion Bank CP4-2	COMMERCIAL PAPER - 4-2		7/1/2025		125,000,000	5.44	\$121,205,270	\$121,701,924	\$496,653

See notes at end of table.



INVENTORY OF HOLDINGS FOR NOVEMBER 29,2024

Security Name	Security Classification	Cpn	Maturity	Rate Reset	Par	Current Yield	Amort Cost (2)	Mkt Value (1)	Unrealiced Gain/Loss
Toronto Dominion Bank CP4-2	COMMERCIAL PAPER - 4-2		7/3/2025		200,000,000	5.44	\$193,889,112	\$194,675,840	\$786,728
Toronto Dominion Bank, Jan 16, 2025	VARIABLE RATE CERTIFICATE OF DEPOSIT	4.93	1/16/2025	12/3/2024	235,000,000	5.00	\$235,000,000	\$235,080,144	\$80,144
Toyota Credit Canada Inc. CP	COMMERCIAL PAPER		7/23/2025		50,000,000	4.71	\$48,537,500	\$48,524,498	-\$13,003
Toyota Credit De Puerto Rico Corp. CP	COMMERCIAL PAPER		1/13/2025		50,000,000	5.50	\$49,679,734	\$49,712,188	\$32,454
Toyota Credit De Puerto Rico Corp. CP	COMMERCIAL PAPER		2/14/2025		75,000,000	5.61	\$74,167,188	\$74,247,914	\$80,725
Toyota Finance Australia Ltd. CP	COMMERCIAL PAPER		2/5/2025		50,000,000	5.26	\$49,537,083	\$49,563,919	\$26,835
Toyota Motor Credit Corp. CP	COMMERCIAL PAPER		4/24/2025		100,000,000	4.73	\$98,177,657	\$98,156,263	-\$21,394
Toyota Motor Credit Corp., Apr 14, 2025	VARIABLE MEDIUM TERM NOTE	4.93	4/14/2025	12/3/2024	110,000,000	5.00	\$110,000,000	\$110,040,340	\$40,340
Toyota Motor Credit Corp., Dec 09, 2024	VARIABLE MEDIUM TERM NOTE	5.08	12/9/2024	12/3/2024	95,000,000	5.15	\$95,000,000	\$95,004,501	\$4,501
Toyota Motor Credit Corp., Sep 17, 2025	VARIABLE MEDIUM TERM NOTE	4.93	9/17/2025	12/3/2024	150,000,000	5.00	\$150,000,000	\$149,986,932	-\$13,068
Truist Bank CD	CERTIFICATE OF DEPOSIT	4.59	12/2/2024		200,000,000	4.67	\$200,000,000	\$199,999,778	-\$222
UnitedHealth Group, Inc. CP4-2	COMMERCIAL PAPER - 4-2		12/2/2024		152,000,000	5.66	\$151,954,604	\$151,942,313	-\$12,291
Wells Fargo Bank, N.A. CD	CERTIFICATE OF DEPOSIT	5.15	2/13/2025		200,000,000	5.17	\$200,000,000	\$200,149,898	\$149,898
Wells Fargo Bank, N.A. CD	CERTIFICATE OF DEPOSIT	5.21	2/14/2025		10,000,000	5.23	\$10,000,000	\$10,008,844	\$8,844
Westlake Automobile Receivables Trust 2024-2, A1, 5.67%, 06/16/2025	ASSET BACKED NOTE	5.67	6/16/2025		20,344,704	5.67	\$20,344,704	\$20,359,027	\$14,323
Westlake Automobile Receivables Trust 2024-3, A1, 4.919%, 10/15/2025	ASSET BACKED NOTE	4.92	10/15/2025		23,634,680	0.00	\$23,634,680	\$23,638,891	\$4,212
Westpac Banking Corp. Ltd., Sydney CP4-2	COMMERCIAL PAPER - 4-2		2/7/2025		100,000,000	5.17	\$99,074,447	\$99,112,880	\$38,433
Westpac Banking Corp. Ltd., Sydney CP4-2	COMMERCIAL PAPER - 4-2		9/26/2025		75,000,000	4.19	\$72,508,334	\$72,277,037	-\$231,296
Westpac Banking Corp. Ltd., Sydney CP4-2	COMMERCIAL PAPER - 4-2		9/29/2025		100,000,000	4.25	\$96,602,500	\$96,332,521	-\$269,979
Wylie Bice Llfe Insurance Trust, Aug 01, 2046	VARIABLE RATE DEMAND NOTE	4.75	8/1/2046	12/5/2024	7,625,000	4.75	\$7,625,000	\$7,625,000	\$0
Total Value of Assets					25,500,272,057		\$25,394,669,991	\$25,399,470,848	\$4,800,857

Notes: The data included in this report is unaudited. Amounts above are the value of investments. Income accruals, payables and uninvested cash are not included. Amortizations/accretions are reported with a one-day lag in the above valuations.

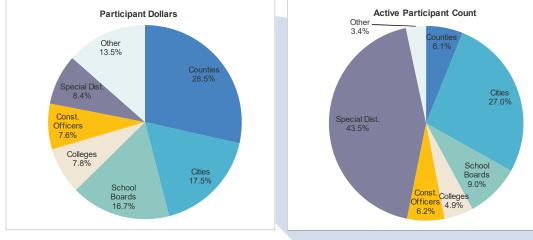
¹ Market values of the portfolio securities are provided by the custodian, BNY Mellon. The portfolio manager, Federated Hermes, is the source for other data shown above.

² Amortized cost is calculated using a straight line method.



PARTICIPANT CONCENTRATION DATA - AS OF NOVEMBER 30 2024

Participant Balance	Share of Total Fund	Share of Participant Count	Participant Balance	Share of Total Fund	Share of Participant Count
All Participants	100.0%	100.0%	Colleges & Universities	7.8%	4.9%
Тор 10	36.8%	1.2%	Top 10	6.8%	1.2%
\$100 million or more	72.6%	7.3%	\$100 million or more	5.6%	0.5%
\$10 million up to \$100 million	24.5%	20.9%	\$10 million up to \$100 million	2.1%	1.9%
\$1 million up to \$10 million	2.6%	20.5%	\$1 million up to \$10 million	0.1%	0.7%
Under \$1 million	0.3%	51.2%	Under \$1 million	0.01%	1.7%
Counties	28.5%	6.1%	Constitutional Officers	7.6%	6.2%
Top 10	23.7%	1.2%	Тор 10	5.1%	1.2%
\$100 million or more	26.2%	1.9%	\$100 million or more	6.3%	0.5%
\$10 million up to \$100 million	2.1%	1.5%	\$10 million up to \$100 million	1.1%	1.0%
\$1 million up to \$10 million	0.2%	1.2%	\$1 million up to \$10 million	0.2%	1.7%
Under \$1 million	0.0%	1.5%	Under \$1 million	0.0%	3.0%
Municipalities	17.5%	27.0%	Special Districts	8.4%	43.5%
Тор 10	5.8%	1.2%	Тор 10	5.0%	1.2%
\$100 million or more	5.4%	1.1%	\$100 million or more	3.8%	0.7%
\$10 million up to \$100 million	11.1%	9.5%	\$10 million up to \$100 million	3.6%	3.5%
\$1 million up to \$10 million	0.9%	6.2%	\$1 million up to \$10 million	0.8%	7.8%
Under \$1 million	0.1%	10.2%	Under \$1 million	0.2%	31.4%
School Boards	16.7%	9.0%	Other	13.5%	3.4%
Тор 10	11.3%	1.2%	Тор 10	10.8%	1.2%
\$100 million or more	12.6%	1.6%	\$100 million or more	12.7%	1.0%
\$10 million up to \$100 million	3.9%	3.1%	\$10 million up to \$100 million	0.6%	0.5%
\$1 million up to \$10 million	0.2%	1.7%	\$1 million up to \$10 million	0.1%	1.0%
Under \$1 million	0.0%	2.5%	Under \$1 million	0.0%	0.9%



Total Fund Value: \$25,473,727,790

Total Active Participant Count: 803

Note: Active accounts include only those participant accounts valued above zero.



COMPLIANCE WITH INVESTMENT POLICY FOR NOVEMBER 30 2024

As investment manager, Federated monitors compliance daily on Florida PRIME to ensure that investment practices comply with the requirements of the Investment Policy Statement (IPS). Federated provides a monthly compliance report to the SBA and is required to notify the Investment Oversight Group (IOG) of compliance exceptions within 24 hours of identification. The IOG will meet as necessary based on the occurrence and resolution of compliance exceptions or upon the occurrence of a material event. Minutes from the IOG meetings are posted to the Florida PRIME website.

In addition to the compliance testing performed by Federated, SBA Risk Management and Compliance conducts daily independent testing on Florida PRIME using a risk-based approach. Under this approach, each IPS parameter is ranked as "High" or "Low" with respect to the level of risk associated with a potential guideline breach. Negative test results are subject to independent verification and review for possible escalation. These rankings, along with the frequency for testing, are reviewed and approved by the IOG on an annual basis or more often if market conditions dictate. Additionally, any parameter reported in "Fail" status on the Federated compliance report, regardless of risk ranking, is also independently verified and escalated accordingly. The results of independent testing are currently reported monthly to the IOG.

Test by Source	Pass/Fail
Securities must be USD denominated	Pass
Ratings requirements	
First Tier Securities	Pass
Long-term securities must have long-term ratings in the	Pass
three highest categories	
Commercial Paper must have short-term ratings from at	Pass
least one NRSRO	
Securities in Highest Rating Category (A-1+ or	Pass
equivalent)	
Repurchase Agreement Counterparties must be rated by	Pass
S&P	
S&P Weighted Average Life	Pass
Maturity	_
Individual Security	Pass
Government floating rate notes/variable rate notes	Pass
Dollar Weighted Average Maturity	Pass
Weighted Average Life	Pass
Issuer Diversification	
First tier issuer (limit does not apply to cash, cash	Pass
items, U.S. Government securities and repo	
collateralized by these securities)	
Demand Feature and Guarantor Diversification	
First Tier securities issued by or subject to demand	Pass
features and guarantees of a non-controlled person	
First Tier securities issued by or subject to demand	Pass
features and guarantees of a controlled person	

Test by Source		Pass/Fail
Money Market Mutual Funds		
Invested in any one Money Market Mut	ual Fund	Pass
Repurchase Agreements		
Repurchase Agreement Counterparty R	ating	Pass
Term Repurchase Agreements with any Counterparty Rating A-1+ (2-5 business	5	Pass
Term Repurchase Agreements with any Counterparty Rating A-1 (2-5 business of	U U	Pass
Term Repurchase Agreements with any Counterparty Rating A-1+ (More than 5	5	Pass
Term Repurchase Agreements with any Counterparty Rating A-1 (More than 5 b	U	Pass
Repurchase Agreements with any single Counterparty Rating A-1 <u>Concentration Tests</u>	e dealer -	Pass
Industry Concentration, excluding finan industry	ncial services	Pass
Any Single Government Agency		Pass
Illiquid Securities		Pass
Assets invested in securities accessible day	within 1 business	Pass
Assets invested in securities accessible days	within 5 business	Pass



Description	Maturity	Trade	Settle	event	Par or	Principal	Traded	Settlement	Realized
	Date	Date	Date	type	Shares		Interest	Amount	Gain(Loss)
ALBION CAPITAL LLC CPABS4	02/28/25	11/22/24	11/25/24	BUY	50,000,000	49,386,458	0	49,386,458	(
ALBION CAPITAL LLC CPABS4	02/28/25	11/22/24	11/25/24	BUY	50,000,000	49,386,458	0	49,386,458	(
ALBION CAPITAL LLC CPABS4	02/28/25	11/22/24	11/25/24	BUY	8,165,000	8,064,809	0	8,064,809	(
ANGLESEA FUNDING LLCPABS4	11/12/24	11/05/24	11/05/24	BUY	50,000,000	49,954,111	0	49,954,111	(
ANGLESEA FUNDING LLCPABS4	11/12/24	11/05/24	11/05/24	BUY	50,000,000	49,954,111	0	49,954,111	(
ANGLESEA FUNDING LLCPABS4	11/14/24	11/07/24	11/07/24	BUY	50,000,000	49,954,792	0	49,954,792	(
ANGLESEA FUNDING LLCPABS4	11/14/24	11/07/24	11/07/24	BUY	50,000,000	49,954,792	0	49,954,792	(
ANGLESEA FUNDING LLCPABS4	11/14/24	11/07/24	11/07/24	BUY	15,000,000	14,986,438	0	14,986,438	(
NGLESEA FUNDING LLCPABS4	11/15/24	11/08/24	11/08/24	BUY	50,000,000	49,955,278	0	49,955,278	(
NGLESEA FUNDING LLCPABS4	11/15/24	11/08/24	11/08/24	BUY	10,000,000	9,991,056	0	9,991,056	(
NGLESEA FUNDING LLCPABS4	11/15/24	11/08/24	11/08/24	BUY	50,000,000	49,955,278	0	49,955,278	(
ANGLESEA FUNDING LLCPABS4	11/19/24	11/12/24	11/12/24	BUY	50,000,000	49,955,278	0	49,955,278	(
ANGLESEA FUNDING LLCPABS4	11/19/24	11/12/24	11/12/24	BUY	50,000,000	49,955,278	0	49,955,278	(
ANGLESEA FUNDING LLCPABS4	11/21/24	11/14/24	11/14/24	BUY	50,000,000	49,955,278	0	49,955,278	(
ANGLESEA FUNDING LLCPABS4	11/21/24	11/14/24	11/14/24	BUY	50,000,000	49,955,278	0	49,955,278	(
NGLESEA FUNDING LLCPABS4	11/21/24	11/14/24	11/14/24	BUY	15,000,000	14,986,583	0	14,986,583	(
NGLESEA FUNDING LLCPABS4	11/22/24	11/15/24	11/15/24	BUY	50,000,000	49,955,278	0	49,955,278	(
NGLESEA FUNDING LLCPABS4	11/22/24	11/15/24	11/15/24	BUY	50,000,000	49,955,278	0	49,955,278	(
NGLESEA FUNDING LLCPABS4	11/22/24	11/15/24	11/15/24	BUY	10,000,000	9,991,056	0	9,991,056	(
NGLESEA FUNDING LLCPABS4	12/02/24	11/22/24	11/22/24	BUY	50,000,000	49,935,972	0	49,935,972	(
NGLESEA FUNDING LLCPABS4	12/02/24	11/22/24	11/22/24	BUY	35,000,000	34,955,181	0	34,955,181	(
NGLESEA FUNDING LLCPABS4	12/02/24	11/22/24	11/22/24	BUY	50,000,000	49,935,972	0	49,935,972	(
NGLESEA FUNDING LLCPABS4	12/04/24	11/04/24	11/04/24	BUY	50,000,000	49,804,583	0	49,804,583	(
NGLESEA FUNDING LLCPABS4	12/04/24	11/04/24	11/04/24	BUY	50,000,000	49,804,583	0	49,804,583	
NGLESEA FUNDING LLCPABS4	12/16/24	11/18/24	11/18/24	BUY	50,000,000	49,820,333	0	49,820,333	•
NGLESEA FUNDING LLCPABS4	12/16/24	11/18/24	11/18/24	BUY	50,000,000	49,820,333	0	49,820,333	•
NGLESEA FUNDING LLCPABS4	12/19/24	11/08/24	11/08/24	BUY	50,000,000	49,736,917	0	49,736,917	(
ANGLESEA FUNDING LLCPABS4	12/19/24	11/08/24	11/08/24	BUY	35,000,000	34,815,842	0	34,815,842	(
NGLESEA FUNDING LLCPABS4	01/09/25	11/01/24	11/01/24	BUY	30,000,000	29,729,750	0	29,729,750	(
NGLESEA FUNDING LLCPABS4	02/19/25	11/19/24	11/19/24	BUY	50,000,000	49,408,389	0	49,408,389	(
ANGLESEA FUNDING LLCPABS4	02/19/25	11/19/24	11/19/24	BUY	15,000,000	14,822,517	0	14,822,517	(
NGLESEA FUNDING LLCPABS4	02/21/25	11/21/24	11/21/24	BUY	35,000,000	34,584,978	0	34,584,978	(
NGLESEA FUNDING LLCPABS4	02/21/25	11/21/24	11/21/24	BUY	50,000,000	49,407,111	0	49,407,111	(
BPCE SA CP4-2CP4-2	03/03/25	11/18/24	11/18/24	BUY	50,000,000	49,329,167	0	49,329,167	(
PCE SA CP4-2CP4-2	03/03/25	11/18/24	11/18/24	BUY	50,000,000	49,329,167	0	49,329,167	(
ANK OF NEW YORK MECP	12/05/24	11/25/24	11/25/24	BUY	50,000,000	49,935,972	0	49,935,972	(
ANK OF NEW YORK MECP	12/05/24	11/25/24	11/25/24	BUY	50,000,000	49,935,972	0	49,935,972	
ANK OF NEW YORK MECP	12/05/24	11/25/24	11/25/24	BUY	50,000,000	49,935,972	0	49,935,972	(
ANK OF NEW YORK MECP	12/05/24	I I/25/24	11/25/24	BUY	50,000,000	49,935,972	0	49,935,972	(
ARTON CAPITAL S,A,CPABS4	11/12/24	11/08/24	11/08/24	BUY	50,000,000	49,974,500	0	49,974,500	•
ARTON CAPITAL S,A,CPABS4	11/12/24	11/08/24	11/08/24	BUY	50,000,000	49,974,500	0	49,974,500	
ARTON CAPITAL S,A,CPABS4	11/12/24	11/08/24	11/08/24	BUY	50,000,000	49,974,500	0	49,974,500	
ARTON CAPITAL S,A,CPABS4	11/12/24	11/08/24	11/08/24	BUY	50,000,000	49,974,500	0	49,974,500	(
ARTON CAPITAL S,A,CPABS4	11/12/24	11/08/24	11/08/24	BUY	45,000,000	44,977,050	0	44,977,050	(
BARTON CAPITAL S,A,CPABS4	11/14/24	11/13/24	11/13/24	BUY	50,000,000	49,993,625	0	49,993,625	(



Description	Maturity	Trade	Settle	event	Par or	Principal	Traded	Settlement	Realized
	Date	Date	Date	type	Shares		Interest	Amount	Gain(Loss
ARTON CAPITAL S,A,CPABS4	11/14/24	11/13/24	11/13/24	BUY	50,000,000	49,993,625	0	49,993,625	
BARTON CAPITAL S,A,CPABS4	11/14/24	11/13/24	11/13/24	BUY	50,000,000	49,993,625	0	49,993,625	
BARTON CAPITAL S,A,CPABS4	11/14/24	11/13/24	11/13/24	BUY	50,000,000	49,993,625	0	49,993,625	
BARTON CAPITAL S,A,CPABS4	11/14/24	11/13/24	11/13/24	BUY	50,000,000	49,993,625	0	49,993,625	
BARTON CAPITAL S,A,CPABS4	11/14/24	11/13/24	11/13/24	BUY	45,000,000	44,994,263	0	44,994,263	
BARTON CAPITAL S,A,CPABS4	11/19/24	11/18/24	11/18/24	BUY	50,000,000	49,993,625	0	49,993,625	
BARTON CAPITAL S,A,CPABS4	11/19/24	11/18/24	11/18/24	BUY	50,000,000	49,993,625	0	49,993,625	
BARTON CAPITAL S,A,CPABS4	11/19/24	11/18/24	11/18/24	BUY	35,000,000	34,995,538	0	34,995,538	
BARTON CAPITAL S,A,CPABS4	11/20/24	11/19/24	11/19/24	BUY	50,000,000	49,993,625	0	49,993,625	
BARTON CAPITAL S,A,CPABS4	11/20/24	11/19/24	11/19/24	BUY	50,000,000	49,993,625	0	49,993,625	
BARTON CAPITAL S,A,CPABS4	11/20/24	11/19/24	11/19/24	BUY	5,000,000	4,999,363	0	4,999,363	
BARTON CAPITAL S,A,CPABS4	11/21/24	11/20/24	11/20/24	BUY	50,000,000	49,993,625	0	49,993,625	
BARTON CAPITAL S,A,CPABS4	11/21/24	11/20/24	11/20/24	BUY	40,000,000	39,994,900	0	39,994,900	
ARTON CAPITAL S,A,CPABS4	11/25/24	11/22/24	11/22/24	BUY	50,000,000	49,980,875	0	49,980,875	
SARTON CAPITAL S,A,CPABS4	11/25/24	11/22/24	11/22/24	BUY	50,000,000	49,980,875	0	49,980,875	
ARTON CAPITAL S,A,CPABS4	11/25/24	11/22/24	11/22/24	BUY	5,000,000	4,998,088	0	4,998,088	
ARTON CAPITAL S,A,CPABS4	11/26/24	11/25/24	11/25/24	BUY	50,000,000	49,993,625	0	49,993,625	
ARTON CAPITAL S,A,CPABS4	11/26/24	11/25/24	11/25/24	BUY	50,000,000	49,993,625	0	49,993,625	
ARTON CAPITAL S,A,CPABS4	11/26/24	11/25/24	11/25/24	BUY	50,000,000	49,993,625	0	49,993,625	
ARTON CAPITAL S,A,CPABS4	11/26/24	11/25/24	11/25/24	BUY	20,000,000	19,997,450	0	19,997,450	
ARTON CAPITAL S,A,CPABS4	12/06/24	11/07/24	11/07/24	BUY	50,000,000	49,812,306	0	49,812,306	
ENNINGTON STARK CACPABS4	11/12/24	11/04/24	11/04/24	BUY	30,000,000	29,968,500	0	29,968,500	
ENNINGTON STARK CACPABS4	11/19/24	11/12/24	11/12/24	BUY	30,000,000	29,973,167	0	29,973,167	
ENNINGTON STARK CACPABS4	11/25/24	11/22/24	11/22/24	BUY	35,983,000	35,969,207	0	35,969,207	
ENNINGTON STARK CACPABS4	11/26/24	11/19/24	11/19/24	BUY	30,000,000	29,973,167	0	29,973,167	
ENNINGTON STARK CACPABS4	12/03/24	11/26/24	11/26/24	BUY	50,000,000	49,955,278	0	49,955,278	
ENNINGTON STARK CACPABS4	12/03/24	11/26/24	11/26/24	BUY	25,000,000	24,977,639	0	24,977,639	
ANADIAN IMPERIAL BCP4-2	11/12/25	11/12/24	11/12/24	BUY	50,000,000	47,758,292	0	47,758,292	
ANADIAN IMPERIAL BCP4-2	11/12/25	11/12/24	11/12/24	BUY	50,000,000	47,758,292	0	47,758,292	
HESHAM FINANCE LLCCPABS4	11/15/24	11/08/24	11/08/24	BUY	50,000,000	49,955,375	0	49,955,375	
HESHAM FINANCE LLCCPABS4	11/15/24	11/08/24	11/08/24	BUY	50,000,000	49,955,375	0	49,955,375	
HESHAM FINANCE LLCCPABS4	11/15/24	11/08/24	11/08/24	BUY	50,000,000	49,955,375	0	49,955,375	
HESHAM FINANCE LLCCPABS4	11/22/24	11/14/24	11/15/24	BUY	50,000,000	49,955,375	0	49,955,375	
HESHAM FINANCE LLCCPABS4	11/22/24	11/14/24	11/15/24	BUY	50,000,000	49,955,375	0	49,955,375	
HESHAM FINANCE LLCCPABS4	11/22/24	11/14/24	11/15/24	BUY	50,000,000	49,955,375	0	49,955,375	
HESHAM FINANCE LLCCPABS4	12/02/24	11/22/24	11/22/24	BUY	50,000,000	49,936,111	0	49,936,111	
HESHAM FINANCE LLCCPABS4	12/02/24	11/22/24	11/22/24	BUY	50,000,000	49,936,111	0	49,936,111	
HESHAM FINANCE LLCCPABS4	12/02/24	11/22/24	11/22/24	BUY	50,000,000	49,936,111	0	49,936,111	
HESHAM FINANCE LLCCPABS4	11/13/24	11/06/24	11/06/24	BUY	50,000,000	49,954,694	0	49,954,694	
HESHAM FINANCE LLCCPABS4	11/13/24	11/06/24	11/06/24	BUY	50,000,000	49,954,694	0	49,954,694	
HESHAM FINANCE LLCCPABS4	11/13/24	11/06/24	11/06/24	BUY	50,000,000	49,954,694	0	49,954,694	
HESHAM FINANCE LLCCPABS4	11/13/24	11/06/24	11/06/24	BUY	50,000,000	49,954,694	0	49,954,694	
HESHAM FINANCE LLCCPABS4	11/20/24	11/12/24	11/13/24	BUY	50,000,000	49,955,375	0	49,955,375	
HESHAM FINANCE LLCCPABS4	11/20/24	11/12/24	11/13/24	BUY	50,000,000	49,955,375	0	49,955,375	
HESHAM FINANCE LLCCPABS4	11/20/24	11/12/24	11/13/24	BUY	50,000,000	49,955,375	0	49,955,375	
HESHAM FINANCE LLCCPABS4	11/20/24	11/12/24	11/13/24	BUY	50,000,000	49,955,375	0	49,955,375	
CITIGROUP GLOBAL MACP4-2	08/18/25	11/12/24	11/13/24	BUY	50,000,000	48,305,125	0	48,305,125	



Description	Maturity	Trade	Settle	event	Par or	Principal	Traded	Settlement	Realized
	Date	Date	Date	type	Shares		Interest	Amount	Gain(Loss)
CITIGROUP GLOBAL MACP4-2	08/18/25	11/18/24	11/18/24	BUY	25,000,000	24,152,563	0	24,152,563	C
CREDIT AGRICOLE CORCDYAN	12/03/24	I 1/26/24	11/26/24	BUY	50,000,000	50,000,000	0	50,000,000	C
CREDIT AGRICOLE CORCDYAN	12/03/24	I 1/26/24	11/26/24	BUY	50,000,000	50,000,000	0	50,000,000	C
CREDIT AGRICOLE CORCDYAN	12/03/24	11/26/24	11/26/24	BUY	50,000,000	50,000,000	0	50,000,000	C
CREDIT AGRICOLE CORCDYAN	12/03/24	I 1/26/24	11/26/24	BUY	50,000,000	50,000,000	0	50,000,000	C
CREDIT AGRICOLE CORCDYAN	12/03/24	I 1/26/24	11/26/24	BUY	50,000,000	50,000,000	0	50,000,000	C
CREDIT AGRICOLE CORCDYAN	12/03/24	I 1/26/24	11/26/24	BUY	50,000,000	50,000,000	0	50,000,000	C
CREDIT AGRICOLE CORCDYAN	12/03/24	I 1/26/24	11/26/24	BUY	50,000,000	50,000,000	0	50,000,000	C
CREDIT AGRICOLE CORCDYAN	12/03/24	I 1/26/24	11/26/24	BUY	50,000,000	50,000,000	0	50,000,000	C
REDIT AGRICOLE CORCDYAN	12/03/24	I I/26/24	11/26/24	BUY	50,000,000	50,000,000	0	50,000,000	C
CREDIT AGRICOLE CORCDYAN	12/03/24	I I/26/24	11/26/24	BUY	50,000,000	50,000,000	0	50,000,000	C
UMITOMO MITSUI TRUECD	02/25/25	11/20/24	11/22/24	BUY	150,000,000	150,000,000	0	150,000,000	C
ALCON ASSET FUNDINCPABS4	02/04/25	11/04/24	11/04/24	BUY	50,000,000	49,399,444	0	49,399,444	C
ALCON ASSET FUNDINCPABS4	02/04/25	11/04/24	11/04/24	BUY	18,000,000	17,783,800	0	17,783,800	C
ALCON ASSET FUNDINCPABS4	03/06/25	11/21/24	11/21/24	BUY	25,000,000	24,660,938	0	24,660,938	C
ALCON ASSET FUNDINCPABS4	03/07/25	11/21/24	11/21/24	BUY	50,000,000	49,315,417	0	49,315,417	C
ALCON ASSET FUNDINCPABS4	03/07/25	11/21/24	11/21/24	BUY	50,000,000	49,315,417	0	49,315,417	C
ALCON ASSET FUNDINCPABS4	03/07/25	11/21/24	11/21/24	BUY	50,000,000	49,315,417	0	49,315,417	C
ALCON ASSET FUNDINCPABS4	03/07/25	11/21/24	11/21/24	BUY	50,000,000	49,315,417	0	49,315,417	C
ALCON ASSET FUNDINCPABS4	03/07/25	11/21/24	11/21/24	BUY	3,000,000	2,958,925	0	2,958,925	C
LENCOVE FUNDING LLCPABS4	11/08/24	11/06/24	11/07/24	BUY	25,000,000	24,996,646	0	24,996,646	0
SLENCOVE FUNDING LLCPABS4	11/14/24	11/06/24	11/07/24	BUY	50,000,000	49,954,986	0	49,954,986	0
ELENCOVE FUNDING LLCPABS4	11/21/24	11/13/24	11/14/24	BUY	50,000,000	49,955,278	0	49,955,278	0
LENCOVE FUNDING LLCPABS4	11/21/24	11/13/24	11/14/24	BUY	25,000,000	24,977,639	0	24,977,639	0
LENCOVE FUNDING LLCPABS4	11/21/24	11/13/24	11/14/24	BUY	50,000,000	49,955,278	0	49,955,278	0
ELENCOVE FUNDING LLCPABS4	11/25/24	11/21/24	11/21/24	BUY	50,000,000	49,974,444	0	49,974,444	0
GLENCOVE FUNDING LLCPABS4	11/25/24	11/21/24	11/21/24	BUY	50,000,000	49,974,444	0	49,974,444	0
ELENCOVE FUNDING LLCPABS4	11/25/24	11/21/24	11/21/24	BUY	25,000,000	24,987,222	0	24,987,222	0
GREAT BEAR FUNDING CPABS4	12/02/24	11/22/24	11/22/24	BUY	50,000,000	49,935,972	0	49,935,972	C
REAT BEAR FUNDING CPABS4	12/02/24	11/22/24	11/22/24	BUY	25,000,000	24,967,986	0	24,967,986	C
JPITER SECURITIZATCPABS4	12/09/24	11/06/24	11/06/24	BUY	10,000,000	9,956,917	0	9,956,917	C
JPITER SECURITIZATCPABS4	02/04/25	11/01/24	11/01/24	BUY	50,000,000	49,379,861	0	49,379,861	C
JPITER SECURITIZATCPABS4	02/04/25	11/01/24	11/01/24	BUY	50,000,000	49,379,861	0	49,379,861	C
JPITER SECURITIZATCPABS4	02/04/25	11/01/24	11/01/24	BUY	40,000,000	39,503,889	0	39,503,889	C
JPITER SECURITIZATCPABS4	03/07/25	11/22/24	11/22/24	BUY	50,000,000	49,321,875	0	49,321,875	C
JPITER SECURITIZATCPABS4	03/07/25	11/22/24	11/22/24	BUY	24,000,000	23,674,500	0	23,674,500	C
A FAYETTE ASSET SECPABS4	11/21/24	11/20/24	11/20/24	BUY	50,000,000	49,993,625	0	49,993,625	C
MA-AMERICAS LLC CPCPABS4	11/13/24	11/12/24	11/12/24	BUY	50,000,000	49,993,625	0	49,993,625	C
MA-AMERICAS LLC CPCPABS4	11/13/24	11/12/24	11/12/24	BUY	50,000,000	49,993,625	0	49,993,625	C
MA-AMERICAS LLC CPCPABS4	11/13/24	11/12/24	11/12/24	BUY	50,000,000	49,993,625	0	49,993,625	C
MA-AMERICAS LLC CPCPABS4	11/13/24	11/12/24	11/12/24	BUY	50,000,000	49,993,625	0	49,993,625	C
MA-AMERICAS LLC CPCPABS4	11/13/24	11/12/24	11/12/24	BUY	50,000,000	49,993,625	0	49,993,625	C
MA-AMERICAS LLC CPCPABS4	11/13/24	11/12/24	11/12/24	BUY	50,000,000	49,993,625	0	49,993,625	C
MA-AMERICAS LLC CPCPABS4	11/13/24	11/12/24	11/12/24	BUY	50,000,000	49,993,625	0	49,993,625	C
MA-AMERICAS LLC CPCPABS4	11/13/24	11/12/24	11/12/24	BUY	19,400,000	19,397,527	0	19,397,527	C



Description	Maturity	Trade	Settle	event	Par or	Principal	Traded	Settlement	Realized
	Date	Date	Date	type	Shares		Interest	Amount	Gain(Loss)
MA-AMERICAS LLC CPCPABS4	11/14/24	11/13/24	11/13/24	BUY	50,000,000	49,993,625	0	49,993,625	
MA-AMERICAS LLC CPCPABS4	11/14/24	11/13/24	11/13/24	BUY	50,000,000	49,993,625	0	49,993,625	
MA-AMERICAS LLC CPCPABS4	11/14/24	11/13/24	11/13/24	BUY	50,000,000	49,993,625	0	49,993,625	
MA-AMERICAS LLC CPCPABS4	11/14/24	11/13/24	11/13/24	BUY	50,000,000	49,993,625	0	49,993,625	
MA-AMERICAS LLC CPCPABS4	11/14/24	11/13/24	11/13/24	BUY	20,800,000	20,797,348	0	20,797,348	•
MA-AMERICAS LLC CPCPABS4	11/15/24	11/14/24	11/14/24	BUY	50,000,000	49,993,625	0	49,993,625	
ONGSHIP FUNDING LLCPABS4	11/12/24	11/05/24	11/05/24	BUY	50,000,000	49,954,208	0	49,954,208	(
ONGSHIP FUNDING LLCPABS4	11/12/24	11/05/24	11/05/24	BUY	47,000,000	46,956,956	0	46,956,956	(
ONGSHIP FUNDING LLCPABS4	11/19/24	11/12/24	11/12/24	BUY	50,000,000	49,955,375	0	49,955,375	
ONGSHIP FUNDING LLCPABS4	11/19/24	11/12/24	11/12/24	BUY	17,000,000	16,984,828	0	16,984,828	(
ONGSHIP FUNDING LLCPABS4	11/20/24	11/19/24	11/19/24	BUY	22,000,000	21,997,201	0	21,997,201	
ONGSHIP FUNDING LLCPABS4	01/31/25	11/26/24	11/26/24	BUY	50,000,000	49,572,833	0	49,572,833	(
ONGSHIP FUNDING LLCPABS4	01/31/25	11/26/24	11/26/24	BUY	50,000,000	49,572,833	0	49,572,833	
ONGSHIP FUNDING LLCPABS4	01/31/25	11/26/24	11/26/24	BUY	30,000,000	29,743,700	0	29,743,700	(
1UFG BANK LTD, CDYACDYAN	11/08/24	11/01/24	11/01/24	BUY	50,000,000	50,000,000	0	50,000,000	
1UFG BANK LTD, CDYACDYAN	11/08/24	11/01/24	11/01/24	BUY	50,000,000	50,000,000	0	50,000,000	
1UFG BANK LTD, CDYACDYAN	11/15/24	11/08/24	11/08/24	BUY	50,000,000	50,000,000	0	50,000,000	
1UFG BANK LTD, CDYACDYAN	11/15/24	11/08/24	11/08/24	BUY	50,000,000	50,000,000	0	50,000,000	
1UFG BANK LTD, CDYACDYAN	11/22/24	11/15/24	11/15/24	BUY	50,000,000	50,000,000	0	50,000,000	
1UFG BANK LTD, CDYACDYAN	11/22/24	11/15/24	11/15/24	BUY	50,000,000	50,000,000	0	50,000,000	
1UFG BANK LTD, CDYACDYAN	11/22/24	11/15/24	11/15/24	BUY	50,000,000	50,000,000	0	50,000,000	
1UFG BANK LTD, CDYACDYAN	12/02/24	11/22/24	11/22/24	BUY	50,000,000	50,000,000	0	50,000,000	
1UFG BANK LTD, CDYACDYAN	12/02/24	11/22/24	11/22/24	BUY	50,000,000	50,000,000	0	50,000,000	
1UFG BANK LTD, CDYACDYAN	12/02/24	11/22/24	11/22/24	BUY	50,000,000	50,000,000	0	50,000,000	
1ATCHPOINT FINANCE CPABS4	11/04/24	11/01/24	11/01/24	BUY	50,000,000	49,979,833	0	49,979,833	
NATCHPOINT FINANCE CPABS4	11/04/24	11/01/24	11/01/24	BUY	50,000,000	49,979,833	0	49,979,833	
1ATCHPOINT FINANCE CPABS4	11/06/24	11/05/24	11/05/24	BUY	50,000,000	49,993,278	0	49,993,278	
1ATCHPOINT FINANCE CPABS4	11/06/24	11/05/24	11/05/24	BUY	29,000,000	28,996,101	0	28,996,101	(
1ATCHPOINT FINANCE CPABS4	11/15/24	11/14/24	11/14/24	BUY	20,000,000	19,997,450	0	19,997,450	(
NATCHPOINT FINANCE CPABS4	11/19/24	11/18/24	11/18/24	BUY	50,000,000	49,993,625	0	49,993,625	(
1ATCHPOINT FINANCE CPABS4	11/19/24	11/18/24	11/18/24	BUY	20,000,000	19,997,450	0	19,997,450	
1ATCHPOINT FINANCE CPABS4	11/19/24	11/18/24	11/18/24	BUY	50,000,000	49,993,625	0	49,993,625	
NATCHPOINT FINANCE CPABS4	11/19/24	11/18/24	11/18/24	BUY	50,000,000	49,993,625	0	49,993,625	
1ATCHPOINT FINANCE CPABS4	11/19/24	11/18/24	11/18/24	BUY	50,000,000	49,993,625	0	49,993,625	
1ATCHPOINT FINANCE CPABS4	11/19/24	11/18/24	11/18/24	BUY	50,000,000	49,993,625	0	49,993,625	
NATIONAL BANK OF CACP4-2	10/31/25	11/01/24	11/01/24	BUY	50,000,000	47,800,833	0	47,800,833	
RIDGEFIELD FUNDING CPABS4	11/07/24	11/06/24	11/06/24	BUY	50,000,000	49,993,278	0	49,993,278	
RIDGEFIELD FUNDING CPABS4	11/07/24	11/06/24	11/06/24	BUY	6,024,000	6,023,190	0	6,023,190	
RIDGEFIELD FUNDING CPABS4	11/25/24	11/22/24	11/22/24	BUY	50,000,000	49,980,833	0	49,980,833	
RIDGEFIELD FUNDING CPABS4	11/25/24	11/22/24	11/22/24	BUY	50,000,000	49,980,833	0	49,980,833	
RIDGEFIELD FUNDING CPABS4	11/25/24	11/22/24	11/22/24	BUY	50,000,000	49,980,833	0	49,980,833	
RIDGEFIELD FUNDING CPABS4	11/25/24	11/22/24	11/22/24	BUY	50,000,000	49,980,833	0	49,980,833	
	11/25/24	11/22/24	11/22/24	BUY	50,000,000	49,980,833	0	49,980,833	
	11/25/24	11/22/24	11/22/24	BUY	50,000,000	49,980,833	0	49,980,833	
RIDGEFIELD FUNDING CPABS4	11/25/24	11/22/24	11/22/24	BUY	24,280,000	24,270,693	0	24,270,693	



Description	Maturity	Trade	Settle	event	Par or	Principal	Traded	Settlement	Realized
	Date	Date	Date	type	Shares		Interest	Amount	Gain(Loss)
OYAL BANK OF CANADCP4-2	11/06/25	11/07/24	11/07/24	BUY	50,000,000	47,800,833	0	47,800,833	
OYAL BANK OF CANADCP4-2	11/06/25	11/07/24	11/07/24	BUY	50,000,000	47,800,833	0	47,800,833	
TARBIRD FUNDING COCPABS4	11/04/24	11/01/24	11/01/24	BUY	50,000,000	49,979,833	0	49,979,833	
TARBIRD FUNDING COCPABS4	11/04/24	11/01/24	11/01/24	BUY	50,000,000	49,979,833	0	49,979,833	
TARBIRD FUNDING COCPABS4	11/04/24	11/01/24	11/01/24	BUY	20,000,000	19,991,933	0	19,991,933	
TARBIRD FUNDING COCPABS4	11/05/24	11/04/24	11/04/24	BUY	50,000,000	49,993,278	0	49,993,278	
TARBIRD FUNDING COCPABS4	11/05/24	11/04/24	11/04/24	BUY	50,000,000	49,993,278	0	49,993,278	
TARBIRD FUNDING COCPABS4	11/05/24	11/04/24	11/04/24	BUY	50,000,000	49,993,278	0	49,993,278	
TARBIRD FUNDING COCPABS4	11/05/24	11/04/24	11/04/24	BUY	50,000,000	49,993,278	0	49,993,278	
TARBIRD FUNDING COCPABS4	11/06/24	11/05/24	11/05/24	BUY	50,000,000	49,993,278	0	49,993,278	
TARBIRD FUNDING COCPABS4	11/06/24	11/05/24	11/05/24	BUY	50,000,000	49,993,278	0	49,993,278	
TARBIRD FUNDING COCPABS4	11/06/24	11/05/24	11/05/24	BUY	50,000,000	49,993,278	0	49,993,278	
TARBIRD FUNDING COCPABS4	11/06/24	11/05/24	11/05/24	BUY	50,000,000	49,993,278	0	49,993,278	
TARBIRD FUNDING COCPABS4	11/06/24	11/05/24	11/05/24	BUY	50,000,000	49,993,278	0	49,993,278	
TARBIRD FUNDING COCPABS4	11/08/24	11/07/24	11/07/24	BUY	50,000,000	49,993,278	0	49,993,278	
TARBIRD FUNDING COCPABS4	11/08/24	11/07/24	11/07/24	BUY	19,000,000	18,997,446	0	18,997,446	
TARBIRD FUNDING COCPABS4	11/12/24	11/08/24	11/08/24	BUY	50,000,000	49,974,500	0	49,974,500	
TARBIRD FUNDING COCPABS4	11/12/24	11/08/24	11/08/24	BUY	50,000,000	49,974,500	0	49,974,500	
TARBIRD FUNDING COCPABS4	11/12/24	11/08/24	11/08/24	BUY	30,000,000	29,984,700	0	29,984,700	
TARBIRD FUNDING COCPABS4	11/12/24	11/08/24	11/08/24	BUY	50,000,000	49,974,500	0	49,974,500	
TARBIRD FUNDING COCPABS4	11/12/24	11/08/24	11/08/24	BUY	50,000,000	49,974,500	0	49,974,500	
TARBIRD FUNDING COCPABS4	11/12/24	11/08/24	11/08/24	BUY	50,000,000	49,974,500	0	49,974,500	
TARBIRD FUNDING COCPABS4	11/12/24	11/08/24	11/08/24	BUY	50,000,000	49,974,500	0	49,974,500	
TARBIRD FUNDING COCPABS4	11/12/24	11/08/24	11/08/24	BUY	50,000,000	49,974,500	0	49,974,500	
TARBIRD FUNDING COCPABS4	11/13/24	11/12/24	11/12/24	BUY	30,000,000	29,996,175	0	29,996,175	
TARBIRD FUNDING COCPABS4	11/15/24	11/14/24	11/14/24	BUY	50,000,000	49,993,625	0	49,993,625	
TARBIRD FUNDING COCPABS4	11/15/24	11/14/24	11/14/24	BUY	50,000,000	49,993,625	0	49,993,625	
TARBIRD FUNDING COCPABS4	11/15/24	11/14/24	11/14/24	BUY	50,000,000	49,993,625	0	49,993,625	
TARBIRD FUNDING COCPABS4	11/15/24	11/14/24	11/14/24	BUY	1,200,000	1,199,847	0	1,199,847	
TARBIRD FUNDING COCPABS4	11/18/24	11/15/24	11/15/24	BUY	50,000,000	49,980,875	0	49,980,875	
TARBIRD FUNDING COCPABS4	11/18/24	11/15/24	11/15/24	BUY	50,000,000	49,980,875	0	49,980,875	
TARBIRD FUNDING COCPABS4	11/18/24	11/15/24	11/15/24	BUY	50,000,000	49,980,875	0	49,980,875	
TARBIRD FUNDING COCPABS4	11/18/24	11/15/24	11/15/24	BUY	50,000,000	49,980,875	0	49,980,875	
TARBIRD FUNDING COCPABS4	11/18/24	11/15/24	11/15/24	BUY	50,000,000	49,980,875	0	49,980,875	
TARBIRD FUNDING COCPABS4	11/19/24	11/18/24	11/18/24	BUY	50,000,000	49,993,625	0	49,993,625	
TARBIRD FUNDING COCPABS4	11/19/24	11/18/24	11/18/24	BUY	18,000,000	17,997,705	0	17,997,705	
TARBIRD FUNDING COCPABS4	11/25/24	11/22/24	11/22/24	BUY	50,000,000	49,980,917	0	49,980,917	
TARBIRD FUNDING COCPABS4	11/25/24	11/22/24	11/22/24	BUY	5,480,000	5,477,908	0	5,477,908	
RUIST BANK CDCD	11/12/24	11/05/24	11/05/24	BUY	50,000,000	50,000,000	0	50,000,000	
RUIST BANK CDCD	11/12/24	11/05/24	11/05/24	BUY	50,000,000	50,000,000	0	50,000,000	
RUIST BANK CDCD	11/12/24	11/05/24	11/05/24	BUY	50,000,000	50,000,000	0	50,000,000	
RUIST BANK CDCD	11/12/24	11/05/24	11/05/24	BUY	50,000,000	50,000,000	0	50,000,000	
RUIST BANK CDCD	11/12/24	11/05/24	11/05/24	BUY	50,000,000	50,000,000	0	50,000,000	
RUIST BANK CDCD	11/12/24	11/05/24	11/05/24	BUY	50,000,000	50,000,000	0	50,000,000	
RUIST BANK CDCD	11/12/24	11/05/24	11/05/24	BUY	50,000,000	50,000,000	0	50,000,000	



Description	Maturity	Trade	Settle	event	Par or	Principal	Traded	Settlement	Realized
	Date	Date	Date	type	Shares		Interest	Amount	Gain(Loss)
RUIST BANK CDCD	11/12/24	11/05/24	11/05/24	BUY	50,000,000	50,000,000	0	50,000,000	
RUIST BANK CDCD	11/12/24	11/05/24	11/05/24	BUY	50,000,000	50,000,000	0	50,000,000	
RUIST BANK CDCD	11/12/24	11/05/24	11/05/24	BUY	50,000,000	50,000,000	0	50,000,000	
RUIST BANK CDCD	11/12/24	11/05/24	11/05/24	BUY	50,000,000	50,000,000	0	50,000,000	
RUIST BANK CDCD	11/13/24	11/06/24	11/06/24	BUY	50,000,000	50,000,000	0	50,000,000	
RUIST BANK CDCD	11/13/24	11/06/24	11/06/24	BUY	50,000,000	50,000,000	0	50,000,000	
RUIST BANK CDCD	11/13/24	11/06/24	11/06/24	BUY	50,000,000	50,000,000	0	50,000,000	
RUIST BANK CDCD	11/13/24	11/06/24	11/06/24	BUY	50,000,000	50,000,000	0	50,000,000	
RUIST BANK CDCD	11/19/24	11/12/24	11/12/24	BUY	50,000,000	50,000,000	0	50,000,000	
RUIST BANK CDCD	11/19/24	11/12/24	11/12/24	BUY	50,000,000	50,000,000	0	50,000,000	
RUIST BANK CDCD	11/19/24	11/12/24	11/12/24	BUY	50,000,000	50,000,000	0	50,000,000	
RUIST BANK CDCD	11/19/24	11/12/24	11/12/24	BUY	50,000,000	50,000,000	0	50,000,000	
RUIST BANK CDCD	11/19/24	11/12/24	11/12/24	BUY	50,000,000	50,000,000	0	50,000,000	
RUIST BANK CDCD	11/19/24	11/12/24	11/12/24	BUY	50,000,000	50,000,000	0	50,000,000	
RUIST BANK CDCD	11/19/24	11/12/24	11/12/24	BUY	50,000,000	50,000,000	0	50,000,000	
RUIST BANK CDCD	11/19/24	11/12/24	11/12/24	BUY	50,000,000	50,000,000	0	50,000,000	
RUIST BANK CDCD	11/19/24	11/12/24	11/12/24	BUY	50,000,000	50,000,000	0	50,000,000	
RUIST BANK CDCD	11/19/24	11/12/24	11/12/24	BUY	50,000,000	50,000,000	0	50,000,000	
RUIST BANK CDCD	11/19/24	11/12/24	11/12/24	BUY	40,000,000	40,000,000	0	40,000,000	
RUIST BANK CDCD	11/20/24	11/13/24	11/13/24	BUY	50,000,000	50,000,000	0	50,000,000	
RUIST BANK CDCD	11/20/24	11/13/24	11/13/24	BUY	50,000,000	50,000,000	0	50,000,000	
RUIST BANK CDCD	11/20/24	11/13/24	11/13/24	BUY	50,000,000	50,000,000	0	50,000,000	
RUIST BANK CDCD	11/20/24	11/13/24	11/13/24	BUY	50,000,000	50,000,000	0	50,000,000	
RUIST BANK CDCD	11/26/24	11/19/24	11/19/24	BUY	50,000,000	50,000,000	0	50,000,000	
RUIST BANK CDCD	11/26/24	11/19/24	11/19/24	BUY	50,000,000	50,000,000	0	50,000,000	
RUIST BANK CDCD	11/26/24	11/19/24	11/19/24	BUY	50,000,000	50,000,000	0	50,000,000	
RUIST BANK CDCD	11/26/24	11/19/24	11/19/24	BUY	50,000,000	50,000,000	0	50,000,000	
RUIST BANK CDCD	11/26/24	11/19/24	11/19/24	BUY	50,000,000	50,000,000	0	50,000,000	
RUIST BANK CDCD	11/26/24	11/19/24	11/19/24	BUY	50,000,000	50,000,000	0	50,000,000	
RUIST BANK CDCD	11/26/24	11/19/24	11/19/24	BUY	50,000,000	50,000,000	0	50,000,000	
RUIST BANK CDCD	11/26/24	11/19/24	11/19/24	BUY	50,000,000	50,000,000	0	50,000,000	
RUIST BANK CDCD	11/26/24	11/19/24	11/19/24	BUY	50,000,000	50,000,000	0	50,000,000	
RUIST BANK CDCD	11/26/24	11/19/24	11/19/24	BUY	50,000,000	50,000,000	0	50,000,000	
RUIST BANK CDCD	11/26/24	11/19/24	11/19/24	BUY	30,000,000	30,000,000	0	30,000,000	
RUIST BANK CDCD	12/02/24	11/20/24	11/20/24	BUY	50,000,000	50,000,000	0	50,000,000	
RUIST BANK CDCD	12/02/24	11/20/24	11/20/24	BUY	50,000,000	50,000,000	0	50,000,000	
RUIST BANK CDCD	12/02/24	11/20/24	11/20/24	BUY	50,000,000	50,000,000	0	50,000,000	
RUIST BANK CDCD	12/02/24	11/20/24	11/20/24	BUY	50,000,000	50,000,000	0	50,000,000	
NITEDHEALTH GROUP,CP4-2	11/22/24	11/21/24	11/21/24	BUY	50,000,000	49,993,639	0	49,993,639	
NITEDHEALTH GROUP,CP4-2	11/22/24	11/21/24	11/21/24	BUY	45,000,000	44,994,275	0	44,994,275	
INITEDHEALTH GROUP,CP4-2	11/25/24	11/22/24	11/22/24	BUY	50,000,000	49,980,917	0	49,980,917	
INITEDHEALTH GROUP,CP4-2	11/25/24	11/22/24	11/22/24	BUY	50,000,000	49,980,917	0	49,980,917	
INITEDHEALTH GROUP,CP4-2	11/25/24	11/22/24	11/22/24	BUY	50,000,000	49,980,917	0	49,980,917	
JNITEDHEALTH GROUP,CP4-2	11/25/24	11/22/24	11/22/24	BUY	50,000,000	49,980,917	0	49,980,917	
INITEDHEALTH GROUP,CP4-2	11/25/24	11/22/24	11/22/24	BUY	50,000,000	49,980,917	0	49,980,917	



Description	Maturity	Trade	Settle	event	Par or	Principal	Traded	Settlement	Realized
	Date	Date	Date	type	Shares		Interest	Amount	Gain(Loss)
UNITEDHEALTH GROUP,CP4-2	11/25/24	11/22/24	11/22/24	BUY	5,000,000	4,998,092	0	4,998,092	0
VICTORY RECEIVABLESCPABS4	11/19/24	11/12/24	11/12/24	BUY	50,000,000	49,955,278	0	49,955,278	0
DREYFUS GOVT CASH MGMT FUND	02/01/27	11/05/24	I I/05/24	BUY	2,806,451	2,806,451	0	2,806,451	0
DREYFUS GOVT CASH MGMT FUND	02/01/27	11/06/24	I I/06/24	BUY	2,437,959	2,437,959	0	2,437,959	0
DREYFUS GOVT CASH MGMT FUND	02/01/27	11/08/24	I I/08/24	BUY	3,351,888	3,351,888	0	3,351,888	0
DREYFUS GOVT CASH MGMT FUND	02/01/27	11/12/24	11/12/24	BUY	4,248,377	4,248,377	0	4,248,377	0
DREYFUS GOVT CASH MGMT FUND	02/01/27	11/14/24	11/14/24	BUY	2,826,579	2,826,579	0	2,826,579	0
DREYFUS GOVT CASH MGMT FUND	02/01/27	11/15/24	11/15/24	BUY	294,838	294,838	0	294,838	0
DREYFUS GOVT CASH MGMT FUND	02/01/27	11/19/24	11/19/24	BUY	2,912,724	2,912,724	0	2,912,724	0
DREYFUS GOVT CASH MGMT FUND	02/01/27	11/20/24	I I/20/24	BUY	1,926,892	1,926,892	0	1,926,892	0
DREYFUS GOVT CASH MGMT FUND	02/01/27	11/27/24	I I/27/24	BUY	3,411,358	3,411,358	0	3,411,358	0
DREYFUS GOVT CASH MGMT FUND	02/01/27	11/29/24	I I/29/24	BUY	835,535	835,535	0	835,535	0
MIZUHO TRIPARTY	11/04/24	11/01/24	11/01/24	BUY	150,000,000	150,000,000	0	150,000,000	0
HSBC TRIPARTY	11/04/24	11/01/24	11/01/24	BUY	100,000,000	100,000,000	0	100,000,000	0
BANK OF AMERICA TRIPARTY	11/04/24	11/01/24	11/01/24	BUY	1,319,000,000	1,319,000,000	0	1,319,000,000	0
MIZUHO TRIPARTY	11/05/24	11/04/24	11/04/24	BUY	150,000,000	150,000,000	0	150,000,000	0
HSBC TRIPARTY	11/05/24	11/04/24	11/04/24	BUY	100,000,000	100,000,000	0	100,000,000	0
BANK OF AMERICA TRIPARTY	11/05/24	11/04/24	11/04/24	BUY	1,495,000,000	1,495,000,000	0	1,495,000,000	0
MIZUHO TRIPARTY	11/06/24	11/05/24	11/05/24	BUY	150,000,000	150,000,000	0	150,000,000	0
ISBC TRIPARTY	11/06/24	11/05/24	11/05/24	BUY	100,000,000	100,000,000	0	100,000,000	0
BANK OF AMERICA TRIPARTY	11/06/24	11/05/24	11/05/24	BUY	1,335,000,000	1,335,000,000	0	1,335,000,000	0
MIZUHO TRIPARTY	11/07/24	11/06/24	11/06/24	BUY	150,000,000	150,000,000	0	150,000,000	0
HSBC TRIPARTY	11/07/24	11/06/24	11/06/24	BUY	100,000,000	100,000,000	0	100,000,000	0
BANK OF AMERICA TRIPARTY	11/07/24	11/06/24	11/06/24	BUY	1,829,000,000	1,829,000,000	0	1,829,000,000	0
MIZUHO TRIPARTY	11/08/24	11/07/24	11/07/24	BUY	150,000,000	150,000,000	0	150,000,000	0
HSBC TRIPARTY	11/08/24	11/07/24	I I/07/24	BUY	100,000,000	100,000,000	0	100,000,000	0
BANK OF AMERICA TRIPARTY	11/08/24	11/07/24	11/07/24	BUY	1,347,000,000	1,347,000,000	0	1,347,000,000	0
MIZUHO TRIPARTY	11/12/24	11/08/24	11/08/24	BUY	150,000,000	150,000,000	0	150,000,000	0
HSBC TRIPARTY	11/12/24	11/08/24	11/08/24	BUY	100,000,000	100,000,000	0	100,000,000	0
BANK OF AMERICA TRIPARTY	11/12/24	11/08/24	11/08/24	BUY	1,761,000,000	1,761,000,000	0	1,761,000,000	0
MIZUHO TRIPARTY	11/13/24	11/12/24	11/12/24	BUY	150,000,000	150,000,000	0	150,000,000	0
HSBC TRIPARTY	11/13/24	11/12/24	11/12/24	BUY	100,000,000	100,000,000	0	100,000,000	0
BANK OF AMERICA TRIPARTY	11/13/24	11/12/24	11/12/24	BUY	1,975,000,000	1,975,000,000	0	1,975,000,000	0
MIZUHO TRIPARTY	11/14/24	11/13/24	11/13/24	BUY	150,000,000	150,000,000	0	150,000,000	0
HSBC TRIPARTY	11/14/24	11/13/24	11/13/24	BUY	100,000,000	100,000,000	0	100,000,000	0
BANK OF AMERICA TRIPARTY	11/14/24	11/13/24	11/13/24	BUY	1,641,000,000	1,641,000,000	0	1,641,000,000	0
1IZUHO TRIPARTY	11/15/24	11/14/24	11/14/24	BUY	150,000,000	150,000,000	0	150,000,000	0
HSBC TRIPARTY	11/15/24	11/14/24	11/14/24	BUY	100,000,000	100,000,000	0	100,000,000	0
BANK OF AMERICA TRIPARTY	11/15/24	11/14/24	11/14/24	BUY	2,193,000,000	2,193,000,000	0	2,193,000,000	0
MIZUHO TRIPARTY	11/18/24	11/15/24	11/15/24	BUY	150,000,000	150,000,000	0	150,000,000	0
HSBC TRIPARTY	11/18/24	11/15/24	11/15/24	BUY	100,000,000	100,000,000	0	100,000,000	0
BANK OF AMERICA TRIPARTY	11/18/24	11/15/24	11/15/24	BUY	2,121,000,000	2,121,000,000	0	2,121,000,000	0
1IZUHO TRIPARTY	11/19/24	11/18/24	11/18/24	BUY	150,000,000	150,000,000	0	150,000,000	0
HSBC TRIPARTY	11/19/24	11/18/24	11/18/24	BUY	100,000,000	100,000,000	0	100,000,000	0



Description	Maturity	Trade	Settle	event	Par or	Principal	Traded	Settlement	Realized
	Date	Date	Date	type	Shares		Interest	Amount	Gain(Loss)
BANK OF AMERICA TRIPARTY	11/19/24	11/18/24	11/18/24	BUY	1,522,000,000	1,522,000,000	0	1,522,000,000	(
MIZUHO TRIPARTY	11/20/24	11/19/24	11/19/24	BUY	150,000,000	150,000,000	0	150,000,000	(
HSBC TRIPARTY	11/20/24	11/19/24	11/19/24	BUY	100,000,000	100,000,000	0	100,000,000	(
BANK OF AMERICA TRIPARTY	11/20/24	11/19/24	11/19/24	BUY	1,864,000,000	I,864,000,000	0	1,864,000,000	(
1IZUHO TRIPARTY	11/21/24	11/20/24	11/20/24	BUY	150,000,000	150,000,000	0	150,000,000	(
HSBC TRIPARTY	11/21/24	11/20/24	I I/20/24	BUY	100,000,000	100,000,000	0	100,000,000	(
BANK OF AMERICA TRIPARTY	11/21/24	11/20/24	11/20/24	BUY	2,004,000,000	2,004,000,000	0	2,004,000,000	(
MIZUHO TRIPARTY	11/22/24	11/21/24	11/21/24	BUY	150,000,000	150,000,000	0	150,000,000	(
HSBC TRIPARTY	11/22/24	11/21/24	11/21/24	BUY	100,000,000	100,000,000	0	100,000,000	(
BANK OF AMERICA TRIPARTY	11/22/24	11/21/24	11/21/24	BUY	2,008,000,000	2,008,000,000	0	2,008,000,000	(
MIZUHO TRIPARTY	11/25/24	11/22/24	11/22/24	BUY	150,000,000	150,000,000	0	150,000,000	(
HSBC TRIPARTY	11/25/24	11/22/24	11/22/24	BUY	100,000,000	100,000,000	0	100,000,000	(
BANK OF AMERICA TRIPARTY	11/25/24	11/22/24	11/22/24	BUY	I,389,000,000	1,389,000,000	0	1,389,000,000	(
MIZUHO TRIPARTY	11/26/24	11/25/24	11/25/24	BUY	150,000,000	150,000,000	0	150,000,000	(
HSBC TRIPARTY	11/26/24	11/25/24	11/25/24	BUY	100,000,000	100,000,000	0	100,000,000	(
BANK OF AMERICA TRIPARTY	11/26/24	11/25/24	11/25/24	BUY	I,806,000,000	I,806,000,000	0	1,806,000,000	(
HSBC TRIPARTY	12/02/24	11/26/24	11/26/24	BUY	100,000,000	100,000,000	0	100,000,000	(
BANK OF AMERICA TRIPARTY	12/02/24	11/26/24	11/26/24	BUY	1,818,000,000	1,818,000,000	0	1,818,000,000	(
					45,900,384,601	45,869,171,643	0	45,869,171,643	(
ANGLESEA FUNDING LLC	02/07/25	l I/05/24	11/05/24	CA_ CASH_ CLOSE	100,000,000	100,000,000	295,167	100,295,167	(
CITY FURNITURE INC	08/01/44	11/01/24	11/01/24	CA_ CASH_ CLOSE	800,000	800,000	0	800,000	(
DLD LINE FUNDING LLC	01/09/25	11/25/24	11/25/24	CA_ CASH_ CLOSE	50,000,000	50,000,000	87,514	50,087,514	(
					150,800,000	150,800,000	382,681	151,182,681	(
MIZUHO BANK, LTD., CANADA BRANCH	11/07/24	11/06/24	11/06/24	DEPOSIT	1,175,000,000	1,175,000,000	0	1,175,000,000	C
MIZUHO BANK, LTD., CANADA BRANCH	11/08/24	11/07/24	11/07/24	DEPOSIT	1,175,000,000	1,175,000,000	0	1,175,000,000	(
NORDEA BANK ABP	11/08/24	11/07/24	11/07/24	DEPOSIT	500,000,000	500,000,000	0	500,000,000	(
MIZUHO BANK, LTD., CANADA BRANCH	11/12/24	11/08/24	11/08/24	DEPOSIT	1,100,000,000	1,100,000,000	0	1,100,000,000	(
ABN AMRO BANK N.V.	11/18/24	11/12/24	11/12/24	DEPOSIT	1,200,000,000	1,200,000,000	0	1,200,000,000	(
RABOBANK NEW YORK	11/19/24	11/12/24	11/12/24	DEPOSIT	515,000,000	515,000,000	0	515,000,000	(
MIZUHO BANK, LTD., CANADA BRANCH	11/13/24	11/12/24	11/12/24	DEPOSIT	I,000,000,000	1,000,000,000	0	1,000,000,000	(
ABOBANK NEW YORK	11/20/24	11/13/24	11/13/24	DEPOSIT	695,000,000	695,000,000	0	695,000,000	(
AUSTRALIA AND NEW ZEALAND BANKING GROUP LIMITED	11/20/24	11/13/24	11/13/24	DEPOSIT	1,200,000,000	1,200,000,000	0	1,200,000,000	(
MIZUHO BANK, LTD., CANADA BRANCH	11/14/24	11/13/24	11/13/24	DEPOSIT	1,175,000,000	1,175,000,000	0	1,175,000,000	(
MIZUHO BANK, LTD., CANADA BRANCH	11/15/24	11/14/24	11/14/24	DEPOSIT	800,000,000	800,000,000	0	800,000,000	(
11ZUHO BANK, LTD., CANADA BRANCH	11/18/24	11/15/24	11/15/24	DEPOSIT	1,000,000,000	1,000,000,000	0	1,000,000,000	(
ABN AMRO BANK N.V.	11/25/24	11/18/24	11/18/24	DEPOSIT	1,200,000,000	1,200,000,000	0	1,200,000,000	(
MIZUHO BANK, LTD., CANADA BRANCH	11/19/24	11/18/24	11/18/24	DEPOSIT	1,175,000,000	1,175,000,000	0	1,175,000,000	(
RABOBANK NEW YORK	11/26/24	11/19/24	11/19/24	DEPOSIT	515,000,000	515,000,000	0	515,000,000	(



Description	Maturity	Trade	Settle	event	Par or	Principal	Traded	Settlement	Realized
	Date	Date	Date	type	Shares		Interest	Amount	Gain(Loss)
MIZUHO BANK, LTD., CANADA BRANCH	11/20/24	11/19/24	11/19/24	DEPOSIT	1,175,000,000	1,175,000,000	0	1,175,000,000	(
NORDEA BANK ABP	11/20/24	11/19/24	11/19/24	DEPOSIT	400,000,000	400,000,000	0	400,000,000	(
AUSTRALIA AND NEW ZEALAND BANKING GROUP LTD.	12/02/24	11/20/24	11/20/24	DEPOSIT	1,200,000,000	1,200,000,000	0	1,200,000,000	C
RABOBANK NEW YORK	12/02/24	11/20/24	I I/20/24	DEPOSIT	700,000,000	700,000,000	0	700,000,000	(
NORDEA BANK ABP	11/21/24	11/20/24	I I/20/24	DEPOSIT	500,000,000	500,000,000	0	500,000,000	(
MIZUHO BANK, LTD., CANADA BRANCH	11/21/24	11/20/24	I I/20/24	DEPOSIT	1,175,000,000	1,175,000,000	0	1,175,000,000	(
ONB BANK ASA NEW YORK	11/22/24	11/21/24	11/21/24	DEPOSIT	1,000,000,000	I,000,000,000	0	1,000,000,000	(
MIZUHO BANK, LTD., CANADA BRANCH	11/22/24	11/21/24	11/21/24	DEPOSIT	1,000,000,000	1,000,000,000	0	1,000,000,000	(
ONB BANK ASA NEW YORK	11/25/24	11/22/24	11/22/24	DEPOSIT	700,000,000	700,000,000	0	700,000,000	(
MIZUHO BANK, LTD., CANADA BRANCH	11/25/24	11/22/24	/22/24	DEPOSIT	1,205,000,000	1,205,000,000	0	1,205,000,000	(
ABN AMRO BANK N.V.	12/02/24	11/25/24	11/25/24	DEPOSIT	1,225,000,000	1,225,000,000	0	1,225,000,000	(
ONB BANK ASA NEW YORK	11/26/24	11/25/24	11/25/24	DEPOSIT	I,000,000,000	1,000,000,000	0	1,000,000,000	(
11ZUHO BANK, LTD., CANADA BRANCH	11/26/24	11/25/24	I I/25/24	DEPOSIT	1,200,000,000	1,200,000,000	0	1,200,000,000	(
ABOBANK NEW YORK	12/03/24	11/26/24	11/26/24	DEPOSIT	550,000,000	550,000,000	0	550,000,000	(
11ZUHO BANK, LTD., CANADA BRANCH	12/02/24	11/26/24	11/26/24	DEPOSIT	1,200,000,000	1,200,000,000	0	1,200,000,000	(
ONB BANK ASA NEW YORK	12/02/24	11/26/24	11/26/24	DEPOSIT	I,000,000,000	I,000,000,000	0	1,000,000,000	(
NORDEA BANK ABP	12/02/24	11/26/24	I I/26/24	DEPOSIT	500,000,000	500,000,000	0	500,000,000	(
11ZUHO BANK, LTD., CANADA BRANCH	11/04/24	11/01/24	11/01/24	DEPOSIT	1,100,000,000	1,100,000,000	0	1,100,000,000	(
NORDEA BANK ABP	11/04/24	11/01/24	11/01/24	DEPOSIT	500,000,000	500,000,000	0	500,000,000	(
ABN AMRO BANK N.V.	11/12/24	11/04/24	11/04/24	DEPOSIT	1,200,000,000	1,200,000,000	0	1,200,000,000	(
11ZUHO BANK, LTD., CANADA BRANCH	11/05/24	11/04/24	11/04/24	DEPOSIT	1,175,000,000	1,175,000,000	0	1,175,000,000	(
ABOBANK NEW YORK	11/12/24	11/05/24	11/05/24	DEPOSIT	500,000,000	500,000,000	0	500,000,000	(
1IZUHO BANK, LTD., CANADA BRANCH	11/06/24	11/05/24	11/05/24	DEPOSIT	1,175,000,000	1,175,000,000	0	1,175,000,000	(
ABOBANK NEW YORK	11/13/24	11/06/24	11/06/24	DEPOSIT	700,000,000	700,000,000	0	700,000,000	(
AUSTRALIA AND NEW ZEALAND BANKING GROUP LTD.	11/13/24	11/06/24	11/06/24	DEPOSIT	1,200,000,000	1,200,000,000	0	1,200,000,000	(
					37,705,000,000	37,705,000,000	0	37,705,000,000	(
ANGLESEA FUNDING LLCPABS4	11/01/24	11/01/24	11/01/24	MATURITY	16,000,000	16,000,000	0	16,000,000	(
ANGLESEA FUNDING LLCPABS4	11/05/24	11/05/24	11/05/24	MATURITY	100,000,000	100,000,000	0	100,000,000	(
NGLESEA FUNDING LLCPABS4	11/06/24	11/06/24	11/06/24	MATURITY	25,000,000	25,000,000	0	25,000,000	(
NGLESEA FUNDING LLCPABS4	11/07/24	11/07/24	11/07/24	MATURITY	115,000,000	115,000,000	0	115,000,000	
ANGLESEA FUNDING LLCPABS4	11/08/24	11/08/24	11/08/24	MATURITY	225,000,000	225,000,000	0	225,000,000	(
ANGLESEA FUNDING LLCPABS4	11/12/24	11/12/24	11/12/24	MATURITY	100,000,000	100,000,000	0	100,000,000	
ANGLESEA FUNDING LLCPABS4	11/14/24	11/14/24	11/14/24	MATURITY	115,000,000	115,000,000	0	115,000,000	
NGLESEA FUNDING LLCPABS4	11/15/24	11/15/24	11/15/24	MATURITY	110,000,000	110,000,000	0	110,000,000	•
NGLESEA FUNDING LLCPABS4	11/19/24	11/19/24	11/19/24	MATURITY	100,000,000	100,000,000	0	100,000,000	
ANGLESEA FUNDING LLCPABS4	11/21/24	11/21/24	11/21/24	MATURITY	115,000,000	115,000,000	0	115,000,000	(
ANGLESEA FUNDING LLCPABS4	11/22/24	11/22/24	11/22/24	MATURITY	110,000,000	110,000,000	0	110,000,000	(
BPCE SA CP4-2CP4-2	11/21/24	11/21/24	11/21/24	MATURITY	200,000,000	200,000,000	0	200,000,000	(
BARTON CAPITAL S,A,CPABS4	11/07/24	11/07/24	11/07/24	MATURITY	50,000,000	50,000,000	0	50,000,000	(
BARTON CAPITAL S,A,CPABS4	11/12/24	11/12/24		MATURITY	245,000,000	245,000,000	0	245,000,000	(
BARTON CAPITAL S,A,CPABS4	11/14/24	11/14/24	11/14/24	MATURITY	295,000,000	295,000,000	0	295,000,000	(
BARTON CAPITAL S,A,CPABS4	11/19/24	11/19/24		MATURITY	135,000,000	135,000,000	0	135,000,000	(



Description	Maturity	Trade	Settle	event	Par or	Principal	Traded	Settlement	Realized
	Date	Date	Date	type	Shares		Interest	Amount	Gain(Loss)
BARTON CAPITAL S,A,CPABS4	11/20/24	11/20/24	11/20/24	MATURITY	105,000,000	105,000,000	0	105,000,000	C
BARTON CAPITAL S,A,CPABS4	11/21/24	11/21/24	11/21/24	MATURITY	140,000,000	140,000,000	0	140,000,000	C
BARTON CAPITAL S,A,CPABS4	11/25/24	11/25/24	11/25/24	MATURITY	105,000,000	105,000,000	0	105,000,000	C
BARTON CAPITAL S,A,CPABS4	11/26/24	11/26/24	11/26/24	MATURITY	170,000,000	170,000,000	0	170,000,000	C
BENNINGTON STARK CACPABS4	11/04/24	11/04/24	11/04/24	MATURITY	30,000,000	30,000,000	0	30,000,000	0
BENNINGTON STARK CACPABS4	11/12/24	11/12/24	11/12/24	MATURITY	30,000,000	30,000,000	0	30,000,000	0
BENNINGTON STARK CACPABS4	11/19/24	11/19/24	11/19/24	MATURITY	30,000,000	30,000,000	0	30,000,000	0
BENNINGTON STARK CACPABS4	11/25/24	11/25/24	11/25/24	MATURITY	35,983,000	35,983,000	0	35,983,000	C
BENNINGTON STARK CACPABS4	11/26/24	11/26/24	11/26/24	MATURITY	30,000,000	30,000,000	0	30,000,000	C
CHESHAM FINANCE LLCCPABS4	11/01/24	11/01/24	11/01/24	MATURITY	150,000,000	150,000,000	0	150,000,000	C
CHESHAM FINANCE LLCCPABS4	11/08/24	11/08/24	11/08/24	MATURITY	150,000,000	150,000,000	0	150,000,000	C
CHESHAM FINANCE LLCCPABS4	11/15/24	11/15/24	11/15/24	MATURITY	150,000,000	150,000,000	0	150,000,000	0
CHESHAM FINANCE LLCCPABS4	11/22/24	11/22/24	11/22/24	MATURITY	150,000,000	150,000,000	0	150,000,000	0
CHESHAM FINANCE LLCCPABS4	11/06/24	11/06/24	11/06/24	MATURITY	200,000,000	200,000,000	0	200,000,000	0
CHESHAM FINANCE LLCCPABS4	11/13/24	11/13/24	11/13/24	MATURITY	200,000,000	200,000,000	0	200,000,000	0
CHESHAM FINANCE LLCCPABS4	11/20/24	11/20/24	11/20/24	MATURITY	200,000,000	200,000,000	0	200,000,000	0
CREDIT AGRICOLE CORPORATE AND INVESTMENT BANK/NEW YORK	11/08/24	11/08/24	11/08/24	MATURITY	30,000,000	30,000,000	0	30,000,000	C
FAIRWAY FINANCE CO, CPABS4	11/14/24	11/14/24	11/14/24	MATURITY	15,000,000	15,000,000	0	15,000,000	C
GLENCOVE FUNDING LLCPABS4	11/08/24	11/08/24	11/08/24	MATURITY	25,000,000	25,000,000	0	25,000,000	C
GLENCOVE FUNDING LLCPABS4	11/14/24	11/14/24	11/14/24	MATURITY	50,000,000	50,000,000	0	50,000,000	C
GLENCOVE FUNDING LLCPABS4	11/21/24	11/21/24	11/21/24	MATURITY	125,000,000	125,000,000	0	125,000,000	C
GLENCOVE FUNDING LLCPABS4	11/25/24	11/25/24	11/25/24	MATURITY	125,000,000	125,000,000	0	125,000,000	C
JUPITER SECURITIZATCPABS4	11/06/24	11/06/24	11/06/24	MATURITY	46,000,000	46,000,000	0	46,000,000	C
JUPITER SECURITIZATCPABS4	11/25/24	11/25/24	11/25/24	MATURITY	86,000,000	86,000,000	0	86,000,000	C
LA FAYETTE ASSET SECPABS4	11/21/24	11/21/24	11/21/24	MATURITY	50,000,000	50,000,000	0	50,000,000	C
LMA-AMERICAS LLC CPCPABS4	11/13/24	11/13/24	11/13/24	MATURITY	369,400,000	369,400,000	0	369,400,000	C
LMA-AMERICAS LLC CPCPABS4	11/14/24	11/14/24	11/14/24	MATURITY	220,800,000	220,800,000	0	220,800,000	C
LMA-AMERICAS LLC CPCPABS4	11/15/24	11/15/24	11/15/24	MATURITY	50,000,000	50,000,000	0	50,000,000	C
LMA-AMERICAS LLC CPCPABS4	11/21/24	11/21/24	11/21/24	MATURITY	25,000,000	25,000,000	0	25,000,000	C
LONGSHIP FUNDING LLCPABS4	11/05/24	11/05/24	11/05/24	MATURITY	12,000,000	12,000,000	0	12,000,000	0
	11/12/24	11/12/24	11/12/24	MATURITY	97,000,000	97,000,000	0	97,000,000	0
	11/19/24	11/19/24	11/19/24	MATURITY	67,000,000	67,000,000	0	67,000,000	C
	11/20/24	11/20/24	11/20/24	MATURITY	22,000,000	22,000,000	0	22,000,000	C
MUFG BANK LTD, CDYACDYAN	11/01/24	11/01/24	11/01/24	MATURITY	100,000,000	100,000,000	0	100,000,000	C
MUFG BANK LTD, CDYACDYAN	11/08/24	11/08/24	11/08/24	MATURITY	100,000,000	100,000,000	0	100,000,000	C
MUFG BANK LTD, CDYACDYAN	11/15/24	11/15/24	11/15/24	MATURITY	100,000,000	100,000,000	0	100,000,000	C
MUFG BANK LTD, CDYACDYAN	11/22/24	11/22/24	11/22/24	MATURITY	150,000,000	150,000,000	0	150,000,000	C
MATCHPOINT FINANCE CPABS4	11/01/24	11/01/24	11/01/24	MATURITY	60,000,000	60,000,000	0	60,000,000	C
MATCHPOINT FINANCE CPABS4	11/04/24	11/04/24	11/04/24	MATURITY	100,000,000	100,000,000	0	100,000,000	0
MATCHPOINT FINANCE CPABS4	11/06/24	11/06/24	11/06/24	MATURITY	79,000,000	79,000,000	0	79,000,000	C
MATCHPOINT FINANCE CPABS4	11/15/24	11/15/24	11/15/24	MATURITY	20,000,000	20,000,000	0	20,000,000	C
MATCHPOINT FINANCE CPABS4	11/19/24	11/19/24	11/19/24	MATURITY	270,000,000	270,000,000	0	270,000,000	C
MUFG BANK LTD, CPCP	11/01/24	11/01/24	11/01/24	MATURITY	250,000,000	250,000,000	0	250,000,000	C
MUFG BANK LTD, CPCP	11/08/24	11/08/24	11/08/24	MATURITY	25,000,000	25,000,000	0	25,000,000	C



Г

Description	Maturity	Trade	Settle	event	Par or	Principal	Traded	Settlement	Realized
	Date	Date	Date	type	Shares		Interest	Amount	Gain(Loss)
1UFG BANK LTD, CPCP	11/15/24	11/15/24	11/15/24	MATURITY	50,000,000	50,000,000	0	50,000,000	C
RIDGEFIELD FUNDING CPABS4	11/04/24	11/04/24	11/04/24	MATURITY	29,507,000	29,507,000	0	29,507,000	C
RIDGEFIELD FUNDING CPABS4	11/07/24	11/07/24	11/07/24	MATURITY	56,024,000	56,024,000	0	56,024,000	C
	11/08/24	11/08/24	11/08/24	MATURITY	55,000,000	55,000,000	0	55,000,000	C
RIDGEFIELD FUNDING CPABS4	11/22/24	11/22/24	11/22/24	MATURITY	100,000,000	100,000,000	0	100,000,000	0
RIDGEFIELD FUNDING CPABS4	11/25/24	11/25/24	11/25/24	MATURITY	324,280,000	324,280,000	0	324,280,000	0
HEFFIELD RECEIVABLCPABS4	11/08/24	11/08/24	11/08/24	MATURITY	50,000,000	50,000,000	0	50,000,000	C
HEFFIELD RECEIVABLCPABS4	11/22/24	11/22/24	11/22/24	MATURITY	50,000,000	50,000,000	0	50,000,000	C
TARBIRD FUNDING COCPABS4	11/01/24	11/01/24	11/01/24	MATURITY	205,500,000	205,500,000	0	205,500,000	0
TARBIRD FUNDING COCPABS4	11/04/24	11/04/24	11/04/24	MATURITY	120,000,000	120,000,000	0	120,000,000	0
TARBIRD FUNDING COCPABS4	11/05/24	11/05/24	11/05/24	MATURITY	200,000,000	200,000,000	0	200,000,000	0
TARBIRD FUNDING COCPABS4	11/06/24	11/06/24	11/06/24	MATURITY	250,000,000	250,000,000	0	250,000,000	C
TARBIRD FUNDING COCPABS4	11/08/24	11/08/24	11/08/24	MATURITY	69,000,000	69,000,000	0	69,000,000	C
TARBIRD FUNDING COCPABS4	11/12/24	11/12/24	11/12/24	MATURITY	380,000,000	380,000,000	0	380,000,000	C
TARBIRD FUNDING COCPABS4	11/13/24	11/13/24	11/13/24	MATURITY	30,000,000	30,000,000	0	30,000,000	C
TARBIRD FUNDING COCPABS4	11/14/24	11/14/24	11/14/24	MATURITY	30,000,000	30,000,000	0	30,000,000	C
TARBIRD FUNDING COCPABS4	11/15/24	11/15/24	11/15/24	MATURITY	151,200,000	151,200,000	0	151,200,000	C
TARBIRD FUNDING COCPABS4	11/18/24	11/18/24	11/18/24	MATURITY	250,000,000	250,000,000	0	250,000,000	C
TARBIRD FUNDING COCPABS4	11/19/24	11/19/24	11/19/24	MATURITY	68,000,000	68,000,000	0	68,000,000	C
TARBIRD FUNDING COCPABS4	11/25/24	11/25/24	11/25/24	MATURITY	55,480,000	55,480,000	0	55,480,000	C
UMITOMO MITSUI TRUST BANK LTD/ NEW ORK	11/06/24	11/06/24	11/06/24	MATURITY	95,000,000	95,000,000	0	95,000,000	C
UMITOMO MITSUI TRUST BANK LTD/ NEW ORK	11/12/24	11/12/24	11/12/24	MATURITY	90,000,000	90,000,000	0	90,000,000	c
UMITOMO MITSUI TRUST BANK LTD/ NEW ORK	11/01/24	11/01/24	11/01/24	MATURITY	100,000,000	100,000,000	0	100,000,000	C
OTALENERGIES CAPITCP4-2	11/25/24	I I/25/24	11/25/24	MATURITY	10,000,000	10,000,000	0	10,000,000	C
RUIST BANK CDCD	11/05/24	11/05/24	I I/05/24	MATURITY	370,000,000	370,000,000	0	370,000,000	C
RUIST BANK CDCD	11/06/24	11/06/24	11/06/24	MATURITY	298,000,000	298,000,000	0	298,000,000	C
RUIST BANK CDCD	11/12/24	11/12/24	11/12/24	MATURITY	550,000,000	550,000,000	0	550,000,000	C
RUIST BANK CDCD	11/13/24	11/13/24	11/13/24	MATURITY	200,000,000	200,000,000	0	200,000,000	C
RUIST BANK CDCD	11/19/24	11/19/24	11/19/24	MATURITY	540,000,000	540,000,000	0	540,000,000	C
RUIST BANK CDCD	11/20/24	11/20/24	11/20/24	MATURITY	200,000,000	200,000,000	0	200,000,000	C
RUIST BANK CDCD	11/26/24	11/26/24	11/26/24	MATURITY	530,000,000	530,000,000	0	530,000,000	C
INITEDHEALTH GROUP,CP4-2	11/22/24	11/22/24	11/22/24	MATURITY	95,000,000	95,000,000	0	95,000,000	C
INITEDHEALTH GROUP,CP4-2	11/25/24	11/25/24	11/25/24	MATURITY	255,000,000	255,000,000	0	255,000,000	C
ICTORY RECEIVABLESCPABS4	11/05/24	11/05/24	11/05/24	MATURITY	85,000,000	85,000,000	0	85,000,000	C
ICTORY RECEIVABLESCPABS4	11/19/24	11/19/24	11/19/24	MATURITY	50,000,000	50,000,000	0	50,000,000	C
VELLS FARGO BANK NA	11/07/24	11/07/24	11/07/24	MATURITY	100,000,000	100,000,000	0	100,000,000	C
VELLS FARGO BANK NA	11/13/24	11/13/24	11/13/24	MATURITY	50,000,000	50,000,000	0	50,000,000	C
IIZUHO TRIPARTY	11/01/24	11/01/24	11/01/24	MATURITY	150,000,000	150,000,000	0	150,000,000	(
ISBC TRIPARTY	11/01/24	11/01/24	11/01/24	MATURITY	100,000,000	100,000,000	0	100,000,000	C
ANK OF AMERICA TRIPARTY	11/01/24	11/01/24	11/01/24	MATURITY	1,519,000,000	1,519,000,000	0	1,519,000,000	C
1IZUHO TRIPARTY	11/04/24	11/04/24		MATURITY	150,000,000	150,000,000	0	150,000,000	C



Description	Maturity Date	Trade Date	Settle Date	event type	Par or Shares	Principal	Traded Interest	Settlement Amount	Realized Gain(Loss)
BANK OF AMERICA TRIPARTY	11/04/24	11/04/24	11/04/24	MATURITY	1,319,000,000	1,319,000,000	0	1,319,000,000	0
MIZUHOTRIPARTY	11/05/24	11/05/24	11/05/24	MATURITY	I 50,000,000	150,000,000	0	150,000,000	0
HSBC TRIPARTY	11/05/24	11/05/24	11/05/24	MATURITY	100,000,000	100,000,000	0	100,000,000	0
BANK OF AMERICA TRIPARTY	11/05/24	11/05/24	11/05/24	MATURITY	1,495,000,000	1,495,000,000	0	I,495,000,000	0
MIZUHO TRIPARTY	11/06/24	11/06/24	11/06/24	MATURITY	150,000,000	150,000,000	0	150,000,000	0
HSBC TRIPARTY	11/06/24	11/06/24	11/06/24	MATURITY	100,000,000	100,000,000	0	100,000,000	0
BANK OF AMERICA TRIPARTY	11/06/24	11/06/24	11/06/24	MATURITY	1,335,000,000	1,335,000,000	0	1,335,000,000	0
MIZUHOTRIPARTY	11/07/24	11/07/24	11/07/24	MATURITY	150,000,000	150,000,000	0	150,000,000	0
HSBC TRIPARTY	11/07/24	11/07/24	11/07/24	MATURITY	100,000,000	100,000,000	0	100,000,000	0
BANK OF AMERICA TRIPARTY	11/07/24	11/07/24	11/07/24	MATURITY	1,829,000,000	1,829,000,000	0	1,829,000,000	0
MIZUHOTRIPARTY	11/08/24	11/08/24	11/08/24	MATURITY	150,000,000	150,000,000	0	150,000,000	0
HSBC TRIPARTY	11/08/24	11/08/24	11/08/24	MATURITY	100,000,000	100,000,000	0	100,000,000	0
BANK OF AMERICA TRIPARTY	11/08/24	11/08/24	11/08/24	MATURITY	1,347,000,000	1,347,000,000	0	1,347,000,000	0
MIZUHO TRIPARTY	11/12/24	11/12/24	11/12/24	MATURITY	150,000,000	150,000,000	0	150,000,000	0
HSBC TRIPARTY	11/12/24	11/12/24	11/12/24	MATURITY	100,000,000	100,000,000	0	100,000,000	0
BANK OF AMERICA TRIPARTY	11/12/24	11/12/24	11/12/24	MATURITY	1,761,000,000	1,761,000,000	0	1,761,000,000	0
MIZUHOTRIPARTY	11/13/24	11/13/24	11/13/24	MATURITY	150,000,000	150,000,000	0	150,000,000	0
HSBC TRIPARTY	11/13/24	11/13/24	11/13/24	MATURITY	100,000,000	100,000,000	0	100,000,000	0
BANK OF AMERICA TRIPARTY	11/13/24	11/13/24	11/13/24	MATURITY	1,975,000,000	1,975,000,000	0	1,975,000,000	0
MIZUHOTRIPARTY	11/14/24	11/14/24	11/14/24	MATURITY	150,000,000	150,000,000	0	150,000,000	0
HSBC TRIPARTY	11/14/24	11/14/24	11/14/24	MATURITY	100,000,000	100,000,000	0	100,000,000	0
BANK OF AMERICA TRIPARTY	11/14/24	11/14/24	11/14/24	MATURITY	1,641,000,000	1,641,000,000	0	1,641,000,000	0
MIZUHO TRIPARTY	11/15/24	11/15/24	11/15/24	MATURITY	150,000,000	150,000,000	0	150,000,000	0
HSBC TRIPARTY	11/15/24	11/15/24	11/15/24	MATURITY	100,000,000	100,000,000	0	100,000,000	0
BANK OF AMERICA TRIPARTY	11/15/24	11/15/24	11/15/24	MATURITY	2,193,000,000	2,193,000,000	0	2,193,000,000	0
MIZUHOTRIPARTY	11/18/24	11/18/24	11/18/24	MATURITY	150,000,000	150,000,000	0	150,000,000	0
HSBC TRIPARTY	11/18/24	11/18/24	11/18/24	MATURITY	100,000,000	100,000,000	0	100,000,000	0
BANK OF AMERICA TRIPARTY	11/18/24	11/18/24	11/18/24	MATURITY	2,121,000,000	2,121,000,000	0	2,121,000,000	0
MIZUHOTRIPARTY	11/19/24	11/19/24	11/19/24	MATURITY	150,000,000	150,000,000	0	150,000,000	0
HSBC TRIPARTY	11/19/24	11/19/24	11/19/24	MATURITY	100,000,000	100,000,000	0	100,000,000	0
BANK OF AMERICA TRIPARTY	11/19/24	11/19/24	11/19/24	MATURITY	1,522,000,000	1,522,000,000	0	1,522,000,000	0
MIZUHOTRIPARTY	11/20/24	11/20/24	11/20/24	MATURITY	150,000,000	150,000,000	0	150,000,000	0
HSBC TRIPARTY	11/20/24	11/20/24	11/20/24	MATURITY	100,000,000	100,000,000	0	100,000,000	0
BANK OF AMERICA TRIPARTY	11/20/24	11/20/24	11/20/24	MATURITY	I,864,000,000	1,864,000,000	0	1,864,000,000	0
MIZUHOTRIPARTY	11/21/24	11/21/24	11/21/24	MATURITY	150,000,000	150,000,000	0	150,000,000	0
HSBC TRIPARTY	11/21/24	11/21/24	11/21/24	MATURITY	100,000,000	100,000,000	0	100,000,000	0
BANK OF AMERICA TRIPARTY	11/21/24	11/21/24	11/21/24	MATURITY	2,004,000,000	2,004,000,000	0	2,004,000,000	0
MIZUHO TRIPARTY	11/22/24	11/22/24	11/22/24	MATURITY	150,000,000	150,000,000	0	150,000,000	0
HSBC TRIPARTY	11/22/24	11/22/24	11/22/24	MATURITY	100,000,000	100,000,000	0	100,000,000	0
BANK OF AMERICA TRIPARTY	11/22/24	11/22/24	11/22/24	MATURITY	2,008,000,000	2,008,000,000	0	2,008,000,000	0
MIZUHOTRIPARTY	11/25/24	11/22/24	11/22/24	MATURITY	150,000,000	150,000,000	0	150,000,000	0
	11/23/24	11/23/27	11/25/24	- A OKI I	130,000,000	130,000,000	0	130,000,000	0



Description	Maturity Date	Trade Date	Settle Date	event type	Par or	Principal	Traded Interest	Settlement Amount	Realized Gain(Loss)
					Shares				
BANK OF AMERICA TRIPARTY	11/25/24	11/25/24	I I/25/24	MATURITY	1,389,000,000	1,389,000,000	0	1,389,000,000	0
MIZUHO TRIPARTY	11/26/24	11/26/24	11/26/24	MATURITY	150,000,000	150,000,000	0	150,000,000	0
HSBC TRIPARTY	11/26/24	11/26/24	11/26/24	MATURITY	100,000,000	100,000,000	0	100,000,000	0
BANK OF AMERICA TRIPARTY	11/26/24	11/26/24	11/26/24	MATURITY	1,806,000,000	1,806,000,000	0	I,806,000,000	0
MIZUHO BANK, LTD., CANADA BRANCH	11/07/24	11/07/24	I I/07/24	MATURITY	1,175,000,000	1,175,000,000	0	1,175,000,000	0
MIZUHO BANK, LTD., CANADA BRANCH	11/08/24	11/08/24	11/08/24	MATURITY	1,175,000,000	1,175,000,000	0	1,175,000,000	0
NORDEA BANK ABP	11/08/24	11/08/24	11/08/24	MATURITY	500,000,000	500,000,000	0	500,000,000	0
MIZUHO BANK, LTD., CANADA BRANCH	11/12/24	11/12/24	11/12/24	MATURITY	1,100,000,000	1,100,000,000	0	1,100,000,000	0
ABN AMRO BANK N.V.	11/18/24	11/18/24	11/18/24	MATURITY	1,200,000,000	1,200,000,000	0	1,200,000,000	0
RABOBANK NEW YORK	11/19/24	11/19/24	11/19/24	MATURITY	515,000,000	515,000,000	0	515,000,000	0
MIZUHO BANK, LTD., CANADA BRANCH	11/13/24	11/13/24	11/13/24	MATURITY	I,000,000,000	1,000,000,000	0	1,000,000,000	0
RABOBANK NEW YORK	11/20/24	11/20/24	11/20/24	MATURITY	695,000,000	695,000,000	0	695,000,000	0
AUSTRALIA AND NEW ZEALAND BANKING GROUP LIMITED	11/20/24	11/20/24	11/20/24	MATURITY	1,200,000,000	1,200,000,000	0	I,200,000,000	0
MIZUHO BANK, LTD., CANADA BRANCH	11/14/24	11/14/24	11/14/24	MATURITY	1,175,000,000	1,175,000,000	0	1,175,000,000	0
MIZUHO BANK, LTD., CANADA BRANCH	11/15/24	11/15/24	11/15/24	MATURITY	800,000,000	800,000,000	0	800,000,000	0
MIZUHO BANK, LTD., CANADA BRANCH	11/18/24	11/18/24	11/18/24	MATURITY	I,000,000,000	1,000,000,000	0	1,000,000,000	0
ABN AMRO BANK N.V.	11/25/24	11/25/24	11/25/24	MATURITY	1,200,000,000	1,200,000,000	0	1,200,000,000	0
MIZUHO BANK, LTD., CANADA BRANCH	11/19/24	11/19/24	11/19/24	MATURITY	1,175,000,000	1,175,000,000	0	1,175,000,000	0
RABOBANK NEW YORK	11/26/24	11/26/24	I I/26/24	MATURITY	515,000,000	515,000,000	0	515,000,000	0
MIZUHO BANK, LTD., CANADA BRANCH	11/20/24	11/20/24	I I/20/24	MATURITY	1,175,000,000	1,175,000,000	0	1,175,000,000	0
NORDEA BANK ABP	11/20/24	11/20/24	I I/20/24	MATURITY	400,000,000	400,000,000	0	400,000,000	0
NORDEA BANK ABP	11/21/24	11/21/24	11/21/24	MATURITY	500,000,000	500,000,000	0	500,000,000	0
MIZUHO BANK, LTD., CANADA BRANCH	11/21/24	11/21/24	11/21/24	MATURITY	1,175,000,000	1,175,000,000	0	1,175,000,000	0
DNB BANK ASA NEW YORK	11/22/24	11/22/24	11/22/24	MATURITY	I,000,000,000	1,000,000,000	0	1,000,000,000	0
MIZUHO BANK, LTD., CANADA BRANCH	11/22/24	11/22/24	I I/22/24	MATURITY	1,000,000,000	1,000,000,000	0	1,000,000,000	0
DNB BANK ASA NEW YORK	11/25/24	11/25/24	11/25/24	MATURITY	700,000,000	700,000,000	0	700,000,000	0
MIZUHO BANK, LTD., CANADA BRANCH	11/25/24	11/25/24	/25/24	MATURITY	1,205,000,000	1,205,000,000	0	1,205,000,000	0
DNB BANK ASA NEW YORK	11/26/24	11/26/24	11/26/24	MATURITY	I,000,000,000	1,000,000,000	0	1,000,000,000	0
MIZUHO BANK, LTD., CANADA BRANCH	11/26/24	11/26/24	I I/26/24	MATURITY	1,200,000,000	1,200,000,000	0	1,200,000,000	0
ABN AMRO BANK N.V.	11/04/24	11/04/24	11/04/24	MATURITY	1,225,000,000	1,225,000,000	0	1,225,000,000	0
RABOBANK NEW YORK	11/05/24	11/05/24	I I/05/24	MATURITY	535,000,000	535,000,000	0	535,000,000	0
AUSTRALIA AND NEW ZEALAND BANKING GROUP LTD.	11/06/24	11/06/24	11/06/24	MATURITY	1,225,000,000	1,225,000,000	0	1,225,000,000	0
RABOBANK NEW YORK	11/06/24	11/06/24	I I/06/24	MATURITY	700,000,000	700,000,000	0	700,000,000	0
MIZUHO BANK, LTD., CANADA BRANCH	11/01/24	11/01/24	11/01/24	MATURITY	I,000,000,000	1,000,000,000	0	1,000,000,000	0
NORDEA BANK ABP	11/01/24	11/01/24	11/01/24	MATURITY	500,000,000	500,000,000	0	500,000,000	0
MIZUHO BANK, LTD., CANADA BRANCH	11/04/24	11/04/24	I I/04/24	MATURITY	1,100,000,000	1,100,000,000	0	1,100,000,000	0
NORDEA BANK ABP	11/04/24	11/04/24	I I/04/24	MATURITY	500,000,000	500,000,000	0	500,000,000	0
ABN AMRO BANK N.V.	11/12/24	11/12/24	11/12/24	MATURITY	1,200,000,000	1,200,000,000	0	1,200,000,000	0
MIZUHO BANK, LTD., CANADA BRANCH	11/05/24	I I/05/24	I I/05/24	MATURITY	1,175,000,000	1,175,000,000	0	1,175,000,000	0
RABOBANK NEW YORK	11/12/24	11/12/24	11/12/24	MATURITY	500,000,000	500,000,000	0	500,000,000	0
MIZUHO BANK, LTD., CANADA BRANCH	11/06/24	11/06/24	I I/06/24	MATURITY	1,175,000,000	1,175,000,000	0	1,175,000,000	0
RABOBANK NEW YORK	11/13/24	11/13/24	11/13/24	MATURITY	700,000,000	700,000,000	0	700,000,000	0
AUSTRALIA AND NEW ZEALAND BANKING GROUP LTD.	11/13/24	11/13/24	11/13/24	MATURITY	I,200,000,000	1,200,000,000	0	1,200,000,000	0



Description	Maturity Date	Trade Date	Settle Date	event type	Par or Shares	Principal	Traded Interest	Settlement Amount	Realized Gain(Loss)
ARIFL 2024-A A I	03/14/25	11/15/24	11/15/24	PAY- DOWN	3,155,270	3,155,270	0	3,155,270	0
EFF 2024-3 A1	07/21/25	I I/20/24	11/20/24	PAY- DOWN	2,004,887	2,004,887	0	2,004,887	0
GALC 2024-1 A1	02/18/25	11/15/24	11/15/24	PAY- DOWN	3,482,030	3,482,030	0	3,482,030	0
WLAKE 2024-2A A I	06/16/25	11/15/24	11/15/24	PAY- DOWN	12,843,832	12,843,832	0	12,843,832	0
WLAKE 2024-3A A I	10/15/25	11/15/24	11/15/24	PAY- DOWN	6,345,093	6,345,093	0	6,345,093	0
					27,831,112	27,831,112	0	27,831,112	0
DREYFUS GOVT CASH MGMT FUND	02/01/27	11/01/24	11/01/24	SELL	6,893,039	6,893,039	0	6,893,039	0
DREYFUS GOVT CASH MGMT FUND	02/01/27	11/07/24	I I/07/24	SELL	5,244,410	5,244,410	0	5,244,410	0
DREYFUS GOVT CASH MGMT FUND	02/01/27	11/13/24	11/13/24	SELL	7,600,265	7,600,265	0	7,600,265	0
DREYFUS GOVT CASH MGMT FUND	02/01/27	11/18/24	11/18/24	SELL	3,121,417	3,121,417	0	3,121,417	0
DREYFUS GOVT CASH MGMT FUND	02/01/27	11/21/24	11/21/24	SELL	2,314,792	2,314,792	0	2,314,792	0
DREYFUS GOVT CASH MGMT FUND	02/01/27	11/22/24	11/22/24	SELL	161,154	161,154	0	161,154	0
DREYFUS GOVT CASH MGMT FUND	02/01/27	I I/25/24	11/25/24	SELL	2,363,669	2,363,669	0	2,363,669	0
					27,698,747	27,698,747	0	27,698,747	0



1801 Hermitage Boulevard, Suite 100 Tallahassee, Florida 32308 (850) 488-4406

https://prime.sbafla.com

Our Mission

Our mission is to provide superior investment management and trust services by proactively and comprehensively managing risk and adhering to the highest ethical, fiduciary, and professional standards.

Federated Hermes