

MONTHLY SUMMARY REPORT

State Board of Administration of Florida

July 2024



CONTENTS

- **3** INTRODUCTION
- 3 DISCLOSURE OF MATERIAL IMPACTS
- 3 FACTS-AT-A-GLANCE
- 4 Porfolio Manager Commentary
- 5 PORTFOLIO COMPOSITION
- 6 FUND PERFORMANCE
- 7 PRIME Account Summary
- 8 INVENTORY OF HOLDINGS
- 14 PARTICIPANT CONCENTRATION
- 15 COMPLIANCE
- 16 TRADE ACTIVITY

Past performance is no guarantee of future results.

Views are as of the issue date and are subject to change based on market conditions and other factors. These views should not be construed as a recommendation for any specific security.

An investment in Florida PRIME is neither insured nor guaranteed by the Federal Deposit Insurance Corporation or any other government agency.

Although money market funds seek to preserve the value of your investment at \$1.00 per share, it is possible to lose money by investing in this fund.



INTRODUCTION

This report is prepared for stakeholders in Florida PRIME in accordance with Section 218.409(6)(a), Florida Statutes. The statute requires:

(1) Reporting of any material impacts on the funds and any actions or escalations taken by staff to address such impacts;

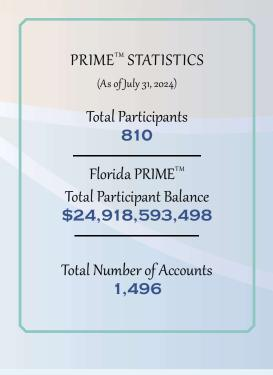
(2) Presentation of a management summary that provides an analysis of the status of the current investment portfolio and the individual transactions executed over the last month; and

(3) Preparation of the management summary "in a manner that will allow anyone to ascertain whether the investment activities during the reporting period have conformed to investment policies."

This report, which covers the period from July 1, 2024, through July 31, 2024, has been prepared by the SBA with input from Federated Hermes ("Federated"), investment advisor for Florida PRIME in a format intended to comply with the statute.

DISCLOSURE OF MATERIAL IMPACTS

During the reporting period, Florida PRIME was in material compliance with investment policy. There were no developments that had a material impact on the liquidity or operation of Florida PRIME. Details are available in the PRIME policy compliance table. This report also includes details on market conditions; fees; fund holdings, transactions and performance; and client composition.



FACTS-AT-A-GLANCE PRIME is an exclusive service for Florida governmental organizations, providing a cost-effective investment vehicle for their surplus funds. Florida PRIME, the Local Government Surplus Funds Trust Fund, is utilized by hundreds of governmental investors including state agencies, state universities and colleges, counties, cities, special districts, school boards, and other direct support organizations of the State of Florida.

Florida PRIME is a government investment pool that offers management by an industry leader in professional money management, conservative investment policies, an extensive governance framework, a Standard & Poor's "AAAm" rating, full transparency, and best-in-class financial reporting.



PORTFOLIO MANAGER COMMENTARY

One way Federal Reserve leaders stay on message is to repeat words. Chair Jerome Powell certainly does, though sometimes the soundbites come back to haunt him—remember "transitory"? In the last few Federal Open Market Committee meetings, he struck a cadence with "confidence"; at the late July post-meeting press conference, it was "balance."

The reference was twofold, and amounted to the main news because the Fed, as expected, did not cut rates. The first, related to the Fed's dual mandate, came in his opening remarks: "As the labor market has cooled and inflation has declined, the risks to achieving our employment and inflation goals continue to move into better balance." In other words, further weakening in U.S. employment is now as important to policy decisions as inflation, which has long been the reason for the tightening cycle.

But Powell also invoked the concept of balance to explain the importance of timing, saying the risks of easing too soon or too late are now essentially symmetrical. Either misstep could damage the economy, respectively sending it into a recession or into a trap in which inflation reaccelerates.

The stakes are high, enough so that it appears the Fed isn't going to conform to the conventional wisdom that it doesn't make major policy decisions close to a presidential election to avoid the appearance of political motivation. Powell basically said that if economic reports call for a rate cut in September, they will enact one. In fact, not moving might seem politically motivated. This puts a great deal of weight on his keynote address at the Fed's annual monetary policy symposium in Jackson Hole, Wyo., later this month.

Not that the fed funds futures market will care. After

more-or-less aligning themselves with the Fed's rate projections over the last several months, traders are now expecting cuts in each of the three remaining meetings this year. They have again become so dovish we should call them by the bird's scientific name, Columbidae Streptopelia risoria. In contrast, we are sticking to our call of only two quarter-point eases this year, with the first likely to come in September.

While monetary policy invites debate and bets, U.S. Treasury Department market action usually doesn't—it comes down to issuance. Its quarterly refunding announcement in May included an estimate of third-quarter borrowing needs. But in late July, it revised that number down by more than \$100 billion, reflecting the slower pace of Treasuries rolling off the Fed's balance sheet. In other news, the Department's recently initiated "buyback" program seems to be going well. The announced plans to engage in "cash-management" buybacks are in addition to the liquidity support ones already underway. These cashmanagement buybacks may help to smooth Treasury bill issuance over the September corporate tax date.

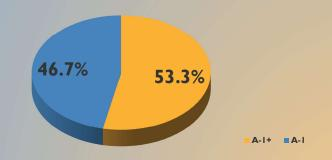
With the continuation of the summer outflow season, assets of the Pool declined by \$500 million in July, taking total assets under management to \$24.90 billion. The Pool's manager shortened the portfolio's Weighted Average Maturity (WAM) by two days to end at 45 days and maintained its Weighted Average Life (WAL) at 83 days. The yield of the portfolio declined by I basis point to end at 5.54%.

In the month, the Pool manager bought instruments all along the money market yield curve, focusing on asset-backed securities and commercial paper, both fixed and variable rate. At the end of the month, yields on I-, 3-, 6- and I2-month U.S. Treasuries were 5.37%, 5.27%, 5.09% and 4.75%, respectively.

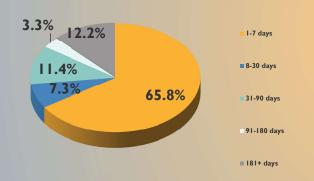


PORTFOLIO COMPOSITION FOR JULY 2024

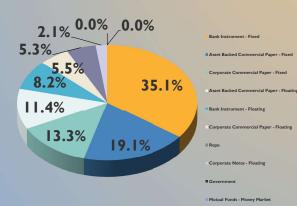
CREDIT QUALITY COMPOSITION



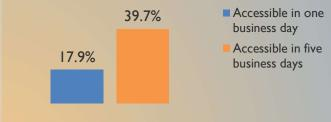
EFFECTIVE MATURITY SCHEDULE



PORTFOLIO COMPOSITION



HIGHLY LIQUID HOLDINGS



TOP HOLDINGS & AVG. MATURITY

١.	ABN Amro Bank NV	5.0%					
2.	Mizuho Financial Group, Inc.	5.0%					
3.	Australia & New Zealand Banking Group Ltd.	5.0%					
4.	Cooperatieve Rabobank UA	5.0%					
5.	Credit Agricole Group	5.0%					
6.	Bank of Montreal	4.9%					
7.	Mitsubishi UFJ Financial Group, Inc.	4.5%					
8.	Toronto Dominion Bank	4.5%					
9.	National Bank of Canada	4.4%					
10.	Sumitomo Mitsui Trust Holdings, Inc.	3.5%					
SEC	Weighted Average Maturity (WAM)						
45 C	Days						
Wei	Weighted Average Life (Spread WAL)						
83 D	83 Days						

Percentages based on total value of investments



FUND PERFORMANCE THROUGH JULY 2024

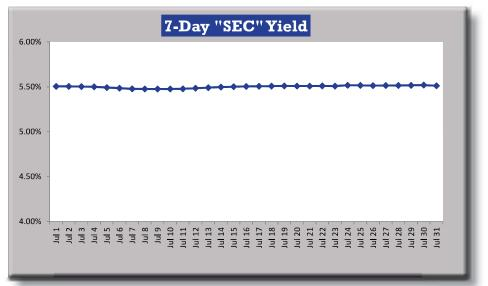
		Florida PRIME P	erformance Data
	Annualized Net Participant Yield ¹	Net-of-Fee Benchmark ²	Above (Below) Benchmark
One Month	5.63%	5.26%	0.37%
Three Months	5.63%	5.29%	0.34%
One Year	5.70%	5.35%	0.35%
Three Years	3.48%	3.17%	0.32%
Five Years	2.42%	2.18%	0.24%
Ten Years	1.80%	1.55%	0.25%
Since 1/96	2.56%	2.33%	0.22%

Note: Net asset value at month end: \$24,923.2 million, which includes investments at market value, plus all cash, accrued interest receivable and payables., ¹Net of fees. Participant yield is calculated on a 365-day basis and includes adjustments for expenses and other accounting items to reflect realized earnings by participants. ² ²The net-of-fee benchmark is the S&P AAA/AA Rated GIP All 30-Day Net Index for all time periods.

ABOUT ANNUALIZED YIELDS:

Performance data in the table and chart is annualized, meaning that the amounts are based on yields for the periods indicated, converted to their equivalent if obtained for a 12-month period.

For example, ignoring the effects of compounding, an investment that earns 0.10% over a 1-month period yields 1.20% on an annualized basis. Likewise, an investment that earns a total of 3.60% over three years yields 1.20% on an annualized basis, ignoring compounding.



The 7-Day "SEC" Yield in the chart is calculated in accordance with the yield methodology set forth by SEC Rule 2a-7 for money market funds. The 7-day yield = net income earned over a 7-day period / average units outstanding over the period / 7 times 365. Note that unlike other performance measures, the SEC yield does not include realized gains and losses from sales of securities.



PRIME ACCOUNT SUMMARY FOR JULY 2024

	Summ	ary of Cash Flows
Opening Balance (07/01/24)	\$	25,484,484,623
Participant Deposits		2,028,490,120
Gross Earnings		118,393,094
Participant Withdrawals		(2,712,060,316)
Fees		(714,023)
Closing Balance (07/31/24)	\$	24,918,593,498
Net Change over Month	\$	(565,891,125)

	Detailed Fee Disclosur					
July	Amount	Basis Point Equivalent*				
SBA Client Service, Account Mgt. &						
Fiduciary Oversight Fee	\$ 214,287.10	1.02				
Federated Investment Management Fee	465,192.43	2.22				
BNY Mellon Custodial Fee**	23,199.37	0.11				
Bank of America Transfer Agent Fee	4,795.02	0.02				
S&P Rating Maintenance Fee	2,234.98	0.01				
Audit/External Review Fees	 4,314.41	0.02				
Total Fees	\$ 714,023.31	3.40				

*The basis point equivalent is an annualized rate based on the dollar amount of fees charged for the month times 12, divided by an average of the fund's beginning and ending total value (amortized cost) for the month which w as \$25,201,539,061.

**All custodian banking fees are allocated based on both market value (size) and level of service accurately passing through all charges to pool participants. Charges may fluctuate month-to-month.

The data included in this report is unaudited.



Security Name	Security Classification	Cpn	Maturity	Rate Reset	Par	Current	Amort Cost	Mkt Value (1)	Unrealized
-	-	_	-			Yield	(2)		Gain/Loss
1320 W Jefferson LLC, Sep 01, 2060	VARIABLE RATE DEMAND NOTE	5.45	9/1/2060	8/1/2024	5,500,000	5.53	\$5,500,000	\$5,500,000	\$0
ABN Amro Bank NV, Amsterdam TD	TIME DEPOSIT	5.33	8/1/2024		1,250,000,000	5.42	\$1,250,000,000	\$1,250,000,000	\$0
AJC Capital, LLC, Jan 01, 2042	VARIABLE RATE DEMAND NOTE	5.45	1/1/2042	8/1/2024	5,530,000	5.45	\$5,530,000	\$5,530,000	\$0
ARI Fleet Lease Trust 2024-A, A I, 5.568%, 03/14/2025	ASSET BACKED NOTE	5.57	3/14/2025		I 3,440,567	5.57	\$13,440,567	\$13,441,817	\$1,250
Albion Capital LLC CPABS4-2	COMMERCIAL PAPER - ABS- 4(2)		8/15/2024		25,358,000	5.68	\$25,299,782	\$25,301,050	\$1,268
Anglesea Funding LLC CPABS4-2	COMMERCIAL PAPER - ABS- 4(2)		8/1/2024		280,000,000	5.43	\$280,000,000	\$279,958,532	-\$41,468
Anglesea Funding LLC CPABS4-2	COMMERCIAL PAPER - ABS- 4(2)		8/5/2024		100,000,000	5.42	\$99,925,972	\$99,925,873	-\$99
Anglesea Funding LLC CPABS4-2	COMMERCIAL PAPER - ABS- 4(2)		8/7/2024		100,000,000	5.43	\$99,911,000	\$99,896,167	-\$14,833
Anglesea Funding LLC CPABS4-2	COMMERCIAL PAPER - ABS- 4(2)		9/3/2024		75,000,000	5.49	\$74,619,625	\$74,619,719	\$94
Anglesea Funding LLC CPABS4-2	COMMERCIAL PAPER - ABS- 4(2)		9/9/2024		150,000,000	5.49	\$149,106,667	\$149,105,556	-\$1,111
Anglesea Funding LLC, Aug 30, 2024	VARIABLE RATE COMMERCIAL PAPER-ABS-4(2)	5.49	8/30/2024	8/1/2024	205,000,000	5.57	\$205,000,000	\$205,004,487	\$4,487
Anglesea Funding LLC, Nov 15, 2024	COMMERCIAL PAPER ASSET BACKED CALLABLE	5.57	11/15/2024	8/1/2024	100,000,000	5.65	\$100,000,000	\$100,015,193	\$15,193
Archer I LLC, Jun 01, 2060	VARIABLE RATE DEMAND NOTE	5.45	6/1/2060	8/1/2024	18,000,000	5.53	\$18,000,000	\$18,000,000	\$0
Atlantic Asset Securitization LLC CPABS4-2	COMMERCIAL PAPER - ABS- 4(2)		9/18/2024		80,000,000	5.57	\$79,412,000	\$79,410,512	-\$1,488
Australia & New Zealand Banking Group, Melbourne TD	TIME DEPOSIT	5.33	8/7/2024		1,250,000,000	5.42	\$1,250,000,000	\$1,250,000,000	\$0
BWF Forge TL Properties Owner LLC, May 01, 2059	VARIABLE RATE DEMAND NOTE	5.45	5/1/2059	8/1/2024	28,500,000	5.45	\$28,500,000	\$28,500,000	\$0
Bank of America N.A. CD	CERTIFICATE OF DEPOSIT	5.92	8/9/2024		100,000,000	5.92	\$100,000,000	\$100,006,566	\$6,566
Bank of America N.A. CD	CERTIFICATE OF DEPOSIT	5.18	1/24/2025		114,000,000	5.20	\$114,000,000	\$113,855,569	-\$144,431
Bank of America N.A. CD	CERTIFICATE OF DEPOSIT	5.22	2/5/2025		95,000,000	5.24	\$95,000,000	\$94,902,185	-\$97,815
Bank of America N.A. CD	CERTIFICATE OF DEPOSIT	5.20	2/10/2025		50,000,000	5.22	\$50,000,000	\$49,944,393	-\$55,607
Bank of America N.A. CD	CERTIFICATE OF DEPOSIT	5.48	5/9/2025		42,000,000	5.50	\$42,000,000	\$42,089,165	\$89,165
Bank of America N.A. CD	CERTIFICATE OF DEPOSIT	5.53	5/28/2025		95,000,000	5.55	\$95,000,000	\$95,270,973	\$270,973
Bank of America N.A. Triparty Repo Overnight Fixed	REPO TRIPARTY OVERNIGHT FIXED	5.35	8/1/2024		1,072,000,000	5.42	\$1,072,000,000	\$1,072,000,000	\$0
Bank of America N.A., Jul 31, 2025	VARIABLE RATE CERTIFICATE OF DEPOSIT	5.68	7/31/2025	8/1/2024	100,000,000	5.76	\$100,000,000	\$100,000,000	\$0
Bank of America, N.A. CD	CERTIFICATE OF DEPOSIT	6.00	9/23/2024		50,000,000	5.99	\$50,000,000	\$50,021,958	\$21,958
Bank of Montreal CDYAN	CERTIFICATE OF DEPOSIT - YANKEE	5.50	6/10/2025		100,000,000	5.52	\$100,000,000	\$100,282,821	\$282,821
Bank of Montreal CP4-2	COMMERCIAL PAPER - 4-2		1/27/2025		35,000,000	5.15	\$34,146,000	\$34,104,000	-\$42,000
Bank of Montreal CP4-2	COMMERCIAL PAPER - 4-2		5/2/2025		105,000,000	5.56	\$100,789,063	\$101,043,591	\$254,528
Bank of Montreal CP4-2	COMMERCIAL PAPER - 4-2		5/8/2025		25,000,000	5.52	\$23,983,326	\$24,039,162	\$55,836
Bank of Montreal CP4-2	COMMERCIAL PAPER - 4-2		6/24/2025		150,000,000	5.45	\$142,961,667	\$143,364,924	\$403,257
Bank of Montreal, Jan 06, 2025	VARIABLE RATE CERTIFICATE OF DEPOSIT	5.84	1/6/2025	8/1/2024	165,000,000	5.92	\$165,000,000	\$165,247,639	\$247,639
Bank of Montreal, Jan 06, 2025	VARIABLE RATE CERTIFICATE OF DEPOSIT	5.71	1/6/2025	8/1/2024	135,000,000	5.79	\$135,000,000	\$135,126,183	\$126,183
Bank of Montreal, Jan 06, 2025	VARIABLE RATE COMMERCIAL PAPER - 4-2	5.71	1/6/2025	8/1/2024	175,000,000	5.79	\$175,000,000	\$175,164,126	\$164,126
Bank of Montreal, Mar 07, 2025	VARIABLE RATE COMMERCIAL PAPER - 4-2	5.63	3/7/2025	8/1/2024	100,000,000	5.71	\$100,000,000	\$100,038,785	\$38,785
Bank of Montreal, Mar 12, 2025	VARIABLE RATE COMMERCIAL PAPER - 4-2	5.63	3/12/2025	8/1/2024	200,000,000	5.71	\$200,000,000	\$200,081,304	\$81,304
Bank of Montreal, Sep 16, 2024	VARIABLE RATE COMMERCIAL PAPER - 4-2	5.90	9/16/2024	8/1/2024	40,200,000	5.98	\$40,200,000	\$40,221,809	\$21,809
Bank of New York Mellon Corp. CP4-2	COMMERCIAL PAPER - 4-2		8/19/2024		300,000,000	5.48	\$299,151,333	\$299,156,082	\$4,749
Bank of Nova Scotia, Toronto CDYAN	CERTIFICATE OF DEPOSIT - YANKEE	6.00	10/18/2024		52,000,000	5.99	\$52,000,000	\$52,039,937	\$39,937
Bank of Nova Scotia, Toronto, Jan 03, 2025	VARIABLE RATE CERTIFICATE OF DEPOSIT	5.71	1/3/2025	8/1/2024	170,000,000	5.79	\$170,000,000	\$170,139,633	\$139,633
Barton Capital S.A. CPABS4-2	COMMERCIAL PAPER - ABS- 4(2)		8/1/2024		125,000,000	5.46	\$124,981,424	\$124,981,488	\$64
Barton Capital S.A. CPABS4-2	COMMERCIAL PAPER - ABS- 4(2)		8/7/2024		50,000,000	5.47	\$49,947,889	\$49,948,084	\$195
Barton Capital S.A. CPABS4-2	COMMERCIAL PAPER - ABS- 4(2)		8/7/2024		30,000,000	5.47	\$29,968,733	\$29,968,850	\$117

See notes at end of table.



Security Name	Security Classification	Cpn	Maturity	Rate Reset	Par	Current Yield	Amort Cost (2)	Mkt Value (1)	Unrealized Gain/Loss
Barton Capital S.A. CPABS4-2	COMMERCIAL PAPER - ABS- 4(2)		8/7/2024		20,000,000	5.49	\$19,979,117	\$19,979,233	\$117
Barton Capital S.A. CPABS4-2	COMMERCIAL PAPER - ABS- 4(2)		8/15/2024		72,368,000	5.47	\$72,206,378	\$72,206,679	\$301
Barton Capital S.A. CPABS4-2	COMMERCIAL PAPER - ABS- 4(2)		8/19/2024		125,000,000	5.48	\$124,646,389	\$124,645,378	-\$1,011
Barton Capital S.A. CPABS4-2	COMMERCIAL PAPER - ABS- 4(2)		8/22/2024		25,000,000	5.48	\$24,918,111	\$24,917,663	-\$448
Barton Capital S.A. CPABS4-2	COMMERCIAL PAPER - ABS- 4(2)		8/23/2024		14,750,000	5.50	\$14,699,395	\$14,699,200	-\$195
Barton Capital S.A. CPABS4-2	COMMERCIAL PAPER - ABS- 4(2)		8/23/2024		50,000,000	5.54	\$49,827,500	\$49,827,798	\$298
Barton Capital S.A. CPABS4-2	COMMERCIAL PAPER - ABS- 4(2)		8/26/2024		50,000,000	5.48	\$49,806,444	\$49,805,193	-\$1,252
Barton Capital S.A. CPABS4-2	COMMERCIAL PAPER - ABS- 4(2)		8/28/2024		20,000,000	5.48	\$19,916,622	\$19,916,041	-\$581
Bedford Row Funding Corp., Dec 12, 2024	VARIABLE RATE COMMERCIAL PAPER-ABS-4(2)	5.56	12/12/2024	8/1/2024	100,000,000	5.64	\$100,000,000	\$100,014,382	\$14,382
Bedford Row Funding Corp., Jan 08, 2025	VARIABLE RATE COMMERCIAL PAPER-ABS-4(2)	5.56	1/8/2025	8/1/2024	50,000,000	5.64	\$50,000,000	\$50,005,556	\$5,556
Bedford Row Funding Corp., Jan 16, 2025	VARIABLE RATE COMMERCIAL PAPER-ABS-4(2)	5.56	1/16/2025	8/1/2024	75,000,000	5.64	\$75,000,000	\$75,004,071	\$4,071
Bedford Row Funding Corp., Oct 16, 2024	VARIABLE RATE COMMERCIAL PAPER-ABS-4(2)	5.62	10/16/2024	8/1/2024	80,000,000	5.70	\$80,000,000	\$80,024,968	\$24,968
Bedford Row Funding Corp., Sep 23, 2024	VARIABLE RATE COMMERCIAL PAPER-ABS-4(2)	5.53	9/23/2024	8/1/2024	100,000,000	5.61	\$100,000,000	\$100,009,013	\$9,013
Bennington Stark Capital Co., LLC CPABS4-2	COMMERCIAL PAPER - ABS- 4(2)		8/5/2024		30,093,000	5.44	\$30,070,639	\$30,070,603	-\$36
Bennington Stark Capital Co., LLC, Sep 06, 2024	VARIABLE RATE COMMERCIAL PAPER-ABS-4(2)	5.51	9/6/2024	8/1/2024	110,000,000	5.59	\$110,000,000	\$110,001,464	\$1,464
Bennington Stark Capital Co., LLC, Sep 13, 2024	COMMERCIAL PAPER ASSET BACKED CALLABLE	5.51	9/13/2024	8/1/2024	40,000,000	5.59	\$40,000,000	\$40,000,464	\$464
CIESCO, LLC CPABS4-2	COMMERCIAL PAPER - ABS- 4(2)		10/7/2024		10,000,000	5.55	\$9,899,700	\$9,898,907	-\$793
CRC Funding, LLC CPABS4-2	COMMERCIAL PAPER - ABS- 4(2)		8/7/2024		80,000,000	5.42	\$79,917,089	\$79,916,934	-\$155
Canadian Imperial Bank of Commerce CDYAN	CERTIFICATE OF DEPOSIT - YANKEE	5.53	4/10/2025		150,000,000	5.55	\$150,000,000	\$150,292,730	\$292,730
Canadian Imperial Bank of Commerce CDYAN	CERTIFICATE OF DEPOSIT - YANKEE	5.55	4/17/2025		15,000,000	5.57	\$15,000,000	\$15,033,758	\$33,758
Canadian Imperial Bank of Commerce CDYAN	CERTIFICATE OF DEPOSIT - YANKEE	5.50	5/23/2025		100,000,000	5.52	\$100,000,000	\$100,265,948	\$265,948
Canadian Imperial Bank of Commerce CDYAN	CERTIFICATE OF DEPOSIT - YANKEE	6.00	10/17/2024		25,000,000	5.99	\$25,000,000	\$25,019,642	\$19,642
Canadian Imperial Bank of Commerce CP4-2	COMMERCIAL PAPER - 4-2		2/4/2025		50,000,000	5.20	\$48,715,333	\$48,669,187	-\$46,147
Canadian Imperial Bank of Commerce CP4-2	COMMERCIAL PAPER - 4-2		5/22/2025		200,000,000	5.52	\$191,462,208	\$191,979,278	\$517,070
Canadian Imperial Bank of Commerce, Jan 03, 2025	VARIABLE RATE CERTIFICATE OF DEPOSIT	5.84	1/3/2025	8/1/2024	110,000,000	5.92	\$110,000,000	\$110,175,439	\$175,439
Chariot Funding LLC CPABS4-2	COMMERCIAL PAPER - ABS- 4(2)		8/6/2024		66,000,000	5.48	\$65,941,040	\$65,941,276	\$236
Chariot Funding LLC CPABS4-2	COMMERCIAL PAPER - ABS- 4(2)		8/20/2024		80,000,000	5.48	\$79,761,778	\$79,761,926	\$148
Chariot Funding LLC CPABS4-2	COMMERCIAL PAPER - ABS- 4(2)		9/30/2024		89,100,000	5.56	\$88,287,755	\$88,286,546	-\$1,208
Chariot Funding LLC, Dec 03, 2024	COMMERCIAL PAPER ASSET BACKED CALLABLE	5.63	12/3/2024	8/1/2024	95,000,000	5.71	\$95,000,000	\$95,025,340	\$25,340
Chariot Funding LLC, Dec 16, 2024	COMMERCIAL PAPER ASSET BACKED CALLABLE	5.63	12/16/2024	8/1/2024	35,000,000	5.71	\$35,000,000	\$35,009,582	\$9,582
Chariot Funding LLC, Dec 17, 2024	COMMERCIAL PAPER ASSET BACKED CALLABLE	5.63	12/17/2024	8/1/2024	50,000,000	5.71	\$50,000,000	\$50,013,728	\$13,728
Chariot Funding LLC, Mar 04, 2025	COMMERCIAL PAPER ASSET BACKED CALLABLE	5.65	3/4/2025	8/1/2024	125,000,000	5.73	\$125,000,000	\$125,007,061	\$7,061
Chariot Funding LLC, Mar 14, 2025	COMMERCIAL PAPER ASSET BACKED CALLABLE	5.65	3/14/2025	8/1/2024	35,000,000	5.73	\$35,000,000	\$35,002,694	\$2,694
Chariot Funding LLC, Mar 24, 2025	COMMERCIAL PAPER ASSET BACKED CALLABLE	5.65	3/24/2025	8/1/2024	I 30,000,000	5.73	\$130,000,000	\$130,007,848	\$7,848
Chesham Finance LLC Series III CPABS4-2	COMMERCIAL PAPER - ABS- 4(2)		8/5/2024		150,000,000	5.43	\$149,888,750	\$149,888,810	\$59
Chesham Finance LLC Series IV CPABS4-2	COMMERCIAL PAPER - ABS- 4(2)		8/7/2024		200,000,000	5.43	\$199,792,333	\$199,792,334	\$1
Chesham Finance LLC Series VII CPABS4-2	COMMERCIAL PAPER - ABS- 4(2)		8/12/2024		42,000,000	5.47	\$41,924,960	\$41,925,153	\$193



Security Name	Security Classification	Cpn	Maturity	Rate Reset	Par	Current Yield	Amort Cost (2)	Mkt Value (1)	Unrealized Gain/Loss
Citibank N.A., New York, Jan 10, 2025	VARIABLE RATE CERTIFICATE OF DEPOSIT	5.71	1/10/2025	8/1/2024	220,000,000	5.79	\$220,000,000	\$220,186,965	\$186,965
Citibank N.A., New York, Oct 28, 2024	VARIABLE RATE CERTIFICATE OF DEPOSIT	5.93	10/28/2024	8/1/2024	100,000,000	6.01	\$100,000,000	\$100,103,169	\$103,169
Citibank NA. New York CD	CERTIFICATE OF DEPOSIT	6.01	9/18/2024		130.000.000	6.00	\$130,000,000	\$130,052,248	\$52,248
City Furniture, Inc., Aug 01, 2044	VARIABLE RATE DEMAND NOTE	5.48	8/1/2044	8/1/2024	77,000,000	5.48	\$77,000,000	\$77,000,000	\$0
Collateralized Commercial Paper FLEX Co., LLC, Nov 04, 2024	COMMERCIAL PAPER ASSET BACKED CALLABLE	5.63	11/4/2024	8/1/2024	115,000,000	5.71	\$115,000,000	\$115,006,638	\$6,638
Collateralized Commercial Paper FLEX Co., LLC, Nov 08, 2024	COMMERCIAL PAPER ASSET BACKED CALLABLE	5.63	11/8/2024	8/1/2024	155,000,000	5.71	\$155,000,000	\$155,061,428	\$61,428
Collateralized Commercial Paper FLEX Co., LLC, Nov 12, 2024	COMMERCIAL PAPER ASSET BACKED CALLABLE	5.63	11/12/2024	8/1/2024	75,000,000	5.71	\$75,000,000	\$75,030,263	\$30,263
Collateralized Commercial Paper FLEX Co., LLC, Nov 25, 2024	COMMERCIAL PAPER ASSET BACKED CALLABLE	5.63	11/25/2024	8/1/2024	70,000,000	5.71	\$70,000,000	\$70,022,446	\$22,446
Collateralized Commercial Paper V Co. LLC, Dec 02, 2024	COMMERCIAL PAPER ASSET BACKED CALLABLE	5.63	12/2/2024	8/1/2024	100,000,000	5.71	\$100,000,000	\$100,026,477	\$26,477
Collateralized Commercial Paper V Co. LLC, Nov 20, 2024	COMMERCIAL PAPER ASSET BACKED CALLABLE	5.63	11/20/2024	8/1/2024	20,000,000	5.71	\$20,000,000	\$20,007,167	\$7,167
Collateralized Commercial Paper V Co. LLC, Nov 25, 2024	COMMERCIAL PAPER ASSET BACKED CALLABLE	5.63	11/25/2024	8/1/2024	50,000,000	5.71	\$50,000,000	\$50,002,886	\$2,886
Cooperatieve Rabobank UA TD	TIME DEPOSIT	5.33	8/6/2024		550,000,000	5.42	\$550,000,000	\$550,000,000	\$0
Cooperatieve Rabobank UA TD	TIME DEPOSIT	5.33	8/7/2024		700,000,000	5.42	\$700,000,000	\$700,000,000	\$0
Credit Agricole Corporate and Investment Bank CDYAN	CERTIFICATE OF DEPOSIT - YANKEE	5.32	8/6/2024		1,000,000,000	5.41	\$1,000,000,000	\$1,000,002,010	\$2,010
Credit Agricole Corporate and Investment Bank, Nov 08, 2024	VARIABLE RATE CERTIFICATE OF DEPOSIT	5.58	11/8/2024	8/1/2024	30,000,000	5.56	\$30,008,038	\$30,009,979	\$1,941
DNB Bank ASA CP4-2	COMMERCIAL PAPER - 4-2		8/5/2024		100,000,000	5.37	\$99,926,667	\$99,926,617	-\$50
DNB Bank ASA TD	TIME DEPOSIT	5.32	8/1/2024		300,000,000	5.41	\$300,000,000	\$300,000,000	\$0
Dino P. Kanelos Irrevocable Trust, Sep 01, 2041	VARIABLE RATE DEMAND NOTE	5.45	9/1/2041	8/1/2024	4,515,000	5.45	\$4,515,000	\$4,515,000	\$0
Dreyfus Government Cash Management Fund	OVERNIGHT MUTUAL FUND	5.21	8/1/2024		5,074,167	5.30	\$5,074,167	\$5,074,167	\$0
Enterprise Fleet Financing, LLC 2024-1, A1, 5.548%, 02/20/2025		5.55	2/20/2025		9,057,997	5.55	\$9,057,997	\$9,058,902	\$905
Enterprise Fleet Financing, LLC 2024-3, A1, 5.493%, 07/21/2025		5.49	7/21/2025		20,200,000	5.49	\$20,200,000	\$20,211,112	\$11,112
Fairway Finance Co. LLC, Jan 08, 2025	VARIABLE RATE COMMERCIAL PAPER-ABS-4(2)	5.58	1/8/2025	8/1/2024	60,000,000	5.66	\$60,000,000	\$60,002,186	\$2,186
Gotham Funding Corp. CPABS4-2	COMMERCIAL PAPER - ABS- 4(2)		8/8/2024		50,000,000	5.57	\$49,940,000	\$49,940,653	\$653
Gotham Funding Corp. CPABS4-2	COMMERCIAL PAPER - ABS- 4(2)		9/3/2024		95,000,000	5.57	\$94,516,397	\$94,518,072	\$1,674
Gotham Funding Corp. CPABS4-2	COMMERCIAL PAPER - ABS- 4(2)		10/3/2024		50,000,000	5.56	\$49,520,889	\$49,523,911	\$3,022
Gotham Funding Corp. CPABS4-2	COMMERCIAL PAPER - ABS- 4(2)		10/4/2024		50,000,000	5.56	\$49,513,403	\$49,516,563	\$3,160
Great Bear Funding LLC CPABS4-2	COMMERCIAL PAPER - ABS- 4(2)		8/2/2024		90,000,000	5.43	\$89,973,350	\$89,973,321	-\$29
Great Bear Funding LLC CPABS4-2	COMMERCIAL PAPER - ABS- 4(2)		8/5/2024		50,000,000	5.42	\$49,962,986	\$49,962,887	-\$99
GreatAmerica Leasing Receivables 2024-1, A1, 5.55%, 02/18/2025		5.55	2/18/2025		14,682,306	5.55	\$14,682,306	\$14,683,759	\$1,452
HSBC Securities (USA), Inc. Repo Tri Party Overnight Fixed	FIXED	5.35	8/1/2024		100,000,000	5.42	\$100,000,000	\$100,000,000	\$0
HW Hellman Building, LP, Mar 01, 2062	VARIABLE RATE DEMAND NOTE	5.45	3/1/2062	8/1/2024	50,000,000	5.45	\$50,000,000	\$50,000,000	\$0
Home Depot, Inc. CP4-2	COMMERCIAL PAPER - 4-2		8/20/2024		720,000	5.57	\$717,832	\$717,876	\$44
Home Depot, Inc. CP4-2	COMMERCIAL PAPER - 4-2	F /0	8/26/2024	0/1/2024	30,000,000	5.57	\$29,882,567	\$29,884,950	\$2,383
Jupiter Securitization Co. LLC, Jan 06, 2025	BACKED CALLABLE	5.69	1/6/2025	8/1/2024	75,000,000	5.77	\$75,000,000	\$75,029,280	\$29,280
Jupiter Securitization Co. LLC, Jan 24, 2025	BACKED CALLABLE	5.60	1/24/2025	8/1/2024	100,000,000	5.68	\$100,000,000	\$99,991,426	-\$8,574
Jupiter Securitization Co. LLC, Mar 11, 2025	COMMERCIAL PAPER ASSET BACKED CALLABLE	5.65	3/11/2025	8/1/2024	60,000,000	5.73	\$60,000,000	\$60,006,998	\$6,998
Jupiter Securitization Co. LLC, Nov 06, 2024	COMMERCIAL PAPER ASSET BACKED CALLABLE	5.65	11/6/2024	8/1/2024	16,000,000	5.73	\$16,000,000	\$16,007,453	\$7,453
Jupiter Securitization Company LLC CPABS4-2	COMMERCIAL PAPER - ABS- 4(2)		8/8/2024		110,000,000	5.47	\$109,868,978	\$109,869,437	\$459

See notes at end of table.



Security Name	Security Classification	Cpn	Maturity	Rate Reset	Par	Current Yield	Amort Cost (2)	Mkt Value (1)	Unrealized Gain/Loss
Jupiter Securitization Company LLC CPABS4-2	COMMERCIAL PAPER - ABS- 4(2)		8/14/2024		104,000,000	5.47	\$103,783,218	\$103,783,673	\$455
Jupiter Securitization Company LLC CPABS4-2	COMMERCIAL PAPER - ABS- 4(2)		8/23/2024		132,000,000	5.56	\$131,546,287	\$131,547,917	\$1,630
Jupiter Securitization Company LLC CPABS4-2	COMMERCIAL PAPER - ABS- 4(2)		9/13/2024		53,300,000	5.57	\$52,948,871	\$52,950,478	\$1,607
Jupiter Securitization Company LLC CPABS4-2	COMMERCIAL PAPER - ABS- 4(2)		9/18/2024		85,000,000	5.48	\$84,381,035	\$84,379,453	-\$1,581
LMA-Americas LLC CPABS4-2	COMMERCIAL PAPER - ABS- 4(2)		8/7/2024		23,400,000	5.56	\$23,375,430	\$23,375,612	\$182
LMA-Americas LLC CPABS4-2	COMMERCIAL PAPER - ABS- 4(2)		8/20/2024		25,000,000	5.48	\$24,925,556	\$24,925,463	-\$93
LMA-Americas LLC CPABS4-2	COMMERCIAL PAPER - ABS- 4(2)		9/5/2024		50,000,000	5.56	\$49,737,986	\$49,730,600	-\$7,386
LMA-Americas LLC CPABS4-2	COMMERCIAL PAPER - ABS- 4(2)		9/6/2024		50,000,000	5.56	\$49,730,500	\$49,723,134	-\$7,366
LMA-Americas LLC CPABS4-2	COMMERCIAL PAPER - ABS- 4(2)		9/27/2024		25,000,000	5.59	\$24,781,694	\$24,783,977	\$2,282
LMA-Americas LLC CPABS4-2	COMMERCIAL PAPER - ABS- 4(2)		10/4/2024		40,900,000	5.58	\$40,500,487	\$40,504,548	\$4,062
Longship Funding LLC CPABS4-2	COMMERCIAL PAPER - ABS- 4(2)		8/1/2024		190,000,000	5.42	\$189,971,869	\$189,971,960	\$90
Longship Funding LLC CPABS4-2	COMMERCIAL PAPER - ABS- 4(2)		8/2/2024		40,000,000	5.43	\$39,988,156	\$39,988,187	\$32
MUFG Bank Ltd. CDYAN	CERTIFICATE OF DEPOSIT - YANKEE	5.48	8/5/2024		125,000,000	5.57	\$125,000,000	\$125,000,923	\$923
MUFG Bank Ltd. CP	COMMERCIAL PAPER		11/1/2024		250,000,000	5.50	\$246,557,708	\$246,575,275	\$17,567
MUFG Bank Ltd., Oct 31, 2024	VARIABLE RATE CERTIFICATE OF DEPOSIT	5.48	10/31/2024	8/1/2024	100,000,000	5.56	\$100,000,000	\$99,996,723	-\$3,277
Manhattan Asset Funding Company LLC CPABS4-2	COMMERCIAL PAPER - ABS- 4(2)		8/8/2024		40,000,000	5.57	\$39,952,000	\$39,952,522	\$522
Mizuho Bank Ltd. CDYAN	CERTIFICATE OF DEPOSIT - YANKEE	5.49	8/2/2024		225,000,000	5.58	\$225,000,000	\$225,001,442	\$1,442
Mizuho Bank Ltd., Canada Branch TD	TIME DEPOSIT	5.33	8/1/2024		1,000,000,000	5.42	\$1,000,000,000	\$1,000,000,000	\$0
Mizuho Securities USA, Inc REPO TRIPARTY OVERNIGHT FIXED	REPO TRIPARTY OVERNIGHT FIXED	5.35	8/1/2024		150,000,000	5.42	\$150,000,000	\$150,000,000	\$0
National Australia Bank Ltd., Melbourne CP4-2	COMMERCIAL PAPER - 4-2		2/10/2025		50,000,000	5.16	\$48,682,417	\$48,647,210	-\$35,207
National Australia Bank Ltd., Melbourne, Dec 09, 2024	VARIABLE RATE COMMERCIAL PAPER - 4-2	5.78	12/9/2024	8/1/2024	100,000,000	5.86	\$100,000,000	\$100,097,346	\$97,346
National Australia Bank Ltd., Melbourne, Sep 24, 2024	VARIABLE RATE COMMERCIAL PAPER - 4-2	5.87	9/24/2024	8/1/2024	100,000,000	5.95	\$100,000,000	\$100,064,710	\$64,710
National Bank of Canada, Montreal CP4-2	COMMERCIAL PAPER - 4-2		1/22/2025		30,000,000	5.10	\$29,295,625	\$29,247,014	-\$48,611
National Bank of Canada, Montreal CP4-2	COMMERCIAL PAPER - 4-2		1/27/2025		120,000,000	5.10	\$117,102,000	\$116,904,000	-\$198,000
National Bank of Canada, Montreal CP4-2	COMMERCIAL PAPER - 4-2		1/31/2025		115,000,000	5.08	\$112,172,789	\$111,972,318	-\$200,471
National Bank of Canada, Montreal CP4-2			2/5/2025		65,000,000	5.19	\$63,324,462	\$63,246,009	-\$78,453
National Bank of Canada, Montreal CP4-2	COMMERCIAL PAPER - 4-2		3/18/2025		150,000,000	5.41	\$145,102,917	\$145,154,987	\$52,070
National Bank of Canada, Montreal CP4-2			5/28/2025		90,000,000	5.56	\$86,049,375	\$86,284,431	\$235,056
National Bank of Canada, Montreal CP4-2	COMMERCIAL PAPER - 4-2		2/3/2025		90,000,000	5.19	\$87,704,575	\$87,595,008	-\$109,567
National Bank of Canada, Montreal, Jan 16, 2025	VARIABLE RATE COMMERCIAL PAPER - 4-2	5.70	1/16/2025	8/1/2024	200,000,000	5.78	\$200,000,000	\$200,171,262	\$171,262
National Bank of Canada, Montreal, Jan 17, 2025	VARIABLE RATE COMMERCIAL PAPER - 4-2	5.70	1/17/2025	8/1/2024	100,000,000	5.78	\$100,000,000	\$100,086,288	\$86,288
National Bank of Canada, Montreal, Mar 13, 2025	VARIABLE RATE COMMERCIAL PAPER - 4-2	5.63	3/13/2025	8/1/2024	160,000,000	5.71	\$160,000,000	\$160,057,909	\$57,909
Old Line Funding, LLC, Apr 21, 2025	COMMERCIAL PAPER ASSET BACKED CALLABLE	5.62	4/21/2025	8/1/2024	50,000,000	5.70	\$50,000,000	\$50,000,155	\$155
Old Line Funding, LLC, Apr 28, 2025	COMMERCIAL PAPER ASSET BACKED CALLABLE	5.62	4/28/2025	8/1/2024	100,000,000	5.70	\$100,000,000	\$99,999,292	-\$708
Old Line Funding, LLC, Jan 09, 2025	COMMERCIAL PAPER ASSET BACKED CALLABLE	5.58	1/9/2025	8/1/2024	50,000,000	5.66	\$50,000,000	\$50,001,971	\$1,971
Old Line Funding, LLC, Mar 05, 2025	COMMERCIAL PAPER ASSET BACKED CALLABLE	5.58	3/5/2025	8/1/2024	90,000,000	5.66	\$90,000,000	\$90,003,893	\$3,893
Old Line Funding, LLC, Oct 28, 2024	COMMERCIAL PAPER ASSET BACKED CALLABLE	5.62	10/28/2024	8/1/2024	75,000,000	5.70	\$75,000,000	\$75,022,542	\$22,542
Overbaugh Family (2016) Survivorship Trust, Apr 01, 2042	VARIABLE RATE DEMAND NOTE	5.45	4/1/2042	8/1/2024	7,015,000	5.45	\$7,015,000	\$7,015,000	\$0



Security Name	Security Classification	Cpn	Maturity	Rate Reset	Par	Current Yield	Amort Cost (2)	Mkt Value (1)	Unrealized Gain/Loss
Pennsylvania State Higher Education Assistance Agency, (Taxable Series A), 06/01/2054	MUNICIPAL VARIABLE RATE DEMAND NOTE	5.36	6/1/2054	8/1/2024	36,995,000	5.36	\$36,995,000	\$36,995,000	\$0
Ridgefield Funding Company, LLC Series A CPABS4-2	COMMERCIAL PAPER - ABS- 4(2)		8/9/2024		40,000,000	5.57	\$39,946,000	\$39,946,575	\$575
Royal Bank of Canada CP4-2	COMMERCIAL PAPER - 4-2		10/11/2024		150,000,000	6.00	\$148,302,000	\$148,414,800	\$112,800
Royal Bank of Canada CP4-2	COMMERCIAL PAPER - 4-2		10/16/2024		47,000,000	6.00	\$46,431,013	\$46,470,319	\$39,306
Royal Bank of Canada, Jul 09, 2025	VARIABLE RATE COMMERCIAL PAPER - 4-2	5.68	7/9/2025	8/1/2024	200,000,000	5.76	\$200,000,000	\$199,967,460	-\$32,540
Scheel Investments, LLC, Sep 01, 2041	VARIABLE RATE DEMAND NOTE	5.45	9/1/2041	8/1/2024	6,720,000	5.45	\$6,720,000	\$6,720,000	\$0
Sheffield Receivables Company LLC CPABS4-2	COMMERCIAL PAPER - ABS- 4(2)		8/16/2024		90,000,000	5.56	\$89,784,400	\$89,785,547	\$1,147
Sheffield Receivables Company LLC CPABS4-2	COMMERCIAL PAPER - ABS- 4(2)		8/26/2024		45,000,000	5.48	\$44,825,800	\$44,825,324	-\$476
Sheffield Receivables Company LLC CPABS4-2	COMMERCIAL PAPER - ABS- 4(2)		9/13/2024		188,000,000	5.56	\$186,763,796	\$186,764,868	\$1,073
Sheffield Receivables Company LLC CPABS4-2	COMMERCIAL PAPER - ABS- 4(2)		9/25/2024		105,000,000	5.56	\$104,119,633	\$104,121,485	\$1,852
Sheffield Receivables Company LLC CPABS4-2	COMMERCIAL PAPER - ABS- 4(2)		10/7/2024		115,000,000	5.57	\$113,829,172	\$113,834,240	\$5,068
Sheffield Receivables Company LLC CPABS4-2	COMMERCIAL PAPER - ABS- 4(2)		10/9/2024		100,000,000	5.57	\$98,951,944	\$98,957,130	\$5,186
Sheffield Receivables Company LLC CPABS4-2	COMMERCIAL PAPER - ABS- 4(2)		10/11/2024		50,000,000	5.58	\$49,462,000	\$49,464,000	\$2,000
Sheffield Receivables Company LLC CPABS4-2	COMMERCIAL PAPER - ABS- 4(2)		10/30/2024		90,000,000	5.50	\$88,787,425	\$88,787,956	\$531
Sumitomo Mitsui Trust Bank Ltd. CDYAN	CERTIFICATE OF DEPOSIT - YANKEE	5.42	10/16/2024		190,000,000	5.51	\$190,000,000	\$190,001,265	\$1,265
Sumitomo Mitsui Trust Bank Ltd. ECD(USD)	EURO CERTIFICATE OF DEPOSIT	0.00	8/22/2024		200,000,000	5.59	\$199,337,690	\$199,367,795	\$30,105
Sumitomo Mitsui Trust Bank Ltd. ECD(USD)	EURO CERTIFICATE OF DEPOSIT	5.51	9/13/2024		100,000,000	5.60	\$100,000,000	\$100,004,324	\$4,324
Sumitomo Mitsui Trust Bank Ltd. ECD(USD)	EURO CERTIFICATE OF DEPOSIT	5.52	9/24/2024		100,000,000	5.61	\$100,000,000	\$100,000,000	\$0
Sumitomo Mitsui Trust Bank Ltd., Nov 01, 2024	VARIABLE RATE CERTIFICATE OF DEPOSIT	5.48	11/1/2024	8/1/2024	100,000,000	5.56	\$100,000,000	\$99,998,979	-\$1,021
Sumitomo Mitsui Trust Bank Ltd., Nov 06, 2024	VARIABLE RATE CERTIFICATE OF DEPOSIT	5.48	11/6/2024	8/1/2024	95,000,000	5.56	\$95,000,000	\$94,999,973	-\$27
Sumitomo Mitsui Trust Bank Ltd., Nov 12, 2024	VARIABLE RATE CERTIFICATE OF DEPOSIT	5.48	11/12/2024	8/1/2024	90,000,000	5.56	\$90,000,000	\$89,999,950	-\$50
Taxable Tender Option Bond Trust 2021-MIZ9064TX, (Series 2021-MIZ- 9064TX), 11/01/2056	MUNICIPAL VARIABLE RATE DEMAND NOTE	5.75	11/1/2056	8/1/2024	13,000,000	5.75	\$13,000,000	\$13,000,000	\$0
Taxable Tender Option Bond Trust 2022-MIZ9084TX, (Series 2022-MIZ- 9084TX), 02/01/2027	MUNICIPAL VARIABLE RATE DEMAND NOTE	5.75	2/1/2027	8/1/2024	10,300,000	5.75	\$10,300,000	\$10,300,000	\$0
Taxable Tender Option Bond Trust 2022-MIZ9094TX, (Series 2022-MIZ- 9094TX), 12/01/2059	MUNICIPAL VARIABLE RATE DEMAND NOTE	5.75	12/1/2059	8/1/2024	3,200,000	5.75	\$3,200,000	\$3,200,000	\$0
Texas State, Veterans Bonds (Taxable Series 2023A), 12/01/2054	MUNICIPAL VARIABLE RATE DEMAND NOTE	5.40	12/1/2054	8/7/2024	17,920,000	5.40	\$17,920,000	\$17,920,000	\$0
The Greathouse 2021 Children's Trust, Dec 01, 2046	VARIABLE RATE DEMAND NOTE	5.45	12/1/2046	8/1/2024	13,625,000	5.45	\$13,625,000	\$13,625,000	\$0
Thunder Bay Funding, LLC, Nov 26, 2024	COMMERCIAL PAPER ASSET BACKED CALLABLE	5.60	11/26/2024	8/1/2024	100,000,000	5.68	\$100,000,000	\$100,025,899	\$25,899
Thunder Bay Funding, LLC, Oct 01, 2024	COMMERCIAL PAPER ASSET BACKED CALLABLE	5.55	10/1/2024	8/1/2024	100,000,000	5.63	\$100,000,000	\$100,010,170	\$10,170
Thunder Bay Funding, LLC, Oct 17, 2024	COMMERCIAL PAPER ASSET BACKED CALLABLE	5.62	10/17/2024	8/1/2024	50,000,000	5.70	\$50,000,000	\$50,013,710	\$13,710
Toronto Dominion Bank CDYAN	CERTIFICATE OF DEPOSIT - YANKEE	6.00	9/6/2024		25,000,000	5.99	\$25,000,000	\$25,009,482	\$9,482

See notes at end of table.



Security Name	Security Classification	Cpn	Maturity	Rate Reset	Par	Current Yield	Amort Cost (2)	Mkt Value (1)	Unrealized Gain/Loss
Toronto Dominion Bank CDYAN	CERTIFICATE OF DEPOSIT - YANKEE	5.15	2/12/2025		100,000,000	5.17	\$100,000,000	\$99,895,987	-\$104,013
Toronto Dominion Bank CDYAN	CERTIFICATE OF DEPOSIT - YANKEE	5.40	3/28/2025		95,000,000	5.42	\$95,000,000	\$95,083,338	\$83,338
Toronto Dominion Bank CDYAN	CERTIFICATE OF DEPOSIT - YANKEE	5.53	5/28/2025		15,000,000	5.55	\$15,000,000	\$15,045,567	\$45,567
Toronto Dominion Bank CP4-2	COMMERCIAL PAPER - 4-2		8/23/2024		50,000,000	6.00	\$49,819,194	\$49,830,869	\$11,674
Toronto Dominion Bank CP4-2	COMMERCIAL PAPER - 4-2		2/21/2025		150,000,000	5.32	\$145,703,542	\$145,688,025	-\$15,517
Toronto Dominion Bank CP4-2	COMMERCIAL PAPER - 4-2		4/2/2025		100,000,000	5.44	\$96,501,944	\$96,614,350	\$112,406
Toronto Dominion Bank CP4-2	COMMERCIAL PAPER - 4-2		5/28/2025		40,000,000	5.55	\$38,247,511	\$38,367,075	\$119,564
Toronto Dominion Bank CP4-2	COMMERCIAL PAPER - 4-2		7/1/2025		125,000,000	5.44	\$119,015,365	\$119,379,943	\$364,578
Toronto Dominion Bank CP4-2	COMMERCIAL PAPER - 4-2		7/3/2025		200,000,000	5.44	\$190,376,778	\$190,959,788	\$583,010
Toronto Dominion Bank, Jan 16, 2025	VARIABLE RATE CERTIFICATE OF DEPOSIT	5.68	1/16/2025	8/1/2024	235,000,000	5.76	\$235,000,000	\$235,155,140	\$155,140
TotalEnergies Capital S.A. CP4-2	COMMERCIAL PAPER - 4-2		9/13/2024		61,000,000	5.58	\$60,598,146	\$60,601,873	\$3,728
TotalEnergies Capital S.A. CP4-2	COMMERCIAL PAPER - 4-2		9/16/2024		40,000,000	5.58	\$39,718,522	\$39,721,133	\$2,611
Toyota Credit De Puerto Rico Corp. CP	COMMERCIAL PAPER		1/13/2025		50,000,000	5.50	\$48,784,972	\$48,807,413	\$22,441
Toyota Credit De Puerto Rico Corp. CP	COMMERCIAL PAPER		2/14/2025		75,000,000	5.61	\$72,801,375	\$72,883,958	\$82,583
Toyota Motor Credit Corp., Apr 14, 2025	VARIABLE MEDIUM TERM NOTE	5.68	4/14/2025	8/1/2024	110,000,000	5.76	\$110,000,000	\$110,041,262	\$41,262
Toyota Motor Credit Corp., Dec 09, 2024	VARIABLE MEDIUM TERM NOTE	5.83	12/9/2024	8/1/2024	95,000,000	5.91	\$95,000,000	\$95,127,651	\$127,651
UnitedHealth Group, Inc. CP4-2	COMMERCIAL PAPER - 4-2		9/10/2024		100,000,000	5.59	\$99,385,000	\$99,391,833	\$6,833
UnitedHealth Group, Inc. CP4-2	COMMERCIAL PAPER - 4-2		12/2/2024		152,000,000	5.66	\$149,172,800	\$149,259,186	\$86,386
Victory Receivables Corp. CPABS4-2	COMMERCIAL PAPER - ABS- 4(2)		8/6/2024		95,000,000	5.57	\$94,914,500	\$94,915,473	\$973
Victory Receivables Corp. CPABS4-2	COMMERCIAL PAPER - ABS- 4(2)		10/2/2024		100,000,000	5.56	\$99,056,750	\$99,062,525	\$5,775
Victory Receivables Corp. CPABS4-2	COMMERCIAL PAPER - ABS- 4(2)		10/2/2024		25,000,000	5.56	\$24,764,188	\$24,765,631	\$1,444
Victory Receivables Corp. CPABS4-2	COMMERCIAL PAPER - ABS- 4(2)		10/7/2024		160,000,000	5.55	\$158,371,022	\$158,382,507	\$11,485
Wells Fargo Bank, N.A. CD	CERTIFICATE OF DEPOSIT	5.15	2/13/2025		200,000,000	5.17	\$200,000,000	\$199,848,186	-\$151,814
Wells Fargo Bank, N.A. CD	CERTIFICATE OF DEPOSIT	5.21	2/14/2025		10,000,000	5.23	\$10,000,000	\$9,995,727	-\$4,273
Wells Fargo Bank, N.A., Nov 07, 2024	VARIABLE RATE CERTIFICATE OF DEPOSIT	5.93	11/7/2024	8/1/2024	100,000,000	6.01	\$100,000,000	\$100,132,663	\$132,663
Wells Fargo Bank, N.A., Nov 13, 2024	VARIABLE RATE CERTIFICATE OF DEPOSIT	5.93	11/13/2024	8/1/2024	50,000,000	6.01	\$50,000,000	\$50,068,558	\$68,558
Wells Fargo Bank, N.A., Sep 12, 2024	VARIABLE RATE CERTIFICATE OF DEPOSIT	5.93	9/12/2024	8/1/2024	225,000,000	6.01	\$225,000,000	\$225,135,601	\$135,601
Westlake Automobile Receivables Trust 2024-1,A1, 5.629%, 03/17/2025	ASSET BACKED NOTE	5.63	3/17/2025		21,409,348	5.63	\$21,409,348	\$21,409,600	\$253
Westlake Automobile Receivables Trust 2024-2,AI, 5.67%, 06/16/2025	ASSET BACKED NOTE	5.67	6/16/2025		71,182,007	5.67	\$71,182,007	\$71,195,653	\$13,646
Westpac Banking Corp. Ltd., Sydney CP4-2	COMMERCIAL PAPER - 4-2		2/7/2025		100,000,000	5.17	\$97,400,278	\$97,326,849	-\$73,429
Wylie Bice Llfe Insurance Trust, Aug 01, 2046	VARIABLE RATE DEMAND NOTE	5.45	8/1/2046	8/1/2024	7,625,000	5.45	\$7,625,000	\$7,625,000	\$0
Total Value of Assets					24.948.680.392		\$24.843.097.924	\$24,849,151,170	\$6.053.247

Notes: The data included in this report is unaudited. Amounts above are the value of investments. Income accruals, payables and uninvested cash are not included. Amortizations/accretions are reported with a one-day lag in the above valuations.

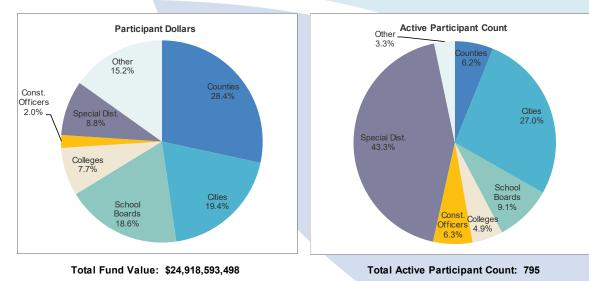
¹ Market values of the portfolio securities are provided by the custodian, BNY Mellon. The portfolio manager, Federated Hermes, is the source for other data shown above.

² Amortized cost is calculated using a straight line method.



PARTICIPANT CONCENTRATION DATA - AS OF JULY 2024

Participant Balance	Share of Total Fund	Share of Participant Count	Participant Balance	Share of Total Fund	Share of Participant Count
All Participants	100.0%	100.0%	Colleges & Universities	7.7%	4.9%
Тор 10	33.5%	1.3%	Top 10	6.8%	1.3%
\$100 million or more	71.6%	7.9%	\$100 million or more	5.5%	0.5%
\$10 million up to \$100 mill	ion 25.4%	20.9%	\$10 million up to \$100 million	2.1%	1.9%
\$1 million up to \$10 millior	2.7%	20.8%	\$1 million up to \$10 million	0.1%	0.8%
Under \$1 million	0.3%	50.4%	Under \$1 million	0.01%	1.8%
Counties	28.4%	6.2%	Constitutional Officers	2.0%	6.3%
Тор 10	23.4%	1.3%	Top 10	0.9%	1.3%
\$100 million or more	26.6%	2.0%	\$100 million or more	0.4%	0.1%
\$10 million up to \$100 mill	ion 1.6%	1.4%	\$10 million up to \$100 million	1.3%	1.3%
\$1 million up to \$10 million	0.2%	1.3%	\$1 million up to \$10 million	0.3%	1.6%
Under \$1 million	0.0%	1.5%	Under \$1 million	0.0%	3.3%
Municipalities	19.4%	27.0%	Special Districts	8.8%	43.3%
Тор 10	6.4%	1.3%	Тор 10	5.0%	1.3%
\$100 million or more	7.2%	1.5%	\$100 million or more	3.6%	0.8%
\$10 million up to \$100 mill	ion 11.2%	8.9%	\$10 million up to \$100 million	4.1%	3.8%
\$1 million up to \$10 million	0.9%	6.2%	\$1 million up to \$10 million	0.9%	8.7%
Under \$1 million	0.1%	10.4%	Under \$1 million	0.2%	30.1%
School Boards	18.6%	9.1%	Other	15.2%	3.3%
Top 10	11.1%	1.3%	Тор 10	13.3%	1.3%
\$100 million or more	13.5%	1.9%	\$100 million or more	14.8%	1.1%
\$10 million up to \$100 mill	ion 4.8%	3.3%	\$10 million up to \$100 million	0.3%	0.4%
\$1 million up to \$10 millior	0.2%	1.5%	\$1 million up to \$10 million	0.1%	0.8%
Under \$1 million	0.0%	2.4%	Under \$1 million	0.0%	1.0%



Note: Active accounts include only those participant accounts valued above zero.



COMPLIANCE WITH INVESTMENT POLICY FOR JULY 2024

As investment manager, Federated monitors compliance daily on Florida PRIME to ensure that investment practices comply with the requirements of the Investment Policy Statement (IPS). Federated provides a monthly compliance report to the SBA and is required to notify the Investment Oversight Group (IOG) of compliance exceptions within 24 hours of identification. The IOG will meet as necessary based on the occurrence and resolution of compliance exceptions or upon the occurrence of a material event. Minutes from the IOG meetings are posted to the Florida PRIME website.

In addition to the compliance testing performed by Federated, SBA Risk Management and Compliance conducts daily independent testing on Florida PRIME using a risk-based approach. Under this approach, each IPS parameter is ranked as "High" or "Low" with respect to the level of risk associated with a potential guideline breach. Negative test results are subject to independent verification and review for possible escalation. These rankings, along with the frequency for testing, are reviewed and approved by the IOG on an annual basis or more often if market conditions dictate. Additionally, any parameter reported in "Fail" status on the Federated compliance report, regardless of risk ranking, is also independently verified and escalated accordingly. The results of independent testing are currently reported monthly to the IOG.

Test by Source	Pass/Fail
Securities must be USD denominated	Pass
Ratings requirements	
First Tier Securities	Pass
Long-term securities must have long-term ratings in the	Pass
three highest categories	
Commercial Paper must have short-term ratings from at	Pass
least one NRSRO	
Securities in Highest Rating Category (A-1+ or	Pass
equivalent)	
Repurchase Agreement Counterparties must be rated by	Pass
S&P	
S&P Weighted Average Life	Pass
Maturity	
Individual Security	Pass
Government floating rate notes/variable rate notes	Pass
Dollar Weighted Average Maturity	Pass
Weighted Average Life	Pass
Issuer Diversification	
First tier issuer (limit does not apply to cash, cash	Pass
items, U.S. Government securities and repo	
collateralized by these securities)	
, , ,	
Demand Feature and Guarantor Diversification	Dees
First Tier securities issued by or subject to demand	Pass
features and guarantees of a non-controlled person	Deer
First Tier securities issued by or subject to demand	Pass
features and guarantees of a controlled person	

Test by Source		Pass/Fail
Money Market Mutual Funds		
Invested in any one Money Market M	lutual Fund	Pass
Repurchase Agreements		
Repurchase Agreement Counterparty	y Rating	Pass
Term Repurchase Agreements with a Counterparty Rating A-1+ (2-5 busine	, ,	Pass
Term Repurchase Agreements with Counterparty Rating A-1 (2-5 busines		Pass
Term Repurchase Agreements with Counterparty Rating A-1+ (More than	, ,	Pass
Term Repurchase Agreements with a Counterparty Rating A-1 (More than		Pass
Repurchase Agreements with any sin Counterparty Rating A-1 <u>Concentration Tests</u>	ngle dealer -	Pass
Industry Concentration, excluding fining industry	nancial services	Pass
Any Single Government Agency		Pass
Illiquid Securities		Pass
Assets invested in securities accessiday	ble within 1 business	Pass
Assets invested in securities accessi days	ble within 5 business	Pass



Description	Maturity	Trade	Settle	Paror	Principal	Traded	Settlement	Realized
	Date	Date	Date	Shares		Interest	Amount	Gain(Los
uys NGLESEA FUNDING LLCPABS4	06/04/24	06/03/24	06/03/24	50,000,000	49,992,611	0	49,992,611	0
NGLESEA FUNDING LLCPABS4	06/04/24	06/03/24	06/03/24	50,000,000	49,992,611	0	49,992,611	0
NGLESEA FUNDING LLCPABS4	06/04/24	06/03/24	06/03/24	50,000,000	49,992,611	0	49,992,611	0
NGLESEA FUNDING LLCPABS4	06/04/24	06/03/24	06/03/24	50,000,000	49,992,611	0	49,992,611	0
NGLESEA FUNDING LLCPABS4	06/05/24	06/04/24	06/04/24	50,000,000	49,992,611	0	49,992,611	0
NGLESEA FUNDING LLCPABS4	06/05/24	06/04/24	06/04/24	50,000,000	49,992,611	0	49,992,611	0
NGLESEA FUNDING LLCPABS4	06/05/24	06/04/24	06/04/24	50,000,000	49,992,611	0	49,992,611	0
NGLESEA FUNDING LLCPABS4	06/05/24	06/04/24	06/04/24	50,000,000	49,992,611	0	49,992,611	0
NGLESEA FUNDING LLCPABS4	06/06/24	06/05/24	06/05/24	50,000,000	49,992,611	0	49,992,611	0
NGLESEA FUNDING LLCPABS4	06/06/24	06/05/24	06/05/24	50,000,000	49,992,611	0	49,992,611	0
IGLESEA FUNDING LLCPABS4	06/06/24	06/05/24	06/05/24	50,000,000	49,992,611	0	49,992,611	0
IGLESEA FUNDING LLCPABS4	06/06/24	06/05/24	06/05/24	50,000,000	49,992,611	0	49,992,611	0
IGLESEA FUNDING LLCPABS4	06/07/24	06/06/24	06/06/24	50,000,000	49,992,611	0	49,992,611	0
IGLESEA FUNDING LLCPABS4	06/07/24	06/06/24	06/06/24	50,000,000	49,992,611	0	49,992,611	0
IGLESEA FUNDING LLCPABS4	06/07/24	06/06/24	06/06/24	50,000,000	49,992,611	0	49,992,611	0
IGLESEA FUNDING LLCPABS4	06/07/24	06/06/24	06/06/24	50,000,000	49,992,611	0	49,992,611	0
IGLESEA FUNDING LLCPABS4	06/10/24	06/07/24	06/07/24	50,000,000	49,977,833	0	49,977,833	0
IGLESEA FUNDING LLCPABS4	06/10/24	06/07/24	06/07/24	50,000,000	49,977,833	0	49,977,833	0
GLESEA FUNDING LLCPABS4	06/10/24	06/07/24	06/07/24	50,000,000	49,977,833	0	49,977,833	0
GLESEA FUNDING LLCPABS4	06/10/24	06/07/24	06/07/24	50,000,000	49,977,833	0	49,977,833	0
IGLESEA FUNDING LLCPABS4	06/11/24	06/10/24	06/10/24	50,000,000	49,992,611	0	49,992,611	0
IGLESEA FUNDING LLCPABS4	06/11/24	06/10/24	06/10/24	50,000,000	49,992,611	0	49,992,611	0
GLESEA FUNDING LLCPABS4	06/11/24	06/10/24	06/10/24	50,000,000	49,992,611	0	49,992,611	0
IGLESEA FUNDING LLCPABS4	06/11/24	06/10/24	06/10/24	34,000,000	33,994,976	0	33,994,976	0
IGLESEA FUNDING LLCPABS4	06/12/24	06/11/24	06/11/24	50,000,000	49,992,611	0	49,992,611	0
IGLESEA FUNDING LLCPABS4	06/12/24	06/11/24	06/11/24	50,000,000	49,992,611	0	49,992,611	0
IGLESEA FUNDING LLCPABS4	06/12/24	06/11/24	06/11/24	50,000,000	49,992,611	0	49,992,611	0
NGLESEA FUNDING LLCPABS4	06/12/24	06/11/24	06/11/24	50,000,000	49,992,611	0	49,992,611	0
IGLESEA FUNDING LLCPABS4	06/13/24	06/12/24	06/12/24	50,000,000	49,992,611	0	49,992,611	0
IGLESEA FUNDING LLCPABS4	06/13/24	06/12/24	06/12/24	50,000,000	49,992,611	0	49,992,611	0
IGLESEA FUNDING LLCPABS4	06/13/24	06/12/24	06/12/24	50,000,000	49,992,611	0	49,992,611	0
IGLESEA FUNDING LLCPABS4	06/13/24	06/12/24	06/12/24	50,000,000	49,992,611	0	49,992,611	0
IGLESEA FUNDING LLCPABS4	06/14/24	06/07/24	06/07/24	50,000,000	49,948,181	0	49,948,181	0
IGLESEA FUNDING LLCPABS4	06/14/24	06/07/24	06/07/24	6,000,000	5,993,782	0	5,993,782	0
IGLESEA FUNDING LLCPABS4	06/14/24	06/13/24	06/13/24	50,000,000	49,992,611	0	49,992,611	0
IGLESEA FUNDING LLCPABS4	06/14/24	06/13/24	06/13/24	50,000,000	49,992,611	0	49,992,611	0
IGLESEA FUNDING LLCPABS4	06/14/24	06/13/24	06/13/24	50,000,000	49,992,611	0	49,992,611	0
NGLESEA FUNDING LLCPABS4	06/14/24	06/13/24	06/13/24	50,000,000	49,992,611	0	49,992,611	0
NGLESEA FUNDING LLCPABS4	06/17/24	06/14/24	06/14/24	50,000,000	49,977,833	0	49,977,833	0
NGLESEA FUNDING LLCPABS4	06/17/24	06/14/24	06/14/24	50,000,000	49,977,833	0	49,977,833	0
IGLESEA FUNDING LLCPABS4	06/17/24	06/14/24	06/14/24	50,000,000	49,977,833	0	49,977,833	0
NGLESEA FUNDING LLCPABS4	06/17/24	06/14/24	06/14/24	50,000,000	49,977,833	0	49,977,833	0
NGLESEA FUNDING LLCPABS4	06/18/24	06/17/24	06/17/24	50,000,000	49,992,611	0	49,992,611	0
VGLESEA FUNDING LLCPABS4	06/18/24	06/17/24	06/17/24	50,000,000	49,992,611	0	49,992,611	0
VGLESEA FUNDING LLCPABS4	06/18/24	06/17/24	06/17/24	50,000,000	49,992,611	0	49,992,611	0
IGLESEA FUNDING LLCPABS4	06/18/24	06/17/24	06/17/24	50,000,000	49,992,611	0	49,992,611	0
IGLESEA FUNDING LLCPABS4	06/20/24	06/18/24	06/18/24	50,000,000	49,985,222	0	49,985,222	0
IGLESEA FUNDING LLCPABS4	06/20/24	06/18/24	06/18/24	50,000,000	49,985,222	0	49,985,222	0
IGLESEA FUNDING LLCPABS4	06/20/24	06/18/24	06/18/24	50,000,000	49,985,222	0	49,985,222	0
IGLESEA FUNDING LLCPABS4	06/20/24	06/18/24	06/18/24	50,000,000	49,985,222	0	49,985,222	0
IGLESEA FUNDING LLCPABS4	06/21/24	06/14/24	06/14/24	50,000,000	49,948,181	0	49,948,181	0
IGLESEA FUNDING LLCPABS4	06/21/24	06/14/24	06/14/24	25,000,000	24,974,090	0	24,974,090	0
IGLESEA FUNDING LLCPABS4	06/21/24	06/20/24	06/20/24	50,000,000	49,992,611	0	49,992,611	0
IGLESEA FUNDING LLCPABS4	06/21/24	06/20/24	06/20/24	50,000,000	49,992,611	0	49,992,611	0
IGLESEA FUNDING LLCPABS4	06/21/24	06/20/24	06/20/24	50,000,000	49,992,611	0	49,992,611	0
IGLESEA FUNDING LLCPABS4	06/21/24	06/20/24	06/20/24	50,000,000	49,992,611	0	49,992,611	0
IGLESEA FUNDING LLCPABS4	06/24/24	06/21/24	06/21/24	50,000,000	49,977,833	0	49,977,833	0
IGLESEA FUNDING LLCPABS4	06/24/24	06/21/24			49,977,833	0	49,977,833	0
	06/24/24	06/21/24	06/21/24 06/21/24	50,000,000	49,977,833	0	49,977,833	0
				50,000,000		0		0
	06/24/24	06/21/24	06/21/24	50,000,000	49,977,833	0	49,977,833	
GLESEA FUNDING LLCPABS4	06/25/24 06/25/24	06/24/24 06/24/24	06/24/24 06/24/24	50,000,000 50,000,000	49,992,611 49,992,611	0	49,992,611 49,992,611	0
IGLESEA FUNDING LLCPABS4 IGLESEA FUNDING LLCPABS4	06/25/24	06/24/24	06/24/24	50,000,000	49,992,611	0	49,992,611	0
	06/25/24	06/24/24	06/24/24	50,000,000	49,992,611	0	49,992,611	0
	06/26/24	06/25/24	06/25/24	50,000,000	49,992,611	0	49,992,611	0
IGLESEA FUNDING LLCPABS4	06/26/24	06/25/24	06/25/24	50,000,000	49,992,611	0	49,992,611	0
IGLESEA FUNDING LLCPABS4	06/26/24	06/25/24	06/25/24	50,000,000	49,992,611	0	49,992,611	0
IGLESEA FUNDING LLCPABS4	06/26/24	06/25/24	06/25/24	50,000,000	49,992,611	0	49,992,611	0
IGLESEA FUNDING LLCPABS4	06/27/24	06/26/24	06/26/24	50,000,000	49,992,611	0	49,992,611	0
IGLESEA FUNDING LLCPABS4	06/27/24	06/26/24	06/26/24	50,000,000	49,992,611	0	49,992,611	0
NGLESEA FUNDING LLCPABS4	06/27/24	06/26/24	06/26/24	50,000,000	49,992,611	0	49,992,611	0
IGLESEA FUNDING LLCPABS4	06/27/24	06/26/24	06/26/24	50,000,000	49,992,611	0	49,992,611	0
NGLESEA FUNDING LLCPABS4	06/28/24	06/27/24	06/27/24	50,000,000	49,992,611	0	49,992,611	0
NGLESEA FUNDING LLCPABS4	06/28/24	06/27/24	06/27/24	50,000,000	49,992,611	0	49,992,611	0
IGLESEA FUNDING LLCFAD34	00/20/21	00/2//21	00/2//21	,	,,			



escription	Maturity Date	Trade Date	Settle Date	Par or Shares	Principal	Traded Interest	Settlement Amount	Realized Gain(Loss
NGLESEA FUNDING LLCPABS4	06/28/24	06/27/24	06/27/24	50,000,000	49,992,611	0	49.992.611	Gain(Loss 0
NGLESEA FUNDING LLCPABS4	07/01/24	06/28/24	06/28/24	50,000,000	49,977,833	0	49,977,833	0
NGLESEA FUNDING LLCPABS4	07/01/24	06/28/24	06/28/24	50,000,000	49,977,833	0	49,977,833	0
NGLESEA FUNDING LLCPABS4	07/01/24	06/28/24	06/28/24	50,000,000	49,977,833	0	49,977,833	0
NGLESEA FUNDING LLCPABS4	07/01/24	06/28/24	06/28/24	50,000,000	49,977,833	0	49,977,833	0
NGLESEA FUNDING LLCPABS4	07/01/24	06/28/24	06/28/24	42,000,000	41,981,380	0	41,981,380	0
NGLESEA FUNDING LLCPABS4	07/02/24	06/18/24	06/18/24	50,000,000	49,895,972	0	49,895,972	0
NGLESEA FUNDING LLCPABS4	07/02/24	06/18/24	06/18/24	30,000,000	29,937,583	0	29,937,583	0
NGLESEA FUNDING LLCPABS4	07/08/24	06/03/24	06/03/24	50,000,000	49,739,444	0	49,739,444	0
NGLESEA FUNDING LLCPABS4	07/08/24	06/04/24	06/04/24	50,000,000	49,746,889	0	49,746,889	0
NGLESEA FUNDING LLCPABS4	07/08/24	06/04/24	06/04/24	40,000,000	39,797,511	0	39,797,511	0
NGLESEA FUNDING LLCPABS4	07/09/24	06/05/24	06/05/24	50,000,000	49,746,889	0	49,746,889	0
NGLESEA FUNDING LLCPABS4	07/09/24	06/05/24	06/05/24	10,000,000	9,949,378	0	9,949,378	0
NGLESEA FUNDING LLCPABS4	07/09/24	06/26/24	06/26/24	40,000,000	39,922,289	0	39,922,289	0
NGLESEA FUNDING LLCPABS4	07/10/24	06/10/24	06/10/24	50,000,000	49,776,667	0	49,776,667	0
NGLESEA FUNDING LLCPABS4	07/10/24	06/10/24	06/10/24	50,000,000	49,776,667	0	49,776,667	0
TLANTIC ASSET SECUCPABS4	09/18/24	06/20/24	06/20/24	50,000,000	49,325,000	0	49,325,000	0
TLANTIC ASSET SECUCPABS4	09/18/24	06/20/24	06/20/24	30,000,000	29,595,000	0	29,595,000	0
ANK OF MONTREAL CDCDYAN	06/10/25	06/10/24	06/11/24	50,000,000	50,000,000	0	50,000,000	0
	06/10/25	06/10/24	06/11/24	50,000,000	50,000,000	0	50,000,000	0
ANK OF MONTREAL CPCP4-2	06/24/25	06/24/24	06/24/24	50,000,000	47,389,236	-	47,389,236	-
ANK OF MONTREAL CPCP4-2	06/24/25	06/24/24	06/24/24	50,000,000	47,389,236	0	47,389,236	0
ANK OF MONTREAL CPCP4-2 ARTON CAPITAL S,A,CPABS4	06/24/25 06/26/24	06/24/24 06/18/24	06/24/24 06/18/24	50,000,000	47,389,236 49,940,889	0	47,389,236 49,940,889	0
ARTON CAPITAL 5,A,CPAB54 ARTON CAPITAL 5,A,CPAB54	06/26/24	06/18/24	06/18/24	50,000,000 50,000,000	49,940,889	0	49,940,889	0
ARTON CAPITAL S,A,CPABS4	07/02/24	06/25/24	06/25/24	50,000,000	49,948,278	0	49,948,278	0
ARTON CAPITAL S,A,CPABS4	07/10/24	06/26/24	06/26/24	50,000,000	49,896,167	0	49,896,167	0
ARTON CAPITAL S,A,CPABS4	07/10/24	06/26/24	06/26/24	45,000,000	44,906,550	0	44,906,550	0
ARTON CAPITAL S,A,CPABS4	07/15/24	06/17/24	06/17/24	50,000,000	49,791,556	0	49,791,556	0
ARTON CAPITAL S,A,CPABS4	07/15/24	06/17/24	06/17/24	10,000,000	9,958,311	0	9,958,311	0
ARTON CAPITAL S,A,CPABS4	08/23/24	06/26/24	06/26/24	50,000,000	49,565,000	0	49,565,000	0
EDFORD ROW FUNDING CORP	01/16/25	06/03/24	06/03/24	50,000,000	50,000,000	0	50,000,000	0
EDFORD ROW FUNDING CORP	01/16/25	06/03/24	06/03/24	25,000,000	25,000,000	0	25,000,000	0
ENNINGTON STARK CACPABS4	07/08/24	06/27/24	06/27/24	50,000,000	49,918,264	0	49,918,264	0
ENNINGTON STARK CACPABS4	07/08/24	06/27/24	06/27/24	7,165,000	7,153,287	0	7,153,287	0
ENNINGTON STARK CAPITAL CO LLC	08/09/24	06/11/24	06/11/24	50,000,000	50,000,000	0	50,000,000	0
ENNINGTON STARK CAPITAL CO LLC	08/09/24	06/11/24	06/11/24	50,000,000	50,000,000	0	50,000,000	0
ENNINGTON STARK CAPITAL CO LLC	08/09/24	06/11/24	06/11/24	7,000,000	7,000,000	0	7,000,000	0
HARIOT FUNDING LLCCPABS4	07/15/24	06/06/24	06/06/24	50,000,000	49,709,667	0	49,709,667	0
HARIOT FUNDING LLCCPABS4	07/15/24	06/06/24	06/06/24	20,000,000	19,883,867	0	19,883,867	0
HARIOT FUNDING LLCCPABS4	09/30/24	06/11/24	06/11/24	50,000,000	49,170,583	0	49,170,583	0
HARIOT FUNDING LLCCPABS4	09/30/24	06/11/24	06/11/24	39,100,000	38,451,396	0	38,451,396	0
HARIOT FUNDING LLC	03/04/25	06/04/24	06/04/24	50,000,000	50,000,000	0	50,000,000	0
HARIOT FUNDING LLC	03/04/25	06/04/24	06/04/24	50,000,000	50,000,000	0	50,000,000	0
HARIOT FUNDING LLC	03/04/25	06/04/24	06/04/24	25,000,000	25,000,000	0	25,000,000	0
HARIOT FUNDING LLC	03/24/25	06/24/24	06/24/24	50,000,000	50,000,000	0	50,000,000	0
HARIOT FUNDING LLC	03/24/25	06/24/24	06/24/24	50,000,000	50,000,000	0	50,000,000	0
HARIOT FUNDING LLC	03/24/25	06/24/24	06/24/24	30,000,000	30,000,000	0	30,000,000	0
HARIOT FUNDING LLC	03/14/25	06/27/24	06/27/24	35,000,000	35,000,000	0	35,000,000	0
HESHAM FINANCE LLCCPABS4	06/14/24	06/06/24	06/07/24	50,000,000	49,948,083	0	49,948,083	0
HESHAM FINANCE LLCCPABS4	06/14/24	06/06/24	06/07/24	50,000,000	49,948,083	0	49,948,083	0
HESHAM FINANCE LLCCPABS4	06/21/24	06/13/24	06/14/24	50,000,000	49,948,083	0	49,948,083	0
HESHAM FINANCE LLCCPABS4	06/21/24	06/13/24	06/14/24	50,000,000	49,948,083	0	49,948,083	0
HESHAM FINANCE LLCCPABS4	06/28/24	06/20/24	06/21/24	50,000,000	49,948,083	0	49,948,083	0
HESHAM FINANCE LLCCPABS4	06/28/24	06/20/24	06/21/24	50,000,000	49,948,083	0	49,948,083	0
HESHAM FINANCE LLCCPABS4	07/08/24	06/27/24	06/28/24	50,000,000	49,925,833	0	49,925,833	0
HESHAM FINANCE LLCCPABS4	07/08/24	06/27/24	06/28/24	50,000,000	49,925,833	0	49,925,833	0
HESHAM FINANCE LLCCPABS4	06/13/24	06/05/24	06/06/24	50,000,000	49,948,083	0	49,948,083	0
HESHAM FINANCE LLCCPABS4	06/13/24	06/05/24	06/06/24	50,000,000	49,948,083	0	49,948,083	0
	06/13/24	06/05/24	06/06/24	50,000,000	49,948,083	0	49,948,083	0
	06/13/24	06/05/24	06/06/24	50,000,000	49,948,083	0	49,948,083	0
HESHAM FINANCE LLCCPABS4	06/20/24	06/12/24	06/13/24	50,000,000	49,948,083	0	49,948,083	0
HESHAM FINANCE LLCCPABS4	06/20/24	06/12/24	06/13/24	50,000,000	49,948,083	0	49,948,083	0
	06/20/24	06/12/24	06/13/24	50,000,000	49,948,083	0	49,948,083	0
	06/20/24	06/12/24	06/13/24	50,000,000	49,948,083	0	49,948,083	0
	06/27/24	06/20/24	06/20/24	50,000,000	49,948,083	-	49,948,083	0
	06/27/24	06/20/24	06/20/24	50,000,000	49,948,083	0	49,948,083	0
	06/27/24	06/20/24	06/20/24	50,000,000	49,948,083	0	49,948,083	0
	06/27/24	06/20/24	06/20/24	50,000,000	49,948,083	0	49,948,083	0
	07/03/24	06/26/24	06/27/24	50,000,000	49,955,500	0	49,955,500	0
	07/03/24	06/26/24	06/27/24	50,000,000	49,955,500	0	49,955,500	0
	07/03/24	06/26/24	06/27/24	50,000,000	49,955,500	0	49,955,500	0
HESHAM FINANCE LLCCPABS4 HESHAM FINANCE LLCCPABS4	07/03/24	06/26/24	06/27/24	50,000,000	49,955,500	0	49,955,500	0
DESCRETEINAINE FILLE PARSA	07/15/24	06/21/24	06/24/24	42,000,000	41,868,680	0	41,868,680	0
REDIT AGRICOLE CORCDYAN	06/11/24	06/04/24	06/04/24	50,000,000	50,000,000	0	50,000,000	0



Description	Maturity	Trade	Settle	Par or	Principal	Traded	Settlement	Realized
	Date	Date	Date	Shares		Interest	Amount	Gain(Loss)
CREDIT AGRICOLE CORCDYAN	06/11/24	06/04/24	06/04/24	50,000,000	50,000,000	0	50,000,000	0
CREDIT AGRICOLE CORCDYAN	06/11/24	06/04/24	06/04/24	50,000,000	50,000,000	0	50,000,000	0
CREDIT AGRICOLE CORCDYAN	06/11/24	06/04/24	06/04/24	50,000,000	50,000,000	0	50,000,000	0
CREDIT AGRICOLE CORCDYAN	06/11/24	06/04/24	06/04/24	50,000,000	50,000,000	0	50,000,000	0
CREDIT AGRICOLE CORCDYAN CREDIT AGRICOLE CORCDYAN	06/11/24 06/11/24	06/04/24 06/04/24	06/04/24 06/04/24	50,000,000 50,000,000	50,000,000 50,000,000	0	50,000,000 50,000,000	0
CREDIT AGRICOLE CORCDIAN	06/11/24	06/04/24	06/04/24	50,000,000	50,000,000	0	50,000,000	0
CREDIT AGRICOLE CORCDIAN	06/11/24	06/04/24	06/04/24	50,000,000	50,000,000	0	50,000,000	0
CREDIT AGRICOLE CORCDYAN	06/11/24	06/04/24	06/04/24	50,000,000	50,000,000	0	50,000,000	0
CREDIT AGRICOLE CORCDYAN	06/11/24	06/04/24	06/04/24	50,000,000	50,000,000	0	50,000,000	0
CREDIT AGRICOLE CORCDYAN	06/11/24	06/04/24	06/04/24	50,000,000	50,000,000	0	50,000,000	0
CREDIT AGRICOLE CORCDYAN	06/11/24	06/04/24	06/04/24	50,000,000	50,000,000	0	50,000,000	0
CREDIT AGRICOLE CORCDYAN	06/11/24	06/04/24	06/04/24	50,000,000	50,000,000	0	50,000,000	0
CREDIT AGRICOLE CORCDYAN	06/11/24	06/04/24	06/04/24	50,000,000	50,000,000	0	50,000,000	0
CREDIT AGRICOLE CORCDYAN	06/11/24	06/04/24	06/04/24	50,000,000	50,000,000	0	50,000,000	0
CREDIT AGRICOLE CORCDYAN	06/11/24	06/04/24	06/04/24	50,000,000	50,000,000	0	50,000,000	0
CREDIT AGRICOLE CORCDYAN	06/18/24	06/11/24	06/11/24	50,000,000	50,000,000	0	50,000,000	0
CREDIT AGRICOLE CORCDYAN	06/18/24	06/11/24	06/11/24	50,000,000	50,000,000	0	50,000,000	0
CREDIT AGRICOLE CORCDYAN	06/18/24	06/11/24	06/11/24	50,000,000	50,000,000	0	50,000,000	0
CREDIT AGRICOLE CORCDYAN CREDIT AGRICOLE CORCDYAN	06/18/24 06/18/24	06/11/24 06/11/24	06/11/24 06/11/24	50,000,000 50,000,000	50,000,000 50,000,000	0	50,000,000 50,000,000	0
CREDIT AGRICOLE CORCDIAN	06/18/24	06/11/24	06/11/24	50,000,000	50,000,000	0	50,000,000	0
CREDIT AGRICOLE CORCDIAN	06/18/24	06/11/24	06/11/24	50,000,000	50,000,000	0	50,000,000	0
CREDIT AGRICOLE CORCDYAN	06/18/24	06/11/24	06/11/24	50,000,000	50,000,000	0	50,000,000	0
CREDIT AGRICOLE CORCDYAN	06/18/24	06/11/24	06/11/24	50,000,000	50,000,000	0	50,000,000	0
CREDIT AGRICOLE CORCDYAN	06/18/24	06/11/24	06/11/24	50,000,000	50,000,000	0	50,000,000	0
CREDIT AGRICOLE CORCDYAN	06/18/24	06/11/24	06/11/24	50,000,000	50,000,000	0	50,000,000	0
CREDIT AGRICOLE CORCDYAN	06/18/24	06/11/24	06/11/24	50,000,000	50,000,000	0	50,000,000	0
CREDIT AGRICOLE CORCDYAN	06/18/24	06/11/24	06/11/24	50,000,000	50,000,000	0	50,000,000	0
CREDIT AGRICOLE CORCDYAN	06/18/24	06/11/24	06/11/24	50,000,000	50,000,000	0	50,000,000	0
CREDIT AGRICOLE CORCDYAN	06/18/24	06/11/24	06/11/24	50,000,000	50,000,000	0	50,000,000	0
CREDIT AGRICOLE CORCDYAN	06/18/24	06/11/24	06/11/24	50,000,000	50,000,000	0	50,000,000	0
CREDIT AGRICOLE CORCDYAN	06/18/24	06/11/24	06/11/24	50,000,000	50,000,000	0	50,000,000	0
CREDIT AGRICOLE CORCDYAN CREDIT AGRICOLE CORCDYAN	06/18/24 06/25/24	06/11/24 06/18/24	06/11/24 06/18/24	50,000,000 50,000,000	50,000,000 50,000,000	0	50,000,000 50,000,000	0
CREDIT AGRICOLE CORCDIAN	06/25/24	06/18/24	06/18/24	50,000,000	50,000,000	0	50,000,000	0
CREDIT AGRICOLE CORCDIAN	06/25/24	06/18/24	06/18/24	50,000,000	50,000,000	0	50,000,000	0
CREDIT AGRICOLE CORCDYAN	06/25/24	06/18/24	06/18/24	50,000,000	50,000,000	0	50,000,000	0
CREDIT AGRICOLE CORCDYAN	06/25/24	06/18/24	06/18/24	50,000,000	50,000,000	0	50,000,000	0
CREDIT AGRICOLE CORCDYAN	06/25/24	06/18/24	06/18/24	50,000,000	50,000,000	0	50,000,000	0
CREDIT AGRICOLE CORCDYAN	06/25/24	06/18/24	06/18/24	50,000,000	50,000,000	0	50,000,000	0
CREDIT AGRICOLE CORCDYAN	06/25/24	06/18/24	06/18/24	50,000,000	50,000,000	0	50,000,000	0
CREDIT AGRICOLE CORCDYAN	06/25/24	06/18/24	06/18/24	50,000,000	50,000,000	0	50,000,000	0
CREDIT AGRICOLE CORCDYAN	06/25/24	06/18/24	06/18/24	50,000,000	50,000,000	0	50,000,000	0
CREDIT AGRICOLE CORCDYAN	06/25/24	06/18/24	06/18/24	50,000,000	50,000,000	0	50,000,000	0
CREDIT AGRICOLE CORCDYAN	06/25/24	06/18/24	06/18/24	50,000,000	50,000,000	0	50,000,000	0
CREDIT AGRICOLE CORCDYAN	06/25/24	06/18/24	06/18/24	50,000,000	50,000,000	0	50,000,000	0
CREDIT AGRICOLE CORCDYAN	06/25/24	06/18/24	06/18/24	50,000,000	50,000,000	0	50,000,000	0
CREDIT AGRICOLE CORCDYAN	06/25/24	06/18/24	06/18/24	50,000,000	50,000,000	0	50,000,000	0
CREDIT AGRICOLE CORCDYAN CREDIT AGRICOLE CORCDYAN	06/25/24 06/25/24	06/18/24 06/18/24	06/18/24 06/18/24	50,000,000 50,000,000	50,000,000 50,000,000	0	50,000,000 50,000,000	0
CREDIT AGRICOLE CORCDYAN	06/25/24	06/18/24	06/18/24	50,000,000	50,000,000	0	50,000,000	0
CREDIT AGRICOLE CORCDYAN	07/02/24	06/25/24	06/25/24	50,000,000	50,000,000	0	50,000,000	0
CREDIT AGRICOLE CORCDYAN	07/02/24	06/25/24	06/25/24	50,000,000	50,000,000	0	50,000,000	0
CREDIT AGRICOLE CORCDYAN	07/02/24	06/25/24	06/25/24	50,000,000	50,000,000	0	50,000,000	0
CREDIT AGRICOLE CORCDYAN	07/02/24	06/25/24	06/25/24	50,000,000	50,000,000	0	50,000,000	0
CREDIT AGRICOLE CORCDYAN	07/02/24	06/25/24	06/25/24	50,000,000	50,000,000	0	50,000,000	0
CREDIT AGRICOLE CORCDYAN	07/02/24	06/25/24	06/25/24	50,000,000	50,000,000	0	50,000,000	0
CREDIT AGRICOLE CORCDYAN	07/02/24	06/25/24	06/25/24	50,000,000	50,000,000	0	50,000,000	0
CREDIT AGRICOLE CORCDYAN	07/02/24	06/25/24	06/25/24	50,000,000	50,000,000	0	50,000,000	0
CREDIT AGRICOLE CORCDYAN	07/02/24	06/25/24	06/25/24	25,000,000	25,000,000	0	25,000,000	0
CREDIT AGRICOLE CORCDYAN	07/03/24	06/26/24	06/26/24	50,000,000	50,000,000	0	50,000,000	0
CREDIT AGRICOLE CORCDYAN	07/03/24	06/26/24	06/26/24	50,000,000	50,000,000	0	50,000,000	0
CREDIT AGRICOLE CORCDYAN	07/03/24	06/26/24 06/26/24	06/26/24 06/26/24	50,000,000 50,000,000	50,000,000 50,000,000	0	50,000,000 50,000,000	0
CREDIT AGRICOLE CORCDYAN CREDIT AGRICOLE CORCDYAN	07/03/24 07/03/24	06/26/24	06/26/24	25,000,000	25,000,000	0	25,000,000	0
CREDIT AGRICOLE CORCDIAN CREDIT INDUSTRIEL ECP4-2	06/04/24	06/03/24	06/03/24	50,000,000	49,992,625	0	49,992,625	0
CREDIT INDUSTRIEL ECP4-2 CREDIT INDUSTRIEL ECP4-2	06/04/24	06/03/24	06/03/24	50,000,000	49,992,625	0	49,992,625	0
CREDIT INDUSTRIEL ECP4-2	06/04/24	06/03/24	06/03/24	50,000,000	49,992,625	0	49,992,625	0
CREDIT INDUSTRIEL ECP4-2	06/04/24	06/03/24	06/03/24	50,000,000	49,992,625	0	49,992,625	0
CREDIT INDUSTRIEL ECP4-2	06/04/24	06/03/24	06/03/24	50,000,000	49,992,625	0	49,992,625	0
CREDIT INDUSTRIEL ECP4-2	06/04/24	06/03/24	06/03/24	50,000,000	49,992,625	0	49,992,625	0
CREDIT INDUSTRIEL ECP4-2	06/04/24	06/03/24	06/03/24	50,000,000	49,992,625	0	49,992,625	0



Description	Maturity	Trade	Settle	Par or	Principal	Traded	Settlement	Realized
CREDIT INDUSTRIEL ECP4-2	Date 06/04/24	Date 06/03/24	Date 06/03/24	50,000,000	49,992,625	Interest 0	49,992,625	Gain(Loss)
CREDIT INDUSTRIEL ECP4-2	06/04/24	06/03/24	06/03/24	50,000,000	49,992,625	0	49,992,625	0
CREDIT INDUSTRIEL ECP4-2	06/04/24	06/03/24	06/03/24	50,000,000	49,992,625	0	49,992,625	0
CREDIT INDUSTRIEL ECP4-2	06/04/24	06/03/24	06/03/24	50,000,000	49,992,625	0	49,992,625	0
CREDIT INDUSTRIEL ECP4-2	06/04/24	06/03/24	06/03/24	50,000,000	49,992,625	0	49,992,625	0
CREDIT INDUSTRIEL ECP4-2	06/04/24	06/03/24	06/03/24	50,000,000	49,992,625	0	49,992,625	0
CREDIT INDUSTRIEL ECP4-2	06/04/24	06/03/24	06/03/24	50,000,000	49,992,625	0	49,992,625	0
CREDIT INDUSTRIEL ECP4-2	06/04/24	06/03/24	06/03/24	50,000,000	49,992,625	0	49,992,625	0
CREDIT INDUSTRIEL ECP4-2	06/05/24	06/04/24	06/04/24	50,000,000	49,992,625	0	49,992,625	0
CREDIT INDUSTRIEL ECP4-2 CREDIT INDUSTRIEL ECP4-2	06/05/24 06/05/24	06/04/24 06/04/24	06/04/24 06/04/24	50,000,000 50,000,000	49,992,625 49,992,625	0	49,992,625 49,992,625	0
CREDIT INDUSTRIEL ECP4-2	06/05/24	06/04/24	06/04/24	50,000,000	49,992,625	0	49,992,625	0
CREDIT INDUSTRIEL ECP4-2	06/05/24	06/04/24	06/04/24	50,000,000	49,992,625	0	49,992,625	0
CREDIT INDUSTRIEL ECP4-2	06/05/24	06/04/24	06/04/24	50,000,000	49,992,625	0	49,992,625	0
CREDIT INDUSTRIEL ECP4-2	06/05/24	06/04/24	06/04/24	50,000,000	49,992,625	0	49,992,625	0
CREDIT INDUSTRIEL ECP4-2	06/05/24	06/04/24	06/04/24	50,000,000	49,992,625	0	49,992,625	0
CREDIT INDUSTRIEL ECP4-2	06/05/24	06/04/24	06/04/24	50,000,000	49,992,625	0	49,992,625	0
CREDIT INDUSTRIEL ECP4-2	06/05/24	06/04/24	06/04/24	50,000,000	49,992,625	0	49,992,625	0
CREDIT INDUSTRIEL ECP4-2	06/05/24	06/04/24	06/04/24	50,000,000	49,992,625	0	49,992,625	0
CREDIT INDUSTRIEL ECP4-2	06/05/24	06/04/24	06/04/24	50,000,000	49,992,625	0	49,992,625	0
CREDIT INDUSTRIEL ECP4-2 CREDIT INDUSTRIEL ECP4-2	06/05/24 06/05/24	06/04/24 06/04/24	06/04/24 06/04/24	50,000,000 50,000,000	49,992,625 49,992,625	0	49,992,625 49,992,625	0
CREDIT INDUSTRIEL ECP4-2	06/05/24	06/04/24	06/04/24	50,000,000	49,992,625	0	49,992,625	0
CREDIT INDUSTRIEL ECP4-2	06/05/24	06/04/24	06/04/24	50,000,000	49,992,625	0	49,992,625	0
CREDIT INDUSTRIEL ECP4-2	06/06/24	06/05/24	06/05/24	50,000,000	49,992,625	0	49,992,625	0
CREDIT INDUSTRIEL ECP4-2	06/06/24	06/05/24	06/05/24	50,000,000	49,992,625	0	49,992,625	0
CREDIT INDUSTRIEL ECP4-2	06/06/24	06/05/24	06/05/24	50,000,000	49,992,625	0	49,992,625	0
CREDIT INDUSTRIEL ECP4-2	06/06/24	06/05/24	06/05/24	50,000,000	49,992,625	0	49,992,625	0
CREDIT INDUSTRIEL ECP4-2	06/06/24	06/05/24	06/05/24	50,000,000	49,992,625	0	49,992,625	0
CREDIT INDUSTRIEL ECP4-2	06/06/24	06/05/24	06/05/24	50,000,000	49,992,625	0	49,992,625	0
CREDIT INDUSTRIEL ECP4-2	06/06/24	06/05/24	06/05/24	50,000,000	49,992,625	0	49,992,625	0
CREDIT INDUSTRIEL ECP4-2	06/06/24	06/05/24	06/05/24	50,000,000	49,992,625	0	49,992,625	0
CREDIT INDUSTRIEL ECP4-2 CREDIT INDUSTRIEL ECP4-2	06/06/24 06/06/24	06/05/24 06/05/24	06/05/24 06/05/24	50,000,000 50,000,000	49,992,625 49,992,625	0	49,992,625 49,992,625	0
CREDIT INDUSTRIEL ECP4-2	06/06/24	06/05/24	06/05/24	50,000,000	49,992,625	0	49,992,625	0
CREDIT INDUSTRIEL ECP4-2	06/06/24	06/05/24	06/05/24	50,000,000	49,992,625	0	49,992,625	0
CREDIT INDUSTRIEL ECP4-2	06/06/24	06/05/24	06/05/24	50,000,000	49,992,625	0	49,992,625	0
CREDIT INDUSTRIEL ECP4-2	06/06/24	06/05/24	06/05/24	50,000,000	49,992,625	0	49,992,625	0
CREDIT INDUSTRIEL ECP4-2	06/06/24	06/05/24	06/05/24	50,000,000	49,992,625	0	49,992,625	0
CREDIT INDUSTRIEL ECP4-2	06/06/24	06/05/24	06/05/24	50,000,000	49,992,625	0	49,992,625	0
CREDIT INDUSTRIEL ECP4-2	06/06/24	06/05/24	06/05/24	2,000,000	1,999,705	0	1,999,705	0
CREDIT INDUSTRIEL ET COMMERCIAL/NEW YORK	06/07/24	06/06/24	06/06/24	31,000,000	30,995,428	0	30,995,428	0
CREDIT INDUSTRIEL ET COMMERCIAL/NEW YORK CREDIT INDUSTRIEL ET COMMERCIAL/NEW YORK	06/07/24 06/07/24	06/06/24 06/06/24	06/06/24 06/06/24	50,000,000 50,000,000	49,992,625 49,992,625	0	49,992,625 49,992,625	0
CREDIT INDUSTRIEL ET COMMERCIAL/NEW TORK	06/07/24	06/06/24	06/06/24	50,000,000	49,992,625	0	49,992,625	0
CREDIT INDUSTRIEL ET COMMERCIAL/NEW YORK	06/07/24	06/06/24	06/06/24	50,000,000	49,992,625	0	49,992,625	0
CREDIT INDUSTRIEL ET COMMERCIAL/NEW YORK	06/07/24	06/06/24	06/06/24	50,000,000	49,992,625	0	49,992,625	0
CREDIT INDUSTRIEL ET COMMERCIAL/NEW YORK	06/07/24	06/06/24	06/06/24	50,000,000	49,992,625	0	49,992,625	0
CREDIT INDUSTRIEL ET COMMERCIAL/NEW YORK	06/07/24	06/06/24	06/06/24	50,000,000	49,992,625	0	49,992,625	0
CREDIT INDUSTRIEL ET COMMERCIAL/NEW YORK	06/07/24	06/06/24	06/06/24	50,000,000	49,992,625	0	49,992,625	0
CREDIT INDUSTRIEL ET COMMERCIAL/NEW YORK	06/07/24	06/06/24	06/06/24	50,000,000	49,992,625	0	49,992,625	0
CREDIT INDUSTRIEL ET COMMERCIAL/NEW YORK	06/07/24	06/06/24	06/06/24	50,000,000	49,992,625	0	49,992,625	0
CREDIT INDUSTRIEL ET COMMERCIAL/NEW YORK	06/07/24	06/06/24	06/06/24	50,000,000	49,992,625	0	49,992,625	0
CREDIT INDUSTRIEL ET COMMERCIAL/NEW YORK CREDIT INDUSTRIEL ET COMMERCIAL/NEW YORK	06/07/24 06/07/24	06/06/24 06/06/24	06/06/24 06/06/24	50,000,000 50,000,000	49,992,625 49,992,625	0	49,992,625 49,992,625	0
CREDIT INDUSTRIEL ET COMMERCIAL/NEW YORK	06/07/24	06/06/24	06/06/24	50,000,000	49,992,625	0	49,992,625	0
CREDIT INDUSTRIEL ET COMMERCIAL/NEW YORK	06/07/24	06/06/24	06/06/24	50,000,000	49,992,625	0	49,992,625	0
CREDIT INDUSTRIEL ET COMMERCIAL/NEW YORK	06/07/24	06/06/24	06/06/24	50,000,000	49,992,625	0	49,992,625	0
CREDIT INDUSTRIEL ECP4-2	06/10/24	06/07/24	06/07/24	50,000,000	49,977,875	0	49,977,875	0
CREDIT INDUSTRIEL ECP4-2	06/10/24	06/07/24	06/07/24	50,000,000	49,977,875	0	49,977,875	0
CREDIT INDUSTRIEL ECP4-2	06/10/24	06/07/24	06/07/24	50,000,000	49,977,875	0	49,977,875	0
CREDIT INDUSTRIEL ECP4-2	06/10/24	06/07/24	06/07/24	50,000,000	49,977,875	0	49,977,875	0
CREDIT INDUSTRIEL ECP4-2	06/10/24	06/07/24	06/07/24	50,000,000	49,977,875	0	49,977,875	0
CREDIT INDUSTRIEL ECP4-2	06/10/24	06/07/24	06/07/24	50,000,000	49,977,875	0	49,977,875	0
	06/10/24	06/07/24	06/07/24	50,000,000	49,977,875	0	49,977,875	0
CREDIT INDUSTRIEL ECP4-2 CREDIT INDUSTRIEL ECP4-2	06/10/24 06/10/24	06/07/24 06/07/24	06/07/24 06/07/24	50,000,000 50,000,000	49,977,875	0	49,977,875 49,977,875	0
CREDIT INDUSTRIEL ECP4-2 CREDIT INDUSTRIEL ECP4-2	06/10/24	06/07/24	06/07/24	50,000,000	49,977,875 49,977,875	0	49,977,875	0
CREDIT INDUSTRIEL ECP4-2	06/10/24	06/07/24	06/07/24	50,000,000	49,977,875	0	49,977,875	0
CREDIT INDUSTRIEL ECP4-2	06/10/24	06/07/24	06/07/24	50,000,000	49,977,875	0	49,977,875	0
CREDIT INDUSTRIEL ECP4-2	06/10/24	06/07/24	06/07/24	50,000,000	49,977,875	0	49,977,875	0
CREDIT INDUSTRIEL ECP4-2	06/10/24	06/07/24	06/07/24	50,000,000	49,977,875	0	49,977,875	0
CREDIT INDUSTRIEL ECP4-2	06/10/24	06/07/24	06/07/24	50,000,000	49,977,875	0	49,977,875	0
CREDIT INDUSTRIEL ECP4-2	06/10/24	06/07/24	06/07/24	50,000,000	49,977,875	0	49,977,875	0



Description	Maturity	Trade	Settle	Par or	Principal	Traded	Settlement	Realized
	Date	Date	Date	Shares		Interest	Amount	Gain(Loss)
	06/10/24	06/07/24	06/07/24 06/07/24	50,000,000	49,977,875	0	49,977,875	0
CREDIT INDUSTRIEL ECP4-2 CREDIT INDUSTRIEL ECP4-2	06/10/24 06/10/24	06/07/24 06/07/24	06/07/24	50,000,000 26,000,000	49,977,875 25,988,495	0	49,977,875 25,988,495	0
CREDIT INDUSTRIEL ET COMMERCIAL/NEW YORK	06/11/24	06/10/24	06/10/24	50,000,000	49,992,625	0	49,992,625	0
CREDIT INDUSTRIEL ET COMMERCIAL/NEW YORK	06/11/24	06/10/24	06/10/24	50,000,000	49,992,625	0	49,992,625	0
CREDIT INDUSTRIEL ET COMMERCIAL/NEW YORK	06/11/24	06/10/24	06/10/24	50,000,000	49,992,625	0	49,992,625	0
CREDIT INDUSTRIEL ET COMMERCIAL/NEW YORK	06/11/24	06/10/24	06/10/24	50,000,000	49,992,625	0	49,992,625	0
CREDIT INDUSTRIEL ET COMMERCIAL/NEW YORK CREDIT INDUSTRIEL ET COMMERCIAL/NEW YORK	06/11/24 06/11/24	06/10/24 06/10/24	06/10/24 06/10/24	50,000,000 50,000,000	49,992,625 49,992,625	0	49,992,625 49,992,625	0
CREDIT INDUSTRIEL ET COMMERCIAL/NEW YORK	06/11/24	06/10/24	06/10/24	50,000,000	49,992,625	0	49,992,625	0
CREDIT INDUSTRIEL ET COMMERCIAL/NEW YORK	06/11/24	06/10/24	06/10/24	50,000,000	49,992,625	0	49,992,625	0
CREDIT INDUSTRIEL ET COMMERCIAL/NEW YORK	06/11/24	06/10/24	06/10/24	50,000,000	49,992,625	0	49,992,625	0
CREDIT INDUSTRIEL ET COMMERCIAL/NEW YORK	06/11/24	06/10/24	06/10/24	50,000,000	49,992,625	0	49,992,625	0
CREDIT INDUSTRIEL ET COMMERCIAL/NEW YORK CREDIT INDUSTRIEL ET COMMERCIAL/NEW YORK	06/11/24 06/11/24	06/10/24 06/10/24	06/10/24 06/10/24	50,000,000 50,000,000	49,992,625 49,992,625	0	49,992,625 49,992,625	0
CREDIT INDUSTRIEL ET COMMERCIAL/NEW YORK	06/11/24	06/10/24	06/10/24	50,000,000	49,992,625	0	49,992,625	0
CREDIT INDUSTRIEL ET COMMERCIAL/NEW YORK	06/11/24	06/10/24	06/10/24	50,000,000	49,992,625	0	49,992,625	0
CREDIT INDUSTRIEL ET COMMERCIAL/NEW YORK	06/11/24	06/10/24	06/10/24	50,000,000	49,992,625	0	49,992,625	0
CREDIT INDUSTRIEL ET COMMERCIAL/NEW YORK	06/11/24	06/10/24	06/10/24	50,000,000	49,992,625	0	49,992,625	0
CREDIT INDUSTRIEL ET COMMERCIAL/NEW YORK CREDIT INDUSTRIEL ET COMMERCIAL/NEW YORK	06/12/24 06/12/24	06/11/24 06/11/24	06/11/24 06/11/24	50,000,000 50,000,000	49,992,625 49,992,625	0	49,992,625 49,992,625	0
CREDIT INDUSTRIEL ET COMMERCIAL/NEW YORK	06/12/24	06/11/24	06/11/24	50,000,000	49,992,625	0	49,992,625	0
CREDIT INDUSTRIEL ET COMMERCIAL/NEW YORK	06/12/24	06/11/24	06/11/24	50,000,000	49,992,625	0	49,992,625	0
CREDIT INDUSTRIEL ET COMMERCIAL/NEW YORK	06/12/24	06/11/24	06/11/24	50,000,000	49,992,625	0	49,992,625	0
CREDIT INDUSTRIEL ET COMMERCIAL/NEW YORK	06/12/24	06/11/24	06/11/24	50,000,000	49,992,625	0	49,992,625	0
CREDIT INDUSTRIEL ET COMMERCIAL/NEW YORK	06/12/24	06/11/24	06/11/24	50,000,000	49,992,625	0	49,992,625	0
CREDIT INDUSTRIEL ET COMMERCIAL/NEW YORK CREDIT INDUSTRIEL ET COMMERCIAL/NEW YORK	06/12/24 06/12/24	06/11/24 06/11/24	06/11/24 06/11/24	50,000,000 50,000,000	49,992,625 49,992,625	0	49,992,625 49,992,625	0
CREDIT INDUSTRIEL ET COMMERCIAL/NEW YORK	06/12/24	06/11/24	06/11/24	50,000,000	49,992,625	0	49,992,625	0
CREDIT INDUSTRIEL ET COMMERCIAL/NEW YORK	06/12/24	06/11/24	06/11/24	50,000,000	49,992,625	0	49,992,625	0
CREDIT INDUSTRIEL ET COMMERCIAL/NEW YORK	06/12/24	06/11/24	06/11/24	50,000,000	49,992,625	0	49,992,625	0
CREDIT INDUSTRIEL ET COMMERCIAL/NEW YORK	06/12/24	06/11/24	06/11/24	50,000,000	49,992,625	0	49,992,625	0
CREDIT INDUSTRIEL ET COMMERCIAL/NEW YORK	06/12/24 06/12/24	06/11/24 06/11/24	06/11/24	50,000,000	49,992,625	0	49,992,625	0
CREDIT INDUSTRIEL ET COMMERCIAL/NEW YORK CREDIT INDUSTRIEL ET COMMERCIAL/NEW YORK	06/12/24	06/11/24	06/11/24 06/11/24	50,000,000 50,000,000	49,992,625 49,992,625	0	49,992,625 49,992,625	0
CREDIT INDUSTRIEL ECP4-2	06/13/24	06/12/24	06/12/24	50,000,000	49,992,625	0	49,992,625	0
CREDIT INDUSTRIEL ECP4-2	06/13/24	06/12/24	06/12/24	50,000,000	49,992,625	0	49,992,625	0
CREDIT INDUSTRIEL ECP4-2	06/13/24	06/12/24	06/12/24	50,000,000	49,992,625	0	49,992,625	0
CREDIT INDUSTRIEL ECP4-2	06/13/24	06/12/24	06/12/24	50,000,000	49,992,625	0	49,992,625	0
CREDIT INDUSTRIEL ECP4-2 CREDIT INDUSTRIEL ECP4-2	06/13/24 06/13/24	06/12/24 06/12/24	06/12/24 06/12/24	50,000,000 50,000,000	49,992,625 49,992,625	0	49,992,625 49,992,625	0
CREDIT INDUSTRIEL ECP4-2	06/13/24	06/12/24	06/12/24	50,000,000	49,992,625	0	49,992,625	0
CREDIT INDUSTRIEL ECP4-2	06/13/24	06/12/24	06/12/24	50,000,000	49,992,625	0	49,992,625	0
CREDIT INDUSTRIEL ECP4-2	06/13/24	06/12/24	06/12/24	50,000,000	49,992,625	0	49,992,625	0
CREDIT INDUSTRIEL ECP4-2	06/13/24	06/12/24	06/12/24	50,000,000	49,992,625	0	49,992,625	0
CREDIT INDUSTRIEL ECP4-2 CREDIT INDUSTRIEL ECP4-2	06/13/24 06/13/24	06/12/24 06/12/24	06/12/24 06/12/24	50,000,000 50,000,000	49,992,625 49,992,625	0	49,992,625 49,992,625	0
CREDIT INDUSTRIEL ECP4-2	06/13/24	06/12/24	06/12/24	50,000,000	49,992,625	0	49,992,625	0
CREDIT INDUSTRIEL ECP4-2	06/13/24	06/12/24	06/12/24	50,000,000	49,992,625	0	49,992,625	0
CREDIT INDUSTRIEL ECP4-2	06/13/24	06/12/24	06/12/24	50,000,000	49,992,625	0	49,992,625	0
CREDIT INDUSTRIEL ECP4-2	06/13/24	06/12/24	06/12/24	50,000,000	49,992,625	0	49,992,625	0
CREDIT INDUSTRIEL ECP4-2	06/14/24	06/13/24	06/13/24	50,000,000	49,992,625	0	49,992,625	0
CREDIT INDUSTRIEL ECP4-2 CREDIT INDUSTRIEL ECP4-2	06/14/24 06/14/24	06/13/24 06/13/24	06/13/24 06/13/24	50,000,000 50,000,000	49,992,625 49,992,625	0	49,992,625 49,992,625	0
CREDIT INDUSTRIEL ECP4-2	06/14/24	06/13/24	06/13/24	50,000,000	49,992,625	0	49,992,625	0
CREDIT INDUSTRIEL ECP4-2	06/14/24	06/13/24	06/13/24	50,000,000	49,992,625	0	49,992,625	0
CREDIT INDUSTRIEL ECP4-2	06/14/24	06/13/24	06/13/24	50,000,000	49,992,625	0	49,992,625	0
CREDIT INDUSTRIEL ECP4-2	06/14/24	06/13/24	06/13/24	50,000,000	49,992,625	0	49,992,625	0
CREDIT INDUSTRIEL ECP4-2 CREDIT INDUSTRIEL ECP4-2	06/14/24 06/14/24	06/13/24 06/13/24	06/13/24 06/13/24	50,000,000 50,000,000	49,992,625 49,992,625	0	49,992,625 49,992,625	0
CREDIT INDUSTRIEL ECP4-2	06/14/24	06/13/24	06/13/24	50,000,000	49,992,625	0	49,992,625	0
CREDIT INDUSTRIEL ECP4-2	06/14/24	06/13/24	06/13/24	50,000,000	49,992,625	0	49,992,625	0
CREDIT INDUSTRIEL ECP4-2	06/14/24	06/13/24	06/13/24	50,000,000	49,992,625	0	49,992,625	0
CREDIT INDUSTRIEL ECP4-2	06/14/24	06/13/24	06/13/24	50,000,000	49,992,625	0	49,992,625	0
CREDIT INDUSTRIEL ECP4-2	06/14/24	06/13/24	06/13/24	50,000,000	49,992,625	0	49,992,625	0
CREDIT INDUSTRIEL ECP4-2 CREDIT INDUSTRIEL ECP4-2	06/14/24 06/14/24	06/13/24 06/13/24	06/13/24 06/13/24	50,000,000 50,000,000	49,992,625 49,992,625	0	49,992,625 49,992,625	0
CREDIT INDUSTRIEL ECP4-2	06/17/24	06/14/24	06/14/24	50,000,000	49,977,875	0	49,977,875	0
CREDIT INDUSTRIEL ECP4-2	06/17/24	06/14/24	06/14/24	50,000,000	49,977,875	0	49,977,875	0
CREDIT INDUSTRIEL ECP4-2	06/17/24	06/14/24	06/14/24	50,000,000	49,977,875	0	49,977,875	0
CREDIT INDUSTRIEL ECP4-2	06/17/24	06/14/24	06/14/24	50,000,000	49,977,875	0	49,977,875	0
CREDIT INDUSTRIEL ECP4-2 CREDIT INDUSTRIEL ECP4-2	06/17/24	06/14/24 06/14/24	06/14/24	50,000,000 50,000,000	49,977,875 49,977,875	0 0	49,977,875	0
CREDIT INDUSTRIEL ECP4-2 CREDIT INDUSTRIEL ECP4-2	06/17/24 06/17/24	06/14/24 06/14/24	06/14/24 06/14/24	50,000,000	49,977,875	0	49,977,875 49,977,875	0
	30/17/24	00/14/24	00/17/27	30,000,000	47,77,075	U	17,777,075	0



Description	Maturity	Trade	Settle	Par or	Principal	Traded	Settlement	Realized
	Date	Date	Date	Shares		Interest	Amount	Gain(Loss)
CREDIT INDUSTRIEL ECP4-2	06/17/24	06/14/24	06/14/24	50,000,000	49,977,875	0	49,977,875	0
CREDIT INDUSTRIEL ECP4-2	06/17/24	06/14/24	06/14/24	50,000,000	49,977,875	0	49,977,875	0
CREDIT INDUSTRIEL ECP4-2 CREDIT INDUSTRIEL ECP4-2	06/17/24 06/17/24	06/14/24 06/14/24	06/14/24 06/14/24	50,000,000 50,000,000	49,977,875 49,977,875	0	49,977,875 49,977,875	0
CREDIT INDUSTRIEL ECP4-2	06/17/24	06/14/24	06/14/24	50,000,000	49,977,875	0	49,977,875	0
CREDIT INDUSTRIEL ECP4-2	06/17/24	06/14/24	06/14/24	50,000,000	49,977,875	0	49,977,875	0
CREDIT INDUSTRIEL ECP4-2	06/17/24	06/14/24	06/14/24	50,000,000	49,977,875	0	49,977,875	0
CREDIT INDUSTRIEL ECP4-2	06/17/24	06/14/24	06/14/24	50,000,000	49,977,875	0	49,977,875	0
CREDIT INDUSTRIEL ECP4-2	06/17/24	06/14/24	06/14/24	50,000,000	49,977,875	0	49,977,875	0
CREDIT INDUSTRIEL ECP4-2	06/18/24	06/17/24	06/17/24	50,000,000	49,992,625	0	49,992,625	0
CREDIT INDUSTRIEL ECP4-2 CREDIT INDUSTRIEL ECP4-2	06/18/24 06/18/24	06/17/24 06/17/24	06/17/24 06/17/24	50,000,000 50,000,000	49,992,625 49,992,625	0	49,992,625	0
CREDIT INDUSTRIEL ECP4-2	06/18/24	06/17/24	06/17/24	50,000,000	49,992,625	0	49,992,625	0
CREDIT INDUSTRIEL ECP4-2	06/18/24	06/17/24	06/17/24	50,000,000	49,992,625	0	49,992,625	0
CREDIT INDUSTRIEL ECP4-2	06/18/24	06/17/24	06/17/24	50,000,000	49,992,625	0	49,992,625	0
CREDIT INDUSTRIEL ECP4-2	06/18/24	06/17/24	06/17/24	50,000,000	49,992,625	0	49,992,625	0
CREDIT INDUSTRIEL ECP4-2	06/18/24	06/17/24	06/17/24	50,000,000	49,992,625	0	49,992,625	0
CREDIT INDUSTRIEL ECP4-2	06/18/24	06/17/24	06/17/24	50,000,000	49,992,625	0	49,992,625	0
CREDIT INDUSTRIEL ECP4-2 CREDIT INDUSTRIEL ECP4-2	06/18/24 06/18/24	06/17/24 06/17/24	06/17/24 06/17/24	50,000,000 50,000,000	49,992,625 49,992,625	0	49,992,625 49,992,625	0
CREDIT INDUSTRIEL ECP4-2	06/18/24	06/17/24	06/17/24	50,000,000	49,992,625	0	49,992,625	0
CREDIT INDUSTRIEL ECP4-2	06/18/24	06/17/24	06/17/24	50,000,000	49,992,625	0	49,992,625	0
CREDIT INDUSTRIEL ECP4-2	06/18/24	06/17/24	06/17/24	50,000,000	49,992,625	0	49,992,625	Ō
CREDIT INDUSTRIEL ECP4-2	06/18/24	06/17/24	06/17/24	50,000,000	49,992,625	0	49,992,625	0
CREDIT INDUSTRIEL ECP4-2	06/18/24	06/17/24	06/17/24	50,000,000	49,992,625	0	49,992,625	0
CREDIT INDUSTRIEL ECP4-2	06/18/24	06/17/24	06/17/24	50,000,000	49,992,625	0	49,992,625	0
CREDIT INDUSTRIEL ECP4-2	06/18/24	06/17/24	06/17/24	50,000,000	49,992,625	0	49,992,625	0
CREDIT INDUSTRIEL ECP4-2 CREDIT INDUSTRIEL ECP4-2	06/18/24 06/18/24	06/17/24 06/17/24	06/17/24 06/17/24	50,000,000 50,000,000	49,992,625 49,992,625	0	49,992,625 49,992,625	0
CREDIT INDUSTRIEL ECP4-2	06/20/24	06/18/24	06/18/24	50,000,000	49,985,250	0	49,985,250	0
CREDIT INDUSTRIEL ECP4-2	06/20/24	06/18/24	06/18/24	50,000,000	49,985,250	0	49,985,250	0
CREDIT INDUSTRIEL ECP4-2	06/20/24	06/18/24	06/18/24	50,000,000	49,985,250	0	49,985,250	0
CREDIT INDUSTRIEL ECP4-2	06/20/24	06/18/24	06/18/24	50,000,000	49,985,250	0	49,985,250	0
CREDIT INDUSTRIEL ECP4-2	06/20/24	06/18/24	06/18/24	50,000,000	49,985,250	0	49,985,250	0
CREDIT INDUSTRIEL ECP4-2	06/20/24	06/18/24	06/18/24	50,000,000	49,985,250	0	49,985,250	0
CREDIT INDUSTRIEL ECP4-2	06/20/24	06/18/24	06/18/24	50,000,000	49,985,250	0	49,985,250	0
CREDIT INDUSTRIEL ECP4-2 CREDIT INDUSTRIEL ECP4-2	06/20/24 06/20/24	06/18/24 06/18/24	06/18/24 06/18/24	50,000,000 50,000,000	49,985,250 49,985,250	0	49,985,250 49,985,250	0
CREDIT INDUSTRIEL ECP4-2	06/20/24	06/18/24	06/18/24	50,000,000	49,985,250	0	49,985,250	0
CREDIT INDUSTRIEL ECP4-2	06/20/24	06/18/24	06/18/24	50,000,000	49,985,250	0	49,985,250	0
CREDIT INDUSTRIEL ECP4-2	06/20/24	06/18/24	06/18/24	50,000,000	49,985,250	0	49,985,250	0
CREDIT INDUSTRIEL ECP4-2	06/20/24	06/18/24	06/18/24	50,000,000	49,985,250	0	49,985,250	0
CREDIT INDUSTRIEL ECP4-2	06/20/24	06/18/24	06/18/24	50,000,000	49,985,250	0	49,985,250	0
CREDIT INDUSTRIEL ECP4-2	06/20/24	06/18/24	06/18/24	50,000,000	49,985,250	0	49,985,250	0
CREDIT INDUSTRIEL ECP4-2 CREDIT INDUSTRIEL ECP4-2	06/20/24 06/20/24	06/18/24 06/18/24	06/18/24 06/18/24	50,000,000 3,000,000	49,985,250 2,999,115	0	49,985,250 2,999,115	0
CREDIT INDUSTRIEL ECP4-2	06/21/24	06/20/24	06/20/24	50,000,000	49,992,625	0	49,992,625	0
CREDIT INDUSTRIEL ECP4-2	06/21/24	06/20/24	06/20/24	50,000,000	49,992,625	0	49,992,625	0
CREDIT INDUSTRIEL ECP4-2	06/21/24	06/20/24	06/20/24	50,000,000	49,992,625	0	49,992,625	0
CREDIT INDUSTRIEL ECP4-2	06/21/24	06/20/24	06/20/24	50,000,000	49,992,625	0	49,992,625	0
CREDIT INDUSTRIEL ECP4-2	06/21/24	06/20/24	06/20/24	50,000,000	49,992,625	0	49,992,625	0
CREDIT INDUSTRIEL ECP4-2	06/21/24	06/20/24	06/20/24	50,000,000	49,992,625	0	49,992,625	0
CREDIT INDUSTRIEL ECP4-2	06/21/24 06/21/24	06/20/24 06/20/24	06/20/24 06/20/24	50,000,000	49,992,625 49,992,625	0	49,992,625 49,992,625	0
CREDIT INDUSTRIEL ECP4-2 CREDIT INDUSTRIEL ECP4-2	06/21/24	06/20/24	06/20/24	50,000,000 50,000,000	49,992,625	0	49,992,625	0
CREDIT INDUSTRIEL ECP4-2	06/21/24	06/20/24	06/20/24	50,000,000	49,992,625	0	49,992,625	0
CREDIT INDUSTRIEL ECP4-2	06/21/24	06/20/24	06/20/24	50,000,000	49,992,625	0	49,992,625	0
CREDIT INDUSTRIEL ECP4-2	06/21/24	06/20/24	06/20/24	50,000,000	49,992,625	0	49,992,625	0
CREDIT INDUSTRIEL ECP4-2	06/21/24	06/20/24	06/20/24	50,000,000	49,992,625	0	49,992,625	0
CREDIT INDUSTRIEL ECP4-2	06/21/24	06/20/24	06/20/24	50,000,000	49,992,625	0	49,992,625	0
CREDIT INDUSTRIEL ECP4-2	06/21/24	06/20/24	06/20/24	50,000,000	49,992,625	0	49,992,625	0
CREDIT INDUSTRIEL ECP4-2	06/21/24	06/20/24	06/20/24	50,000,000	49,992,625	0	49,992,625	0
CREDIT INDUSTRIEL ECP4-2 CREDIT INDUSTRIEL ECP4-2	06/21/24 06/21/24	06/20/24 06/20/24	06/20/24 06/20/24	50,000,000 50,000,000	49,992,625 49,992,625	0	49,992,625 49,992,625	0
CREDIT INDUSTRIEL ECP4-2	06/24/24	06/21/24	06/21/24	50,000,000	49,977,875	0	49,977,875	0
CREDIT INDUSTRIEL ECP4-2	06/24/24	06/21/24	06/21/24	50,000,000	49,977,875	0	49,977,875	0
CREDIT INDUSTRIEL ECP4-2	06/24/24	06/21/24	06/21/24	50,000,000	49,977,875	0	49,977,875	0
CREDIT INDUSTRIEL ECP4-2	06/24/24	06/21/24	06/21/24	50,000,000	49,977,875	0	49,977,875	0
CREDIT INDUSTRIEL ECP4-2	06/24/24	06/21/24	06/21/24	50,000,000	49,977,875	0	49,977,875	0
CREDIT INDUSTRIEL ECP4-2	06/24/24	06/21/24	06/21/24	50,000,000	49,977,875	0	49,977,875	0
CREDIT INDUSTRIEL ECP4-2	06/24/24	06/21/24	06/21/24	50,000,000	49,977,875	0	49,977,875	0
CREDIT INDUSTRIEL ECP4-2 CREDIT INDUSTRIEL ECP4-2	06/24/24 06/24/24	06/21/24 06/21/24	06/21/24 06/21/24	50,000,000 50,000,000	49,977,875 49,977,875	0	49,977,875 49,977,875	0
CREDIT INDUSTRIEL ECF4-Z	00/24/24	00/21/24	00/21/24	30,000,000	77,777,075	0	77,777,075	0



Description	Maturity	Trade	Settle	Par or	Principal	Traded	Settlement	Realized
	Date	Date	Date	Shares	49 977 975	Interest	Amount 49.977.975	Gain(Loss)
CREDIT INDUSTRIEL ECP4-2 CREDIT INDUSTRIEL ECP4-2	06/24/24 06/24/24	06/21/24 06/21/24	06/21/24 06/21/24	50,000,000 50,000,000	49,977,875 49,977,875	0	49,977,875 49,977,875	0
CREDIT INDUSTRIEL ECP4-2	06/24/24	06/21/24	06/21/24	50,000,000	49,977,875	0	49,977,875	0
CREDIT INDUSTRIEL ECP4-2	06/24/24	06/21/24	06/21/24	50,000,000	49,977,875	0	49,977,875	0
CREDIT INDUSTRIEL ECP4-2	06/24/24	06/21/24	06/21/24	50,000,000	49,977,875	0	49,977,875	0
CREDIT INDUSTRIEL ECP4-2	06/24/24	06/21/24	06/21/24	50,000,000	49,977,875	0	49,977,875	0
CREDIT INDUSTRIEL ECP4-2	06/24/24	06/21/24	06/21/24	50,000,000	49,977,875	0	49,977,875	0
CREDIT INDUSTRIEL ECP4-2	06/24/24	06/21/24	06/21/24	50,000,000	49,977,875	0	49,977,875	0
CREDIT INDUSTRIEL ECP4-2	06/24/24	06/21/24	06/21/24	50,000,000	49,977,875	0	49,977,875	0
CREDIT INDUSTRIEL ECP4-2	06/25/24	06/24/24 06/24/24	06/24/24	50,000,000	49,992,625	0	49,992,625	0
CREDIT INDUSTRIEL ECP4-2 CREDIT INDUSTRIEL ECP4-2	06/25/24 06/25/24	06/24/24	06/24/24 06/24/24	50,000,000 50,000,000	49,992,625 49,992,625	0	49,992,625 49,992,625	0
CREDIT INDUSTRIEL ECP4-2	06/25/24	06/24/24	06/24/24	50,000,000	49,992,625	0	49,992,625	0
CREDIT INDUSTRIEL ECP4-2	06/25/24	06/24/24	06/24/24	50,000,000	49,992,625	0	49,992,625	0
CREDIT INDUSTRIEL ECP4-2	06/25/24	06/24/24	06/24/24	50,000,000	49,992,625	0	49,992,625	0
CREDIT INDUSTRIEL ECP4-2	06/25/24	06/24/24	06/24/24	50,000,000	49,992,625	0	49,992,625	0
CREDIT INDUSTRIEL ECP4-2	06/25/24	06/24/24	06/24/24	50,000,000	49,992,625	0	49,992,625	0
CREDIT INDUSTRIEL ECP4-2	06/25/24	06/24/24	06/24/24	50,000,000	49,992,625	0	49,992,625	0
CREDIT INDUSTRIEL ECP4-2	06/25/24	06/24/24	06/24/24	50,000,000	49,992,625	0	49,992,625	0
CREDIT INDUSTRIEL ECP4-2	06/25/24	06/24/24	06/24/24	50,000,000	49,992,625	0	49,992,625	0
CREDIT INDUSTRIEL ECP4-2 CREDIT INDUSTRIEL ECP4-2	06/25/24 06/25/24	06/24/24 06/24/24	06/24/24 06/24/24	50,000,000 50,000,000	49,992,625	0	49,992,625 49,992,625	0
CREDIT INDUSTRIEL ECP4-2	06/25/24	06/24/24	06/24/24	50,000,000	49,992,625	0	49,992,625	0
CREDIT INDUSTRIEL ECP4-2	06/25/24	06/24/24	06/24/24	50,000,000	49,992,625	0	49,992,625	0
CREDIT INDUSTRIEL ECP4-2	06/25/24	06/24/24	06/24/24	50,000,000	49,992,625	0	49,992,625	0
CREDIT INDUSTRIEL ECP4-2	06/26/24	06/25/24	06/25/24	50,000,000	49,992,625	0	49,992,625	0
CREDIT INDUSTRIEL ECP4-2	06/26/24	06/25/24	06/25/24	50,000,000	49,992,625	0	49,992,625	0
CREDIT INDUSTRIEL ECP4-2	06/26/24	06/25/24	06/25/24	50,000,000	49,992,625	0	49,992,625	0
CREDIT INDUSTRIEL ECP4-2	06/26/24	06/25/24	06/25/24	50,000,000	49,992,625	0	49,992,625	0
CREDIT INDUSTRIEL ECP4-2	06/26/24	06/25/24	06/25/24	50,000,000	49,992,625	0	49,992,625	0
CREDIT INDUSTRIEL ECP4-2	06/26/24	06/25/24	06/25/24	50,000,000	49,992,625	0	49,992,625	0
CREDIT INDUSTRIEL ECP4-2 CREDIT INDUSTRIEL ECP4-2	06/26/24 06/26/24	06/25/24 06/25/24	06/25/24 06/25/24	50,000,000 50,000,000	49,992,625 49,992,625	0	49,992,625 49,992,625	0
CREDIT INDUSTRIEL ECP4-2	06/26/24	06/25/24	06/25/24	50,000,000	49,992,625	0	49,992,625	0
CREDIT INDUSTRIEL ECP4-2	06/26/24	06/25/24	06/25/24	50,000,000	49,992,625	0	49,992,625	0
CREDIT INDUSTRIEL ECP4-2	06/26/24	06/25/24	06/25/24	50,000,000	49,992,625	0	49,992,625	0
CREDIT INDUSTRIEL ECP4-2	06/26/24	06/25/24	06/25/24	50,000,000	49,992,625	0	49,992,625	0
CREDIT INDUSTRIEL ECP4-2	06/26/24	06/25/24	06/25/24	50,000,000	49,992,625	0	49,992,625	0
CREDIT INDUSTRIEL ECP4-2	06/26/24	06/25/24	06/25/24	50,000,000	49,992,625	0	49,992,625	0
CREDIT INDUSTRIEL ECP4-2	06/26/24	06/25/24	06/25/24	50,000,000	49,992,625	0	49,992,625	0
CREDIT INDUSTRIEL ECP4-2	06/26/24	06/25/24	06/25/24	50,000,000	49,992,625	0	49,992,625	0
CREDIT INDUSTRIEL ET COMMERCIAL/NEW YORK CREDIT INDUSTRIEL ET COMMERCIAL/NEW YORK	06/27/24 06/27/24	06/26/24 06/26/24	06/26/24 06/26/24	50,000,000 50,000,000	49,992,625 49,992,625	0	49,992,625 49,992,625	0
CREDIT INDUSTRIEL ET COMMERCIAL/NEW YORK	06/27/24	06/26/24	06/26/24	50,000,000	49,992,625	0	49,992,625	0
CREDIT INDUSTRIEL ET COMMERCIAL/NEW YORK	06/27/24	06/26/24	06/26/24	50,000,000	49,992,625	0	49,992,625	0
CREDIT INDUSTRIEL ET COMMERCIAL/NEW YORK	06/27/24	06/26/24	06/26/24	50,000,000	49,992,625	0	49,992,625	0
CREDIT INDUSTRIEL ET COMMERCIAL/NEW YORK	06/27/24	06/26/24	06/26/24	50,000,000	49,992,625	0	49,992,625	0
CREDIT INDUSTRIEL ET COMMERCIAL/NEW YORK	06/27/24	06/26/24	06/26/24	50,000,000	49,992,625	0	49,992,625	0
CREDIT INDUSTRIEL ET COMMERCIAL/NEW YORK	06/27/24	06/26/24	06/26/24	50,000,000	49,992,625	0	49,992,625	0
CREDIT INDUSTRIEL ET COMMERCIAL/NEW YORK	06/27/24	06/26/24	06/26/24	50,000,000	49,992,625	0	49,992,625	0
CREDIT INDUSTRIEL ET COMMERCIAL/NEW YORK	06/27/24	06/26/24	06/26/24	50,000,000	49,992,625	0	49,992,625	0
CREDIT INDUSTRIEL ET COMMERCIAL/NEW YORK	06/27/24	06/26/24	06/26/24	50,000,000	49,992,625	0	49,992,625	0
CREDIT INDUSTRIEL ET COMMERCIAL/NEW YORK CREDIT INDUSTRIEL ET COMMERCIAL/NEW YORK	06/27/24 06/27/24	06/26/24 06/26/24	06/26/24 06/26/24	50,000,000 50,000,000	49,992,625 49,992,625	0	49,992,625 49,992,625	0
CREDIT INDUSTRIEL ET COMMERCIAL/NEW YORK	06/27/24	06/26/24	06/26/24	50,000,000	49,992,625	0	49,992,625	0
CREDIT INDUSTRIEL ET COMMERCIAL/NEW YORK	06/28/24	06/27/24	06/27/24	50,000,000	49,992,625	0	49,992,625	0
CREDIT INDUSTRIEL ET COMMERCIAL/NEW YORK	06/28/24	06/27/24	06/27/24	50,000,000	49,992,625	0	49,992,625	0
CREDIT INDUSTRIEL ET COMMERCIAL/NEW YORK	06/28/24	06/27/24	06/27/24	50,000,000	49,992,625	0	49,992,625	0
CREDIT INDUSTRIEL ET COMMERCIAL/NEW YORK	06/28/24	06/27/24	06/27/24	50,000,000	49,992,625	0	49,992,625	0
CREDIT INDUSTRIEL ET COMMERCIAL/NEW YORK	06/28/24	06/27/24	06/27/24	50,000,000	49,992,625	0	49,992,625	0
CREDIT INDUSTRIEL ET COMMERCIAL/NEW YORK	06/28/24	06/27/24	06/27/24	50,000,000	49,992,625	0	49,992,625	0
CREDIT INDUSTRIEL ET COMMERCIAL/NEW YORK	06/28/24	06/27/24	06/27/24	50,000,000	49,992,625	0	49,992,625	0
CREDIT INDUSTRIEL ET COMMERCIAL/NEW YORK	06/28/24	06/27/24	06/27/24	50,000,000	49,992,625	0	49,992,625	0
CREDIT INDUSTRIEL ET COMMERCIAL/NEW YORK CREDIT INDUSTRIEL ET COMMERCIAL/NEW YORK	06/28/24 06/28/24	06/27/24 06/27/24	06/27/24 06/27/24	50,000,000 50,000,000	49,992,625 49,992,625	0	49,992,625 49,992,625	0
CREDIT INDUSTRIEL ET COMMERCIAL/NEW TORK	06/28/24	06/27/24	06/27/24	50,000,000	49,992,625	0	49,992,625	0
CREDIT INDUSTRIEL ET COMMERCIAL/NEW YORK	06/28/24	06/27/24	06/27/24	50,000,000	49,992,625	0	49,992,625	0
CREDIT INDUSTRIEL ET COMMERCIAL/NEW YORK	06/28/24	06/27/24	06/27/24	50,000,000	49,992,625	0	49,992,625	0
CREDIT INDUSTRIEL ET COMMERCIAL/NEW YORK	06/28/24	06/27/24	06/27/24	50,000,000	49,992,625	0	49,992,625	0
SUMITOMO MITSUI TRUECD	09/13/24	06/11/24	06/13/24	100,000,000	100,000,000	0	100,000,000	0
SUMITOMO MITSUI TRUECD	09/24/24	06/18/24	06/21/24	100,000,000	100,000,000	0	100,000,000	0
FAIRWAY FINANCE CO LLC	01/08/25	06/04/24	06/05/24	10,000,000	10,000,000	0	10,000,000	0
FAIRWAY FINANCE CO LLC	01/08/25	06/04/24	06/05/24	50,000,000	50,000,000	0	50,000,000	0
GLENCOVE FUNDING LLCPABS4	07/11/24	06/17/24	06/18/24	50,000,000	49,827,500	0	49,827,500	0



Description	Maturity	Trade	Settle	Par or	Principal	Traded	Settlement	Realized
	Date	Date	Date	Shares		Interest	Amount	Gain(Loss)
GLENCOVE FUNDING LLCPABS4	07/11/24	06/17/24	06/18/24	24,000,000	23,917,200	0	23,917,200	0
GOTHAM FUNDING CORPCPABS4	06/20/24	06/13/24	06/13/24	50,000,000	49,948,083	0	49,948,083	0
GOTHAM FUNDING CORPCPABS4	06/20/24	06/13/24	06/13/24	50,000,000	49,948,083	0	49,948,083	0
GOTHAM FUNDING CORPCPABS4 GOTHAM FUNDING CORPCPABS4	10/03/24 10/04/24	06/27/24 06/26/24	06/28/24 06/27/24	50,000,000 50,000,000	49,273,847 49,258,875	0	49,273,847 49,258,875	0
GREAT BEAR FUNDING CORPCPABS4	06/13/24	06/06/24	06/06/24	50,000,000	49,948,181	0	49,948,181	0
GREAT BEAR FUNDING CPABS4	06/13/24	06/06/24	06/06/24	35,000,000	34,963,726	0	34,963,726	0
GREAT BEAR FUNDING CPABS4	06/20/24	06/13/24	06/13/24	50,000,000	49,948,181	0	49,948,181	0
GREAT BEAR FUNDING CPABS4	06/20/24	06/13/24	06/13/24	15,000,000	14,984,454	0	14,984,454	0
GREAT BEAR FUNDING CPABS4	06/27/24	06/20/24	06/20/24	50,000,000	49,948,181	0	49,948,181	0
GREAT BEAR FUNDING CPABS4	06/27/24	06/20/24	06/20/24	15,000,000	14,984,454	0	14,984,454	0
GREAT BEAR FUNDING CPABS4	07/03/24	06/27/24	06/27/24	50,000,000	49,955,583	0	49,955,583	0
GREAT BEAR FUNDING CPABS4	07/03/24	06/27/24	06/27/24	15,000,000	14,986,675	0	14,986,675	0
HOME DEPOT, INC, CPCP4-2	06/20/24	06/12/24	06/12/24	50,000,000	49,940,556	0	49,940,556	0
HOME DEPOT, INC, CPCP4-2	06/20/24	06/12/24	06/12/24	25,000,000	24,970,278	0	24,970,278	0
HOME DEPOT, INC, CPCP4-2	07/24/24	06/11/24	06/11/24	50,000,000	49,678,694	0	49,678,694	0
HOME DEPOT, INC, CPCP4-2	07/24/24	06/11/24	06/11/24	50,000,000	49,678,694	0	49,678,694	0
HOME DEPOT, INC, CPCP4-2	07/24/24	06/11/24	06/11/24	24,000,000	23,845,773	0	23,845,773	0
HOME DEPOT, INC, CPCP4-2	08/20/24	06/10/24	06/10/24	720,000	712,304	0	712,304	0
HOME DEPOT, INC, CPCP4-2 JUPITER SECURITIZATION CO LLC	08/26/24 03/11/25	06/10/24 06/12/24	06/10/24 06/12/24	30,000,000 50,000,000	29,652,217 50,000,000	0	29,652,217 50,000,000	0
JUPITER SECURITIZATION CO LLC	03/11/25	06/12/24	06/12/24	10,000,000	10,000,000	0	10,000,000	0
JUPITER SECURITIZATOPABS4	07/15/24	06/06/24	06/06/24	50,000,000	49,709,667	0	49,709,667	0
JUPITER SECURITIZATCPABS4	07/15/24	06/06/24	06/06/24	50,000,000	49,709,667	0	49,709,667	0
JUPITER SECURITIZATCPABS4	07/17/24	06/17/24	06/17/24	41,250,000	41,065,406	0	41,065,406	0
LMA-AMERICAS LLC CPCPABS4	06/25/24	06/18/24	06/18/24	30,000,000	29,968,850	0	29,968,850	0
LMA-AMERICAS LLC CPCPABS4	09/05/24	06/03/24	06/03/24	50,000,000	49,296,306	0	49,296,306	0
LMA-AMERICAS LLC CPCPABS4	09/06/24	06/03/24	06/03/24	50,000,000	49,288,819	0	49,288,819	0
LMA-AMERICAS LLC CPCPABS4	09/27/24	06/25/24	06/25/24	25,000,000	24,646,194	0	24,646,194	0
LMA-AMERICAS LLC CPCPABS4	10/04/24	06/27/24	06/27/24	40,900,000	40,291,510	0	40,291,510	0
LONGSHIP FUNDING LLCPABS4	06/12/24	06/04/24	06/04/24	50,000,000	49,940,889	0	49,940,889	0
LONGSHIP FUNDING LLCPABS4	06/12/24	06/04/24	06/04/24	50,000,000	49,940,889	0	49,940,889	0
LONGSHIP FUNDING LLCPABS4	06/12/24	06/04/24	06/04/24	50,000,000	49,940,889	0	49,940,889	0
LONGSHIP FUNDING LLCPABS4	06/20/24	06/12/24	06/12/24	46,000,000	45,945,618	0	45,945,618	0
LONGSHIP FUNDING LLCPABS4	06/27/24	06/18/24	06/18/24	50,000,000	49,933,375	0	49,933,375	0
LONGSHIP FUNDING LLCPABS4	06/27/24	06/18/24	06/18/24	50,000,000	49,933,375	0	49,933,375	0
LONGSHIP FUNDING LLCPABS4	07/02/24	06/25/24	06/25/24	50,000,000	49,948,181	0	49,948,181	0
LONGSHIP FUNDING LLCPABS4	07/02/24	06/25/24	06/25/24	50,000,000	49,948,181	0	49,948,181	0
LONGSHIP FUNDING LLCPABS4	07/02/24	06/25/24	06/25/24	50,000,000	49,948,181	0	49,948,181	0
LONGSHIP FUNDING LLCPABS4 LONGSHIP FUNDING LLCPABS4	07/02/24 07/08/24	06/25/24 06/12/24	06/25/24 06/12/24	10,000,000 50,000,000	9,989,636 49,806,444	0	9,989,636 49,806,444	0
LONGSHIP FUNDING LLCPABS4	07/08/24	06/12/24	06/12/24	50,000,000	49,806,444	0	49,806,444	0
LONGSHIP FUNDING LLCPABS4	07/08/24	06/27/24	06/27/24	50,000,000	49,918,111	0	49,918,111	0
LONGSHIP FUNDING LLCPABS4	07/08/24	06/27/24	06/27/24	50,000,000	49,918,111	0	49,918,111	0
LONGSHIP FUNDING LLCPABS4	07/09/24	06/20/24	06/20/24	50,000,000	49,858,556	0	49,858,556	0
LONGSHIP FUNDING LLCPABS4	07/09/24	06/20/24	06/20/24	50,000,000	49,858,556	0	49,858,556	0
LONGSHIP FUNDING LLCPABS4	07/09/24	06/20/24	06/20/24	50,000,000	49,858,556	0	49,858,556	0
LONGSHIP FUNDING LLCPABS4	07/10/24	06/04/24	06/04/24	50,000,000	49,732,000	0	49,732,000	0
LONGSHIP FUNDING LLCPABS4	07/10/24	06/04/24	06/04/24	50,000,000	49,732,000	0	49,732,000	0
MATCHPOINT FINANCE CPABS4	06/25/24	06/24/24	06/24/24	50,000,000	49,992,611	0	49,992,611	0
MATCHPOINT FINANCE CPABS4	06/25/24	06/24/24	06/24/24	20,678,000	20,674,944	0	20,674,944	0
MATCHPOINT FINANCE CPABS4	06/25/24	06/24/24	06/24/24	50,000,000	49,992,611	0	49,992,611	0
NATIONWIDE BUILDINGCP4-2	06/17/24	06/10/24	06/10/24	50,000,000	49,948,181	0	49,948,181	0
NATIONWIDE BUILDINGCP4-2	06/17/24	06/10/24	06/10/24	50,000,000	49,948,181	0	49,948,181	0
NATIONWIDE BUILDINGCP4-2	06/17/24	06/10/24	06/10/24	50,000,000	49,948,181	0	49,948,181	0
	06/17/24	06/10/24	06/10/24	50,000,000	49,948,181 49,948,181	0	49,948,181	0
NATIONWIDE BUILDINGCP4-2 NATIONWIDE BUILDINGCP4-2	06/17/24 06/18/24	06/10/24 06/11/24	06/10/24 06/11/24	50,000,000 50,000,000	49,948,181	0	49,948,181	0
NATIONWIDE BUILDINGCP4-2	06/18/24	06/11/24	06/11/24	39,000,000	38,959,581	0	38,959,581	0
NATIONWIDE BUILDINGCP4-2	06/24/24	06/17/24	06/17/24	50,000,000	49,948,181	0	49,948,181	0
NATIONWIDE BUILDINGCP4-2	06/24/24	06/17/24	06/17/24	50,000,000	49,948,181	0	49,948,181	0
NATIONWIDE BUILDINGCP4-2	06/24/24	06/17/24	06/17/24	50,000,000	49,948,181	0	49,948,181	0
NATIONWIDE BUILDINGCP4-2	06/24/24	06/17/24	06/17/24	50,000,000	49,948,181	0	49,948,181	0
NATIONWIDE BUILDINGCP4-2	06/24/24	06/17/24	06/17/24	50,000,000	49,948,181	0	49,948,181	0
NATIONWIDE BUILDINGCP4-2	06/24/24	06/17/24	06/17/24	50,000,000	49,948,181	0	49,948,181	0
NESTLE CAPITAL CORPCP4-2	06/11/24	06/10/24	06/10/24	50,000,000	49,992,597	0	49,992,597	0
NESTLE CAPITAL CORPCP4-2	06/11/24	06/10/24	06/10/24	50,000,000	49,992,597	0	49,992,597	0
NESTLE CAPITAL CORPCP4-2	06/11/24	06/10/24	06/10/24	48,000,000	47,992,893	0	47,992,893	0
PODIUM FUNDING TRUSCPABS3	06/11/24	06/05/24	06/05/24	50,000,000	49,955,583	0	49,955,583	0
SHEFFIELD RECEIVABLCPABS4	06/20/24	06/18/24	06/18/24	48,000,000	47,985,813	0	47,985,813	0
SHEFFIELD RECEIVABLCPABS4	07/08/24	06/12/24	06/12/24	46,000,000	45,821,929	0	45,821,929	0
SHEFFIELD RECEIVABLCPABS4	07/08/24	06/13/24	06/13/24	50,000,000	49,813,889	0	49,813,889	0
SHEFFIELD RECEIVABLCPABS4	07/08/24	06/13/24	06/13/24	50,000,000	49,813,889	0	49,813,889	0
SHEFFIELD RECEIVABLCPABS4	09/25/24	06/20/24	06/20/24	50,000,000	49,273,847	0	49,273,847	0



Description	Maturity	Trade	Settle	Paror	Principal	Traded	Settlement	Realized
	Date	Date	Date	Shares	10 5	Interest	Amount	Gain(Loss)
SHEFFIELD RECEIVABLCPABS4	09/25/24	06/20/24	06/20/24	50,000,000	49,273,847	0	49,273,847	0
	09/25/24	06/20/24	06/20/24	5,000,000	4,927,385	0	4,927,385	0
SHEFFIELD RECEIVABLCPABS4 SHEFFIELD RECEIVABLCPABS4	10/07/24	06/24/24 06/24/24	06/24/24 06/24/24	50,000,000	49,213,958	0	49,213,958	0
SHEFFIELD RECEIVABLCPABS4	10/07/24	06/24/24	06/24/24	50,000,000 15,000,000	14,764,188	0	14,764,188	0
SHEFFIELD RECEIVABLCPABS4	10/09/24	06/26/24	06/26/24	50,000,000	49,213,958	0	49,213,958	0
SHEFFIELD RECEIVABLCPABS4	10/09/24	06/26/24	06/26/24	50,000,000	49,213,958	0	49,213,958	0
STARBIRD FUNDING COCPABS4	06/20/24	06/13/24	06/13/24	50,000,000	49,948,278	0	49,948,278	0
STARBIRD FUNDING COCPABS4	06/20/24	06/13/24	06/13/24	35,000,000	34,963,794	0	34,963,794	0
UNITEDHEALTH GROUP,CP4-2	06/25/24	06/24/24	06/24/24	50,000,000	49,992,611	0	49,992,611	0
UNITEDHEALTH GROUP,CP4-2	06/25/24	06/24/24	06/24/24	50,000,000	49,992,611	0	49,992,611	0
UNITEDHEALTH GROUP,CP4-2	06/26/24	06/25/24	06/25/24	50,000,000	49,992,611	0	49,992,611	0
UNITEDHEALTH GROUP, CP4-2	06/26/24	06/25/24	06/25/24	50,000,000	49,992,611	0	49,992,611	0
UNITEDHEALTH GROUP, CP4-2	06/26/24	06/25/24	06/25/24	50,000,000	49,992,611	0	49,992,611	0
UNITEDHEALTH GROUP, CP4-2	06/26/24	06/25/24	06/25/24	50,000,000	49,992,611	0	49,992,611	0
JNITEDHEALTH GROUP,CP4-2	06/27/24	06/20/24	06/20/24	25,000,000	24,974,090	0	24,974,090	0
UNITEDHEALTH GROUP,CP4-2	07/01/24	06/25/24	06/25/24	50,000,000	49,955,583	0	49,955,583	0
JNITEDHEALTH GROUP,CP4-2	07/01/24	06/25/24	06/25/24	45,000,000	44,960,025	0	44,960,025	0
JNITEDHEALTH GROUP,CP4-2	07/03/24	06/27/24	06/27/24	50,000,000	49,955,583	0	49,955,583	0
	07/03/24	06/27/24	06/27/24	30,000,000	29,973,350	0	29,973,350	0
	07/02/24	06/25/24	06/25/24	50,000,000	49,948,278	0	49,948,278	0
VICTORY RECEIVABLESCPABS4 WLAKE 2024-2A A I	07/02/24 06/16/25	06/25/24 06/05/24	06/25/24 06/12/24	4,500,000 82,400,000	4,495,345 82,400,000	0	4,495,345 82,400,000	0
WEARE 2024-24 AT WESTPAC BANKING CORCP4-2	06/11/24	06/10/24	06/10/24	50,000,000	49,992,597	0	49,992,597	0
WESTFAC BANKING CORCP4-2	06/11/24	06/10/24	06/10/24	50,000,000	49,992,597	0	49,992,597	0
WESTPAC BANKING CORCP4-2	06/11/24	06/10/24	06/10/24	7,000,000	6,998,964	0	6,998,964	0
DREYFUS GOVT CASH MGMT FUND	02/01/27	06/03/24	06/03/24	4,086,184	4,086,184	0	4,086,184	0
DREYFUS GOVT CASH MGMT FUND	02/01/27	06/05/24	06/05/24	4,106,559	4,106,559	0	4,106,559	0
DREYFUS GOVT CASH MGMT FUND	02/01/27	06/06/24	06/06/24	3,589,219	3,589,219	0	3,589,219	0
DREYFUS GOVT CASH MGMT FUND	02/01/27	06/10/24	06/10/24	199,725	199,725	0	199,725	0
DREYFUS GOVT CASH MGMT FUND	02/01/27	06/12/24	06/12/24	5,515,007	5,515,007	0	5,515,007	0
DREYFUS GOVT CASH MGMT FUND	02/01/27	06/14/24	06/14/24	123,706	123,706	0	123,706	0
DREYFUS GOVT CASH MGMT FUND	02/01/27	06/17/24	06/17/24	6,169,907	6,169,907	0	6,169,907	0
DREYFUS GOVT CASH MGMT FUND	02/01/27	06/21/24	06/21/24	4,701,727	4,701,727	0	4,701,727	0
DREYFUS GOVT CASH MGMT FUND	02/01/27	06/25/24	06/25/24	3,902,022	3,902,022	0	3,902,022	0
DREYFUS GOVT CASH MGMT FUND	02/01/27	06/28/24	06/28/24	3,251,110	3,251,110	0	3,251,110	0
MIZUHO TRIPARTY	06/04/24	06/03/24	06/03/24	150,000,000	150,000,000	0	150,000,000	0
HSBC TRIPARTY	06/04/24	06/03/24	06/03/24	100,000,000	100,000,000	0	100,000,000	0
BANK OF AMERICA TRIPARTY	06/04/24	06/03/24	06/03/24	392,000,000	392,000,000	0	392,000,000	0
MIZUHO TRIPARTY	06/05/24	06/04/24	06/04/24	150,000,000	150,000,000	0	150,000,000	0
HSBC TRIPARTY	06/05/24	06/04/24	06/04/24	100,000,000	100,000,000	0	100,000,000	0
BANK OF AMERICA TRIPARTY	06/05/24	06/04/24	06/04/24	410,000,000	410,000,000	0	410,000,000	0
MIZUHO TRIPARTY	06/06/24	06/05/24	06/05/24	150,000,000	150,000,000	0	150,000,000	0
ISBC TRIPARTY	06/06/24	06/05/24	06/05/24	100,000,000	100,000,000	0	100,000,000	0
BANK OF AMERICA TRIPARTY	06/06/24	06/05/24	06/05/24	467,000,000	467,000,000	0	467,000,000	0
MIZUHO TRIPARTY	06/07/24	06/06/24	06/06/24	150,000,000	150,000,000	0	150,000,000	0
HSBC TRIPARTY	06/07/24	06/06/24	06/06/24	100,000,000	100,000,000	0	100,000,000	0
BANK OF AMERICA TRIPARTY MIZUHO TRIPARTY	06/07/24	06/06/24	06/06/24	451,000,000	451,000,000	0	451,000,000	0
ISBC TRIPARTY	06/10/24 06/10/24	06/07/24 06/07/24	06/07/24 06/07/24	150,000,000 100,000,000	150,000,000 100,000,000	0	150,000,000	0
BANK OF AMERICA TRIPARTY	06/10/24	06/07/24	06/07/24	509,000,000	509,000,000	0	509,000,000	0
MIZUHO TRIPARTY	06/11/24	06/10/24	06/10/24	150,000,000	150,000,000	0	150,000,000	0
ISBC TRIPARTY	06/11/24	06/10/24	06/10/24	100,000,000	100,000,000	0	100,000,000	0
ANK OF AMERICA TRIPARTY	06/11/24	06/10/24	06/10/24	657,000,000	657,000,000	0	657,000,000	0
1IZUHO TRIPARTY	06/12/24	06/11/24	06/11/24	150,000,000	150,000,000	0	150,000,000	0
HSBC TRIPARTY	06/12/24	06/11/24	06/11/24	100,000,000	100,000,000	0	100,000,000	0
BANK OF AMERICA TRIPARTY	06/12/24	06/11/24	06/11/24	777,000,000	777,000,000	0	777,000,000	0
MIZUHO TRIPARTY	06/13/24	06/12/24	06/12/24	150,000,000	150,000,000	0	150,000,000	0
ISBC TRIPARTY	06/13/24	06/12/24	06/12/24	100,000,000	100,000,000	0	100,000,000	0
SANK OF AMERICA TRIPARTY	06/13/24	06/12/24	06/12/24	393,000,000	393,000,000	0	393,000,000	0
MIZUHO TRIPARTY	06/14/24	06/13/24	06/13/24	150,000,000	150,000,000	0	150,000,000	0
ISBC TRIPARTY	06/14/24	06/13/24	06/13/24	100,000,000	100,000,000	0	100,000,000	0
ANK OF AMERICA TRIPARTY	06/14/24	06/13/24	06/13/24	309,000,000	309,000,000	0	309,000,000	0
1IZUHO TRIPARTY	06/17/24	06/14/24	06/14/24	150,000,000	150,000,000	0	150,000,000	0
HSBC TRIPARTY	06/17/24	06/14/24	06/14/24	100,000,000	100,000,000	0	100,000,000	0
BANK OF AMERICA TRIPARTY	06/17/24	06/14/24	06/14/24	392,000,000	392,000,000	0	392,000,000	0
MIZUHO TRIPARTY	06/18/24	06/17/24	06/17/24	150,000,000	150,000,000	0	150,000,000	0
HSBC TRIPARTY	06/18/24	06/17/24	06/17/24	100,000,000	100,000,000	0	100,000,000	0
BANK OF AMERICA TRIPARTY	06/18/24	06/17/24	06/17/24	796,000,000	796,000,000	0	796,000,000	0
1IZUHO TRIPARTY	06/20/24	06/18/24	06/18/24	150,000,000	150,000,000	0	150,000,000	0
HSBC TRIPARTY	06/20/24	06/18/24	06/18/24	100,000,000	100,000,000	0	100,000,000	0
BANK OF AMERICA TRIPARTY	06/20/24	06/18/24	06/18/24	729,000,000	729,000,000	0	729,000,000	0
MIZUHO TRIPARTY	06/21/24	06/20/24	06/20/24	150,000,000	150,000,000	0	150,000,000	0
HSBC TRIPARTY	06/21/24	06/20/24	06/20/24	100,000,000	100,000,000	0	100,000,000	0



Description	Maturity	Trade	Settle	Par or	Principal	Traded	Settlement	Realized
	Date	Date	Date	Shares		Interest	Amount	Gain(Loss)
BANK OF AMERICA TRIPARTY	06/21/24	06/20/24	06/20/24	652,000,000	652,000,000	0	652,000,000	0
MIZUHO TRIPARTY	06/24/24	06/21/24	06/21/24	150,000,000	150,000,000	0	150,000,000	0
	06/24/24	06/21/24	06/21/24	100,000,000	100,000,000	0	100,000,000	0
BANK OF AMERICA TRIPARTY MIZUHO TRIPARTY	06/24/24 06/25/24	06/21/24 06/24/24	06/21/24 06/24/24	763,000,000 150,000,000	763,000,000 150,000,000	0	763,000,000 150,000,000	0
HSBC TRIPARTY	06/25/24	06/24/24	06/24/24	100,000,000	100,000,000	0	100,000,000	0
BANK OF AMERICA TRIPARTY	06/25/24	06/24/24	06/24/24	655,000,000	655,000,000	0	655,000,000	0
MIZUHO TRIPARTY	06/26/24	06/25/24	06/25/24	150,000,000	150,000,000	0	150,000,000	0
HSBC TRIPARTY	06/26/24	06/25/24	06/25/24	100,000,000	100,000,000	0	100,000,000	0
BANK OF AMERICA TRIPARTY	06/26/24	06/25/24	06/25/24	675,000,000	675,000,000	0	675,000,000	0
MIZUHO TRIPARTY	06/27/24	06/26/24	06/26/24	150,000,000	150,000,000	0	150,000,000	0
HSBC TRIPARTY	06/27/24	06/26/24	06/26/24	100,000,000	100,000,000	0	100,000,000	0
BANK OF AMERICA TRIPARTY	06/27/24	06/26/24	06/26/24	894,000,000	894,000,000	0	894,000,000	0
MIZUHO TRIPARTY	06/28/24	06/27/24	06/27/24	150,000,000	150,000,000	0	150,000,000	0
HSBC TRIPARTY BANK OF AMERICA TRIPARTY	06/28/24 06/28/24	06/27/24	06/27/24	100,000,000	100,000,000	0	100,000,000	0
MIZUHO TRIPARTY	07/01/24	06/27/24 06/28/24	06/27/24 06/28/24	528,000,000 150,000,000	528,000,000 150,000,000	0	528,000,000 150,000,000	0
HSBCTRIPARTY	07/01/24	06/28/24	06/28/24	100,000,000	100,000,000	0	100,000,000	0
BANK OF AMERICA TRIPARTY	07/01/24	06/28/24	06/28/24	1,313,000,000	1,313,000,000	0	1,313,000,000	0
Total Buys		00/20/21	00/20/21	46,299,358,167	46,265,096,934	0	46,265,096,934	0
Cash Closes								
BENNINGTON STARK CAPITAL CO LLC	07/15/24	06/11/24	06/11/24	106,000,000	106,000,000	404,243	106,404,243	0
CHARIOT FUNDING LLC	09/20/24	06/24/24	06/24/24	130,000,000	130,000,000	80,600	130,080,600	0
FIORE CAPITAL LLC	08/01/45	06/06/24	06/06/24	7,530,000	7,530,000	3,364	7,533,364	0
OLD LINE FUNDING LLC	07/08/24	06/06/24	06/06/24	75,000,000	75,000,000	345,333	75,345,333	0
STATE OF TEXAS	12/01/54	06/03/24	06/03/24	80,000	80,000	0	80,000	0
Total Cash Closes				318,610,000	318,610,000	833,540	319,443,540	0
	04/11/24	0(110/24	04/10/24	100.000.000	100 000 000	0	100 000 000	0
MIZUHO BANK, LTD., CANADA BRANCH	06/11/24	06/10/24	06/10/24	190,000,000	190,000,000	0	190,000,000	0
DNB BANK ASA NEW YORK MIZUHO BANK, LTD. NEW YORK BRANCH	06/11/24 06/11/24	06/10/24 06/10/24	06/10/24 06/10/24	750,000,000 800,000,000	750,000,000 800,000,000	0	750,000,000 800,000,000	0
MIZUHO BANK, LTD., CANADA BRANCH	06/12/24	06/11/24	06/11/24	180,000,000	180,000,000	0	180,000,000	0
DNB BANK ASA NEW YORK	06/12/24	06/11/24	06/11/24	800,000,000	800,000,000	0	800,000,000	0
MIZUHO BANK, LTD. NEW YORK BRANCH	06/12/24	06/11/24	06/11/24	850,000,000	850,000,000	0	850,000,000	0
AUSTRALIA AND NEW ZEALAND BANKING GROUP LTD.		06/12/24	06/12/24	1,295,000,000	1,295,000,000	0	1,295,000,000	0
RABOBANK NEW YORK	06/18/24	06/12/24	06/12/24	600,000,000	600,000,000	0	600,000,000	0
ABN AMRO BANK N.V.	06/20/24	06/12/24	06/12/24	1,295,000,000	1,295,000,000	0	1,295,000,000	0
DNB BANK ASA NEW YORK	06/13/24	06/12/24	06/12/24	900,000,000	900,000,000	0	900,000,000	0
MIZUHO BANK, LTD. NEW YORK BRANCH	06/13/24	06/12/24	06/12/24	1,000,000,000	1,000,000,000	0	1,000,000,000	0
	06/20/24	06/13/24	06/13/24	690,000,000	690,000,000	0	690,000,000	0
MIZUHO BANK, LTD., CANADA BRANCH DNB BANK ASA NEW YORK	06/14/24 06/14/24	06/13/24 06/13/24	06/13/24 06/13/24	95,000,000 800,000,000	95,000,000 800,000,000	0	95,000,000 800,000,000	0
MIZUHO BANK, LTD. NEW YORK BRANCH	06/14/24	06/13/24	06/13/24	900,000,000	900,000,000	0	900,000,000	0
MIZUHO BANK, LTD., CANADA BRANCH	06/17/24	06/14/24	06/14/24	85,000,000	85,000,000	0	85,000,000	0
DNB BANK ASA NEW YORK	06/17/24	06/14/24	06/14/24	800,000,000	800,000,000	0	800,000,000	0
MIZUHO BANK, LTD. NEW YORK BRANCH	06/17/24	06/14/24	06/14/24	900,000,000	900,000,000	0	900,000,000	0
MIZUHO BANK, LTD., CANADA BRANCH	06/18/24	06/17/24	06/17/24	95,000,000	95,000,000	0	95,000,000	0
DNB BANK ASA NEW YORK	06/18/24	06/17/24	06/17/24	800,000,000	800,000,000	0	800,000,000	0
MIZUHO BANK, LTD. NEW YORK BRANCH	06/18/24	06/17/24	06/17/24	900,000,000	900,000,000	0	900,000,000	0
RABOBANK NEW YORK	06/25/24	06/18/24	06/18/24	600,000,000	600,000,000	0	600,000,000	0
MIZUHO BANK, LTD., CANADA BRANCH	06/20/24	06/18/24	06/18/24	165,000,000	165,000,000	0	165,000,000	0
DNB BANK ASA NEW YORK	06/20/24	06/18/24	06/18/24	800,000,000	800,000,000	0	800,000,000	0
MIZUHO BANK, LTD. NEW YORK BRANCH	06/20/24	06/18/24	06/18/24	850,000,000	850,000,000	0	850,000,000	0
RABOBANK NEW YORK AUSTRALIA AND NEW ZEALAND BANKING GROUP	06/26/24 06/26/24	06/20/24 06/20/24	06/20/24 06/20/24	690,000,000 1,290,000,000	690,000,000 1,290,000,000	0	690,000,000 1,290,000,000	0
LTD. ABN AMRO BANK N.V.	06/26/24	06/20/24	06/20/24	1,290,000,000	1,290,000,000	0	1,290,000,000	0
MIZUHO BANK, LTD., CANADA BRANCH	06/21/24	06/20/24	06/20/24	510,000,000	510,000,000	0	510,000,000	0
DNB BANK ASA NEW YORK	06/21/24	06/20/24	06/20/24	800,000,000	800,000,000	0	800,000,000	0
MIZUHO BANK, LTD. NEW YORK BRANCH	06/21/24	06/20/24	06/20/24	520,000,000	520,000,000	0	520,000,000	0
MIZUHO BANK, LTD., CANADA BRANCH	06/24/24	06/21/24	06/21/24	500,000,000	500,000,000	0	500,000,000	0
DNB BANK ASA NEW YORK	06/24/24	06/21/24	06/21/24	900,000,000	900,000,000	0	900,000,000	0
MIZUHO BANK, LTD. NEW YORK BRANCH	06/24/24	06/21/24	06/21/24	525,000,000	525,000,000	0	525,000,000	0
MIZUHO BANK, LTD., CANADA BRANCH	06/25/24	06/24/24	06/24/24	625,000,000	625,000,000	0	625,000,000	0
DNB BANK ASA NEW YORK	06/25/24	06/24/24	06/24/24	1,000,000,000	1,000,000,000	0	1,000,000,000	0
MIZUHO BANK, LTD. NEW YORK BRANCH	06/25/24	06/24/24	06/24/24	400,000,000	400,000,000	0	400,000,000	0
RABOBANK NEW YORK	07/02/24	06/25/24	06/25/24	590,000,000	590,000,000	0	590,000,000	0
MIZUHO BANK, LTD., CANADA BRANCH	06/26/24	06/25/24	06/25/24	900,000,000	900,000,000	0	900,000,000	0
DNB BANK ASA NEW YORK	06/26/24	06/25/24	06/25/24	1,000,000,000	1,000,000,000	0	1,000,000,000	0
	01/01/01							
MIZUHO BANK, LTD. NEW YORK BRANCH AUSTRALIA AND NEW ZEALAND BANKING GROUP	06/26/24 07/03/24	06/25/24 06/26/24	06/25/24 06/26/24	125,000,000 1,275,000,000	125,000,000 1,275,000,000	0	125,000,000	0



Description	Maturity	Trade	Settle	Par or	Principal	Traded	Settlement	Realized
	Date	Date	Date	Shares	(05 000 000	Interest	Amount	Gain(Loss)
RABOBANK NEW YORK	07/03/24	06/26/24 06/26/24	06/26/24 06/26/24	685,000,000	685,000,000	0	685,000,000 885,000,000	0
11ZUHO BANK, LTD., CANADA BRANCH DNB BANK ASA NEW YORK	06/27/24 06/27/24	06/26/24	06/26/24	885,000,000 1,000,000,000	885,000,000 1,000,000,000	0	1,000,000,000	0
ONB BANKASA NEW YORK	06/28/24	06/27/24	06/27/24	1,000,000,000	1,000,000,000	0	1,000,000,000	0
11ZUHO BANK, LTD., CANADA BRANCH	06/28/24	06/27/24	06/27/24	890,000,000	890,000,000	0	890,000,000	0
IZUHO BANK, LTD. NEW YORK BRANCH	07/01/24	06/28/24	06/28/24	750,000,000	750,000,000	0	750,000,000	0
IZUHO BANK, LTD., CANADA BRANCH	07/02/24	06/28/24	06/28/24	40,000,000	40,000,000	0	40,000,000	0
ONB BANK ASA NEW YORK	07/01/24	06/28/24	06/28/24	900,000,000	900,000,000	0	900,000,000	0
11ZUHO BANK, LTD., CANADA BRANCH	06/04/24	06/03/24	06/03/24	235,000,000	235,000,000	0	235,000,000	0
ONB BANK ASA NEW YORK	06/04/24	06/03/24	06/03/24	700,000,000	700,000,000	0	700,000,000	0
IZUHO BANK, LTD. NEW YORK BRANCH	06/04/24	06/03/24	06/03/24	800,000,000	800,000,000	0	800,000,000	0
NB BANK ASA NEW YORK	06/05/24	06/04/24	06/04/24	700,000,000	700,000,000	0	700,000,000	0
IZUHO BANK, LTD., CANADA BRANCH	06/05/24	06/04/24	06/04/24	250,000,000	250,000,000	0	250,000,000	0
IZUHO BANK, LTD. NEW YORK BRANCH	06/05/24	06/04/24	06/04/24	800,000,000	800,000,000	0	800,000,000	0
ABOBANK NEW YORK	06/12/24	06/05/24	06/05/24	600,000,000	600,000,000	0	600,000,000	0
11ZUHO BANK, LTD., CANADA BRANCH	06/06/24	06/05/24	06/05/24	195,000,000	195,000,000	0	195,000,000	0
USTRALIA AND NEW ZEALAND BANKING GROUP TD.	06/12/24	06/05/24	06/05/24	1,300,000,000	1,300,000,000	0	1,300,000,000	0
BN AMRO BANK N.V.	06/12/24	06/05/24	06/05/24	1,300,000,000	1,300,000,000	0	1,300,000,000	0
NB BANK ASA NEW YORK	06/06/24	06/05/24	06/05/24	800,000,000	800,000,000	0	800,000,000	0
IZUHO BANK, LTD. NEW YORK BRANCH	06/06/24	06/05/24	06/05/24	850,000,000	850,000,000	0	850,000,000	0
ABOBANK NEW YORK	06/13/24	06/06/24	06/06/24	695,000,000	695,000,000	0	695,000,000	0
IZUHO BANK, LTD., CANADA BRANCH	06/07/24	06/06/24	06/06/24	185,000,000	185,000,000	0	185,000,000	0
NB BANK ASA NEW YORK	06/07/24	06/06/24	06/06/24	700,000,000	700,000,000	0	700,000,000	0
IIZUHO BANK, LTD. NEW YORK BRANCH	06/07/24	06/06/24	06/06/24	820,000,000	820,000,000	0	820,000,000	0
NB BANK ASA NEW YORK	06/07/24	06/06/24	06/06/24	200,000,000	200,000,000	0	200,000,000	0
IZUHO BANK, LTD., CANADA BRANCH	06/10/24	06/07/24	06/07/24	195,000,000	195,000,000	0	195,000,000	0
NB BANK ASA NEW YORK	06/10/24	06/07/24	06/07/24	1,100,000,000	1,100,000,000	0	1,100,000,000	0
IZUHO BANK, LTD. NEW YORK BRANCH	06/10/24	06/07/24	06/07/24	850,000,000	850,000,000	0	850,000,000	0
otal Deposits				50,780,000,000	50,780,000,000	0	50,780,000,000	0
laturities	04117/24	04117124	0/117/24	00 000 000	00.000.000		00.000.000	
LBION CAPITAL LLC CPABS4	06/17/24	06/17/24	06/17/24	80,999,000	80,999,000	0	80,999,000	0
NGLESEA FUNDING LLCPABS4	06/03/24	06/03/24	06/03/24	170,000,000	170,000,000	0	170,000,000	0
NGLESEA FUNDING LLCPABS4	06/04/24	06/04/24	06/04/24	280,000,000	280,000,000	0	280,000,000	0
NGLESEA FUNDING LLCPABS4	06/05/24	06/05/24	06/05/24	300,000,000	300,000,000	0	300,000,000	0
NGLESEA FUNDING LLCPABS4	06/06/24	06/06/24	06/06/24	200,000,000	200,000,000	0	200,000,000	0
NGLESEA FUNDING LLCPABS4	06/07/24	06/07/24	06/07/24	256,000,000	256,000,000	0	256,000,000	0
	06/10/24	06/10/24	06/10/24	300,000,000	300,000,000	0	300,000,000	0
NGLESEA FUNDING LLCPABS4 NGLESEA FUNDING LLCPABS4	06/11/24 06/12/24	06/11/24 06/12/24	06/11/24 06/12/24	184,000,000 200,000,000	184,000,000 200,000,000	0	184,000,000 200,000,000	0
NGLESEA FUNDING LLCPABS4						0	200,000,000	0
NGLESEA FUNDING LLCPABS4	06/13/24 06/14/24	06/13/24 06/14/24	06/13/24 06/14/24	200,000,000 256,000,000	200,000,000 256,000,000	0	256,000,000	0
NGLESEA FUNDING LLCPABS4	06/17/24	06/17/24	06/17/24	200,000,000	200,000,000	0	200,000,000	0
NGLESEA FUNDING LLCPABS4	06/18/24	06/18/24	06/18/24	200,000,000	200,000,000	0	200,000,000	0
NGLESEA FUNDING LLCPABS4	06/20/24	06/20/24	06/20/24	200,000,000	200,000,000	0	200,000,000	0
NGLESEA FUNDING LLCPABS4	06/21/24	06/21/24	06/21/24	275,000,000	275,000,000	0	275,000,000	0
NGLESEA FUNDING LLCPABS4	06/24/24	06/24/24	06/24/24	200,000,000	200,000,000	0	200,000,000	0
NGLESEA FUNDING LLCPABS4	06/25/24	06/25/24	06/25/24	200,000,000	200,000,000	0	200,000,000	0
NGLESEA FUNDING LLCPABS4	06/26/24	06/26/24	06/26/24	200,000,000	200,000,000	0	200,000,000	0
NGLESEA FUNDING LLCPABS4	06/27/24	06/27/24	06/27/24	200,000,000	200,000,000	0	200,000,000	0
NGLESEA FUNDING LLCPABS4	06/28/24	06/28/24	06/28/24	200,000,000	200,000,000	0	200,000,000	0
TLANTIC ASSET SECUCPABS4	06/26/24	06/26/24	06/26/24	75,000,000	75,000,000	0	75,000,000	0
ANK OF AMERICA N, ACD	06/07/24	06/07/24	06/07/24	104,000,000	104,000,000	0	104,000,000	0
ANK OF AMERICA N, ACD	06/17/24	06/17/24	06/17/24	125,000,000	125,000,000	0	125,000,000	0
OFA SECURITIES, INCP4-2	06/13/24	06/13/24	06/13/24	100,000,000	100,000,000	0	100,000,000	0
ANK OF MONTREAL/CHICAGO IL	06/14/24	06/14/24	06/14/24	100,000,000	100,000,000	0	100,000,000	0
ARTON CAPITAL S,A,CPABS4	06/10/24	06/10/24	06/10/24	15,000,000	15,000,000	0	15,000,000	0
ARTON CAPITAL S,A,CPABS4	06/17/24	06/17/24	06/17/24	53,200,000	53,200,000	0	53,200,000	0
ARTON CAPITAL S,A,CPABS4	06/21/24	06/21/24	06/21/24	50,000,000	50,000,000	0	50,000,000	0
ARTON CAPITAL S,A,CPABS4	06/26/24	06/26/24	06/26/24	100,000,000	100,000,000	0	100,000,000	0
DFORD ROW FUNDING CORP	06/03/24	06/03/24	06/03/24	50,000,000	50,000,000	0	50,000,000	0
ANCARA ASSET SECURCPABS4	06/14/24	06/14/24	06/14/24	20,000,000	20,000,000	0	20,000,000	0
HARIOT FUNDING LLCCPABS4	06/04/24	06/04/24	06/04/24	150,000,000	150,000,000	0	150,000,000	0
HARIOT FUNDING LLCCPABS4	06/06/24	06/06/24	06/06/24	45,000,000	45,000,000	0	45,000,000	0
HARIOT FUNDING LLCCPABS4	06/10/24	06/10/24	06/10/24	20,000,000	20,000,000	0	20,000,000	0
HARIOT FUNDING LLCCPABS4	06/11/24	06/11/24	06/11/24	50,000,000	50,000,000	0	50,000,000	0
HESHAM FINANCE LLCCPABS4	06/07/24	06/07/24	06/07/24	100,000,000	100,000,000	0	100,000,000	0
HESHAM FINANCE LLCCPABS4	06/14/24	06/14/24	06/14/24	100,000,000	100,000,000	0	100,000,000	0
HESHAM FINANCE LLCCPABS4	06/21/24	06/21/24	06/21/24	100,000,000	100,000,000	0	100,000,000	0
HESHAM FINANCE LLCCPABS4	06/28/24	06/28/24	06/28/24	100,000,000	100,000,000	0	100,000,000	0
HESHAM FINANCE LLCCPABS4	06/06/24	06/06/24	06/06/24	200,000,000	200,000,000	0	200,000,000	0
CHESHAM FINANCE LLCCPABS4	06/13/24	06/13/24	06/13/24	200,000,000	200,000,000	0	200,000,000	0
CHESHAM FINANCE LLCCPABS4	06/20/24	06/20/24	06/20/24	200,000,000	200,000,000	0	200,000,000	0



Description Date	Description	Maturity	Trade	Settle	Paror	Principal	Traded	Settlement	Realized
CHEMMA HAMANÉ LICAMEN MAY2M MAY2M GAV2M GAV2M <thgav2m< th=""> GAV2M GAV2M<!--</td--><td></td><td>Date</td><td>Date</td><td></td><td></td><td>200,000,000</td><td>Interest</td><td></td><td>Gain(Loss)</td></thgav2m<>		Date	Date			200,000,000	Interest		Gain(Loss)
CIECCLUC CARSH-CARSH 0H/34 0H/34 0H/34 0H/34 0D/02000 0D/02000 0D/02000 CIECTL ARCICLUC CARCITAN 0H/34 0H/34 0H/34 0D/02000 0D/020000 0D/020000 0D/020000 0D/020000 0D/020000 0D/020000 0D/020000 0D/020000 0D/020000 0D/020000 <td></td> <td></td> <td></td> <td></td> <td></td> <td></td> <td>-</td> <td></td> <td></td>							-		
CHEDPT ARCICLIC CORLEMAN 0641/24 0641/24 0640/24 0.0000000 0.0000000 0 0.0000000 0 CHEDPT ARCICLIC CORLEMAN 0411/24 0411/24 0411/24 0000000 00000000 0 00000000 0 0000000 0 00000000 0 0000000 0 0000000 0 00000000 0 00000000 0 00000000 0 00000000 0 00000000 0 00000000 0 00000000 0 00000000 0 00000000 0 00000000 0 0000000 0							-		-
CHEDH ADECCLE CONCEPAN 0411/34<									-
CHEDP ARCCULCORCUPAN 05/374 <							0		0
CHEDT NOLSTRIEL CF42 06/074 06/074 06/074 06/0740	CREDIT AGRICOLE CORCDYAN	06/18/24	06/18/24	06/18/24	900,000,000	900,000,000	0	900,000,000	0
CHEDIT NUCTITIE ICV-1 06/02-4 06/02-4 06/02-4 00/02/000 0 00/02/00 0 CHEDIT NUCTITIE ICV-1 06/02-4 06/02-4 06/02-4 00/02/00 0 00/02/00 0 CHEDIT NUCTITIE ICV-000000000000000000000000000000000000							-		-
CHEDT INDUSTING ICONF. DBAD24 DBAD24 DBAD24 DBAD24 DBAD24 DBAD25 DBAD25 <thdbad25< th=""> DBAD25 <thdbad25< th=""></thdbad25<></thdbad25<>									
CHEDT HOUTSTILE IT COMPRICALINER VIEWS 60/774 60/774 61/774									-
CHEDT INDUSTRIE LCPA3 W1024 W1024 W1024 W200200 P200200							-		
CHEDIT CHEDIT<									-
CHEDT NULSTRIE EC+2 0F/12/4 0F/12/4 <td></td> <td></td> <td></td> <td></td> <td></td> <td></td> <td>-</td> <td></td> <td>-</td>							-		-
CHEDIT NUCSTRIEL ECH-1 06/14/24 06/14/24 06/14/24 06/14/24 06/00000 0 00000000 0 CHEDIT NUCSTRIE ECH-1 06/18/24 06/18/24 06/18/24 00000000 0 00000000 0 CHEDIT NUCSTRIE ECH-1 06/18/24 06/18/24 08/18/24 08/18/24 0000000 0 0000000	CREDIT INDUSTRIEL ET COMMERCIAL/NEW YORK	06/12/24	06/12/24	06/12/24	800,000,000	800,000,000	0	800,000,000	0
CHEDT INUSTRIE ECH-2 00/17/24<	CREDIT INDUSTRIEL ECP4-2		06/13/24	06/13/24	800,000,000		0	800,000,000	-
CHEDT INUSTRIE ECH-2 69/18/24 64/18/24 64/18/24 80.000.000 0 1.000.000.00 0 CHEDT INUSTRIE ECH-3 64/11/4 64/11/4 64/11/4 80.000.00 80.000.000 90.000.000 0 CHEDT INUSTRIE ECH-3 64/11/4 64/11/4 80.000.00 80.000.000 0 90.000.000 0 CHEDT INUSTRIE ECH-3 64/11/4 64/11/4 80.000.00 70.000.000 0 70.000.000 0 CHEDT INUSTRIE ECH-3 64/31/4 64/31/4 80.000.00 70.000.000 0 70.000.000 0 CHEDT INUSTRIE ECH-MERCALINEWYORK 64/32/4 66/32/4 66/32/4 60/32/4 60/03/2 0 70.000.00 70.000.00 70.000.00 0 100.000.00 0 SUMMOR MISSITURIE COMBECALINEWYORK 64/32/4 66/32/4 66/32/4 66/32/4 60/32/4 60/30/2 0 100.000.00 0 100.000.00 0 100.000.00 0 100.000.00 0 100.000.00 0 100.000.00 100.000.00 10									-
CHEDT NUCSTRUE ECH-2 04/20/4 <td></td> <td></td> <td></td> <td></td> <td></td> <td></td> <td>-</td> <td></td> <td>-</td>							-		-
CREDT INUSTRIE ECH-2 06/21/4 66/21/4 96/21/4 96/21/4 96/21/4 96/20000 90.000000 0 90.0000000 0 CREDT INUSTRIE ECH-2 06/25/4 66/25/4 86/20000 80.00000 0 80.000000 0 CREDT INUSTRIE ECH-2 06/25/4 66/25/4 86/25/4 86/20000 80.00000 0 70.000000 0 CREDT INUSTRIE ECH-2 06/25/4 66/27/4 86/27/4 <td></td> <td></td> <td></td> <td></td> <td></td> <td></td> <td></td> <td></td> <td>-</td>									-
CREDT INUDUSTREL CPL-2 0672474 0672474 0672474 90000000 0 90000000 0 CREDT INUDUSTREL CPL-32 067274 067274 067274 90000000 90000000 0 80000000 0 CREDT INUDUSTREL CPL-32 067274 067274 9000000 70000000 0 70000000 0 70000000 0 70000000 0 70000000 0 70000000 0 70000000 0 70000000 0 70000000 0 70000000 0 10000000 100000000							-		
CHEDIT NULSTREL ECH-3 6F374 6F374 6F374 6F374 800.00000 800.00000 0 800.00000 0 CREDIT NULSTREL ECH-3 6F374 6F374 6F374 6F374 700.00000 800.00000 0 800.00000 0 CREDIT NULSTREL ECH-3 6F374 6F3774 6F374 6F3774									-
CREDIT INDUSTRIE, ECH-2 052674 052674 052674 05000000 0 78000000 0 CREDIT INDUSTRIE, ET COMPRECIALINEW YORK 057274 057274 057274 05000000 70000000 0 70000000 0 0 CREDIT INDUSTRIE, ET COMPRECIALINEW YORK 057274 057274 057274 057274 0500000 10000000 0									
CHEDT INDUSTRILL FT COMMERCIAL/NEWYORK 0x27/3 0x27/3 700,000,000 700,000,000 0 700,000,000 0 MURG BARK LTD, ECD ECD 0x07/3 0x07/3 0x07/3 100,000,000 100,000,000 0 10									-
HUFE BARK LTD ECD ECD 06/07/4 </td <td></td> <td></td> <td></td> <td></td> <td></td> <td></td> <td>0</td> <td></td> <td>0</td>							0		0
SUMTORY MITSULTRUECD 060774 060774 2000000 20000000 0 20000000 0 FARWAY FINANCE CO, CR854 060774 060774 5000000 5000000 0 5000000 0 5000000 0 5000000 0 5000000 0 5000000 0 5000000 0 5000000 0 5000000 0 5000000 0 5000000 0 5000000 0 5000000 0 6000000 0 6000000 0 6000000 0 6000000 0 6000000 0 6000000 0 6000000 0 6000000 0 6000000 0 6000000 0 6000000 0 6000000 0 600000 0 6000000 0 600000 0 600000 0 600000 0 600000 0 600000 0 600000 0 600000 0 600000 0 600000 0 600000 0 6000000 0 600000 100	CREDIT INDUSTRIEL ET COMMERCIAL/NEW YORK	06/28/24	06/28/24	06/28/24	700,000,000	700,000,000	0	700,000,000	0
FARKWY FINANCE CO.CR854 640724 040774 35.000.00 35.000.00 0 35.000.00 0 FARKWY FINANCE CO.CR854 067174 067174 0000100 100.000.00 0 100.000.00 0 GRATS FEAR FUNDING CR67ER54 067174 067174 100.000.00 100.000.000 0 000.0000 0 000.0000 0 000.0000 0 000.0000 0 000.0000 0 000.0000 0 000.0000 0 000.0000 0 000.0000 0 000.0000 0 000.0000 0 0 000.0000 0 <td>MUFG BANK LTD, ECD ECD</td> <td>06/03/24</td> <td>06/03/24</td> <td>06/03/24</td> <td>100,000,000</td> <td>100,000,000</td> <td>0</td> <td>100,000,000</td> <td>0</td>	MUFG BANK LTD, ECD ECD	06/03/24	06/03/24	06/03/24	100,000,000	100,000,000	0	100,000,000	0
FARKWAY FINANCE COC RABSH 06/17/4 06/17/4 00/21/4 50.000.000 0 50.000.000 0 RARKWAY FINANCE COC RABSH 06/21/4 06/21/4 00/200.000 100.000.000 0 GCTHAM FUNDINC CORFCRABSH 06/21/4 06/21/4 00/200.000 85.000.000 0 85.000.000 0 GREAT ESAR FUNDINC CORSES 06/12/4 06/02/4 06/02/4 85.000.000 65.000.000 0 65.000.000 0 GREAT ESAR FUNDINC CORSES 06/21/4 06/21/4 65.000.000 65.000.000 0 65.000.000 0 65.000.000 0 65.000.000 0 65.000.000 0 65.000.000 0 65.000.000 0 65.000.000 0 65.000.000 0 65.000.000 0 65.000.000 0 65.000.000 0 65.000.000 0 65.000.000 0 65.000.000 0 65.000.000 0 65.000.000 0 65.000.000 0 65.000.000 15.000.000 15.000.000 15.0000.000 15.000.000 15.									-
FARKWAY FINANCE COCRABS1 04/21/4 05/21/24 05/21/24 0000000 0 100.000000 0 COTHAM FUNNING CORPERAS4 06/07/4 06/07/4 06/07/4 06/00/4 00000000 0 00000000 0 CREAT EEAR FUNNING CORPERAS4 06/07/4 06/07/4 06/07/4 05/0000 65/00000 65/00000 65/00000 65/00000 65/000000 65/000000 65/000000 <									-
COTHAN FUNDINC CORECTARS4 06/02/4 06/02/4 00/000 0 00.000,00 0 00.000,00 0 CREAT ERAR FUNDINC CRARS4 06/07/4 06/00 0 00/000 0 00/000 0 00/000 0 00/000 0 00/000 0 00/000 0 0/000 0 0/0000 0 0/0000 0 0/0000 0 0/0000 0/00000							-		-
CREAT EBAR FUNDING CPABS406/02/406/02/406/02/406/02/408/00/00085.000/00085.000/00085.000/00065.000/00065.000/00065.000/00065.000/00065.000/00065.000/00065.000/00065.000/00065.000/00065.000/00065.000/00065.000/00065.000/00065.000/00065.000/00065.000/00065.000/00065.000/00075.000/00 <th< td=""><td></td><td></td><td></td><td></td><td></td><td></td><td>-</td><td></td><td>-</td></th<>							-		-
GREAT BEAR FUNDING CPARS4 06/13/24 06/13/24 06/13/24 06/13/24 06/13/24 05/00000 0 65/00.000 0 GREAT BEAR FUNDING CPARS4 06/20/24 06/70/24 06/70/24 05/00/24 75/00.000 65/00.000 0 65/00.000 0 GREAT BEAR FUNDING CPARS4 06/20/24 06/70/24 06/70/24 05/00/24 75/00.000 75/00.000 0 75/00.000 0 15/00.000 0 15/00.000 0 15/00.000 0 15/00.000 0 15/00.000 0 15/00.000 0 15/00.000 0 15/00.000 0 12/00.0000 0 12/00.0000 0 12/00.0000 0 12/00.0000 0 12/00.0000 0 12/00.0000 0 10/00.000 0 12/00.0000 0							-		-
CREAT EBAR FUNDING CPABS4 06/20/24 06/2							-		-
END-BERDETING.C.CPC9-2 0670074 0670074 0670074 75000.000 75000.000 0 75000.000 0 JUPTER SECURITZATCRABS4 060674 060674 060674 150000.000 150000.000 0 150000.000 0 150000.000 0 150000.000 0 150000.000 0 150000.000 0 150000.000 0 150000.000 0 150000.000 0 150000.000 0 150000.000 0 150000.000 0 120000.000 120000.000 0 120							0		0
IPIFTER SECURITZATCPARS4 06/05/24 06/05/24 73,650,000 73,650,000 0 73,650,000 0 IPIFTER SECURITZATCPARS4 06/07/24 06/07/24 06/07/24 55,000,000 120,000,000	GREAT BEAR FUNDING CPABS4	06/27/24	06/27/24	06/27/24	65,000,000	65,000,000	0	65,000,000	0
IPIFTER SECURITZATCRABS4 06/06/24 06/06/24 06/06/24 150.000,000 0 150.000,000 0 IPIFTER SECURITZATCRABS4 06/07/24 06/07/24 0500,000 120,000,000 0 120,000,000 0 IPIFTER SECURITZATCRABS4 06/11/24 06/11/24 06/11/24 120,000,000 120,000,000 120,000,000 120,000,000 120,000,000 120,000,000 120,000,000 120,000,000 1	HOME DEPOT, INC, CPCP4-2	06/20/24	06/20/24		75,000,000	75,000,000	0	75,000,000	
IpHTER SCUEIRIZATCPARS4 06/07/24 06/07/24 06/07/24 55.000.000 55.000.000 0 55.000.000 0 IPHTER SCUEIRIZATCPARS4 06/11/24 06/11/24 06/25/24 06/25/24 06/25/24 06/25/24 06/25/24 06/25/24 06/25/24 06/25/24 06/25/24 06/26/24 05/000.000 0 30,000.000 0 30,000.000 0 10/000.000 10/000.000 0 10/000.000	-								-
ÚPITE SECURITIZATCARES 04/11/24 04/11/24 02/000,000 10.0000,000 0 10.0000,000 0 LMA.AMERICAS LLC CPCRAS4 06/25/24 06/25/24 06/25/24 06/26/24 06/26/24 06/26/24 06/26/24 06/000,000 0 50.000,000 0 LONGSHIP FUNDING LICPAB54 06/03/24 06/03/24 06/03/24 06/04/24 20.000,000 0 20.000,000 0 20.000,000 0 170,000,000 0 170,000,000 0 170,000,000 0 170,000,000 0 170,000,000 0 170,000,000 0 170,000,000 0 170,000,000 0 170,000,000 0 170,000,000 0 170,000,000 0 170,000,000 0 150,000,000 0 150,000,000 0 150,000,000 0 150,000,000 0 150,000,000 0 160,000,000 0 100,070,000 0 100,070,000 0 100,070,000 0 100,070,000 0 100,070,000 0 100,000,000 0 120,000,000	-								
IMA-AMERICAS LLC CPCPABS4 06/25/24 06/25/24 06/25/24 06/25/24 0000000 0 30.000,000 0 LMA-AMERICAS LLC CPCPABS4 06/26/24 06/26/24 06/26/24 05/2000 50,000,000 0 50,000,000 0 170,000,000 0 170,000,000 0 170,000,000 0 170,000,000 0 170,000,000 0 170,000,000 0 170,000,000 0 170,000,000 0 170,000,000 0 170,000,000 0 170,000,000 0 170,000,000 0 170,000,000 0 170,000,000 0 170,000,000 0 150,000,000 0 150,000,000 0 150,000,000 0 150,000,000 0 100,000,000 0 100,000,000 0 100,000,000 0 100,000,000 0 120,678,000 120,678,000 120,678,000 120,678,000 0 120,678,000 0 120,678,000 0 120,678,000 0 120,678,000 0 120,678,000 0 120,678,000 0 <td< td=""><td></td><td></td><td></td><td></td><td></td><td></td><td></td><td></td><td>-</td></td<>									-
LMA.MERICAS LLC CPCPABS4 04/24/24 06/03/24 06/03/24 50.000.000 0 50.000.000 0 LONGSHIP FUNDING LLCPABS4 06/03/24 06/03/24 06/03/24 170.000.000 0 170.000.000 0 LONGSHIP FUNDING LLCPABS4 06/01/24 06/04/24 06/04/24 25.000.000 25.000.000 0 25.000.000 0 LONGSHIP FUNDING LLCPABS4 06/10/24 06/12/24 06/02/24 46.000.000 15.000.000 0 45.000.000 0 LONGSHIP FUNDING LLCPABS4 06/27/24 06/27/24 06/27/24 46.000.000 15.000.000 0 45.000.000 0 LONGSHIP FUNDING LLCPABS4 06/27/24 06/27/24 06/27/24 46.000.000 10.000.000 0 12.0678.000 0 12.0678.000 0 12.0678.000 0 12.0678.000 0 12.0678.000 0 12.0678.000 0 12.0678.000 0 12.0678.000 0 12.0678.000 0 12.0678.000 0 12.0678.000 0 12.0678.000 0	· · · · · · · · · · · · · · · · · · ·						-		
LONGSHIP FUNDING LLCPABS4 04/03/24 06/03/24 06/03/24 170,000,000 170,000,000 0 170,000,000 0 LONGSHIP FUNDING LLCPABS4 06/04/24 06/04/24 200,000,000 0 200,000,000 0 200,000,000 0 200,000,000 0 200,000,000 0 200,000,000 0 200,000,000 0 200,000,000 0 150,000,000 0 150,000,000 0 150,000,000 0 160,000,000 0 160,000,000 0 100,000,000 0<									-
LONSSHIP FUNDING LLCPABS4 06/04/24 06/02/4 06/10/24 25,000,000 0 25,000,000 0 LONGSHIP FUNDING LLCPABS4 06/10/24 06/10/24 06/10/24 05,000,000 15,000,000 0 15,000,000 0 LONGSHIP FUNDING LLCPABS4 06/20/24 06/20/24 06/20/24 46,000,000 46,000,000 0 100,000,000 100,000,000 0 100,000,000 100,000,000 100,000,000 100,000,000 100,000,000 100,00							-		-
LONGSHIP FUNDING LLCPABS4 06/12/24 06/12/24 06/20/24 06/2	LONGSHIP FUNDING LLCPABS4	06/04/24					0		0
LONGSHIP FUNDING LLCPAB54 06/20/24 02/20/24 02/2	LONGSHIP FUNDING LLCPABS4	06/10/24	06/10/24	06/10/24	25,000,000	25,000,000	0	25,000,000	0
LONGSHIP FUNDING LLCPABS4 06/27/24 06/27/24 06/27/24 100,000,000 0 100,000,000 0 MATCHPOINT FINANCE CPABS4 06/25/24 06/25/24 120,678,000 0 260,000,000 0 260,000,000 0 260,000,000 0 260,000,000 0 260,000,000 0 260,000,000 0 200,000,000 200,000,000 200,000,000 200,000,00	LONGSHIP FUNDING LLCPABS4	06/12/24	06/12/24	06/12/24	150,000,000	150,000,000	0	150,000,000	0
MATCHPOINT FINANCE CPABS4 06/25/24 06/25/24 06/25/24 120.678,000 120.678,000 0 MUEG BANK LTD, CPCP 06/13/24 06/13/24 06/13/24 260.000,000 260.000,000 0 260.000,000 0 NATIONAL BANK OF CACP4-2 06/17/24 06/17/24 06/17/24 260.000,000 200.000,000 0 200.000,000 0 NATIONAL BUILDINGCP4-2 06/17/24 06/17/24 06/17/24 250.000,000 250.000,000 0 300.000,000 0 NATIONALIDE BUILDINGCP4-2 06/18/24 06/18/24 89.000,000 300.000,000 0 300.000,000 0 300.000,000 0 300.000,000 0 140.000,000 0 15.000,000 0 15.000,000 0 15.000,000 0 15.000,000 0 15.000,000 0 15.000,000 0 15.000,000 0 15.000,000 0 15.000,000 0 15.000,000 0 15.000,000 0 15.000,000 0 15.000,000 0 15.000,000 0									-
MUFG BANK LTD, CPCP 06/13/24 06/13/24 06/13/24 06/0000 260,000,000 0 260,000,000 0 NATIONNED BUILDINGCP4-2 06/17/24 06/17/24 06/17/24 250,000,000 200,000,000 0 200,000,000 0 NATIONNIDE BUILDINGCP4-2 06/18/24 06/18/24 89,000,000 89,000,000 0 89,000,000 0 NATIONNIDE BUILDINGCP4-2 06/18/24 06/18/24 89,000,000 300,000,000 0 300,000,000 0 NATIONNIDE BUILDINGCP4-2 06/18/24 06/24/24 300,000,000 300,000,000 0 18,000,000 0 300,000,000 0 115,000,000 0 115,000,000 0 115,000,000 0 115,000,000 0 115,000,000 0 115,000,000 0 115,000,000 0 115,000,000 0 115,000,000 0 115,000,000 0 115,000,000 0 115,000,000 0 115,000,000 0 115,000,000 0 115,000,000 0 116,000,000,00 0									-
NATIONAL BANK OF CACP4-2 06/17/24 06/17/24 06/17/24 200,000,000 200,000,000 0 200,000,000 0 NATIONVIDE BUILDINGCP4-2 06/18/24 06/18/24 06/18/24 89,000,000 89,000,000 0 89,000,000 0 NATIONVIDE BUILDINGCP4-2 06/18/24 06/18/24 06/18/24 89,000,000 0 89,000,000 0 NATIONVIDE BUILDINGCP4-2 06/18/24 06/18/24 06/18/24 06/00,000 0 18,000,000 0 NATIONVIDE BUILDINGCP4-2 06/11/24 06/11/24 06/11/24 148,000,000 0 148,000,000 0 NATIONVIDE BUILDING TWSCPABS3 06/05/24 06/05/24 115,000,000 115,000,000 0 15,000,000 0 PODIUM FUNDING TRUSCPABS3 06/11/24 06/18/24 06/18/24 118,878,000 118,878,000 118,878,000 0 118,878,000 0 100,000,000 0 0 00,000,000 0 0 00,000,000 0 0 0 0 0 0 0							-		
NATIONWIDE BUILDINGCP4-2 06/17/24 06/17/24 06/17/24 06/17/24 06/18/24 89,000,000 250,000,000 0 250,000,000 0 NATIONWIDE BUILDINGCP4-2 06/18/24 06/18/24 06/000 300,000,000 0 300,000,000 0 300,000,000 0 300,000,000 0 300,000,000 0 300,000,000 0 300,000,000 0 300,000,000 0 300,000,000 0 300,000,000 0 300,000,000 0 148,000,000 0 148,000,000 0 148,000,000 0 15,000,000 <									-
NATIONWIDE BUILDINGCP4-2 06/18/24 06/18/24 89,000,000 89,000,000 0 89,000,000 0 NATIONWIDE BUILDINGCP4-2 06/24/24 06/24/24 300,000,000 300,000,000 0 300,000,000 0 NESTLE CAPITAL CORPCP4-2 06/11/24 06/11/24 148,000,000 148,000,000 0 148,000,000 0 PODIUM FUNDING TRUSCPABS3 06/05/24 06/05/24 06/05/24 06/05/24 115,000,000 0 15,000,000 0 PODIUM FUNDING TRUSCPABS3 06/11/24 06/11/24 06/18/24 118,878,000 118,878,000 0 118,878,000 0 SHEFFIELD RECEIVABLCPABS4 06/10/24 06/10/24 90,000,000 90,000,000 0 90,000,000 0 SHEFFIELD RECEIVABLCPABS4 06/20/24 06/20/24 48,000,000 48,000,000 0 18,000,000 0 SHEFFIELD RECEIVABLCPABS4 06/20/24 06/20/24 48,000,000 148,000,000 0 125,000,000 0 125,000,000 0 125,000,000 125,000,000							-		
NATIONWIDE BUILDINGCP4-2 06/24/24 06/24/24 06/24/24 0000,000 0 300,000,000 0 NESTLE CAPITAL CORPCP4-2 06/11/24 06/11/24 06/11/24 148,000,000 0 148,000,000 0 148,000,000 0 148,000,000 0 15,000,000									-
PODIUM FUNDING TRUSCPABS3 06/05/24 06/05/24 06/05/24 115,000,000 0 115,000,000 0 PODIUM FUNDING TRUSCPABS3 06/11/24 06/11/24 06/11/24 06/01/24 50,000,000 0							0		0
PODIUM FUNDING TRUSCPABS3 06/11/24 06/11/24 06/11/24 06/11/24 06/11/24 06/11/24 06/11/24 06/11/24 06/11/24 06/11/24 06/11/24 06/11/24 06/11/24 06/11/24 06/11/24 06/11/24 06/11/24 06/10/24 06/11/24 00/10/24 00/000/00 0 00/000/00 0 00/000/00 0 00/000/00 0 00/000/00 0 00/000/00 0 00/000/00 0 00/000/00 0 00/000/00 0 00/000/00 0 00/000/00 0 00/000/00 0 00/000/00 0 00/000/00 0 00/000/00 0 00/000/00 0 00/00/00 0 00/00/00 0 </td <td>NESTLE CAPITAL CORPCP4-2</td> <td>06/11/24</td> <td>06/11/24</td> <td>06/11/24</td> <td>148,000,000</td> <td>148,000,000</td> <td>0</td> <td>148,000,000</td> <td>0</td>	NESTLE CAPITAL CORPCP4-2	06/11/24	06/11/24	06/11/24	148,000,000	148,000,000	0	148,000,000	0
RIDGEFIELD FUNDING CPABS4 06/18/24 06/18/24 06/18/24 118,878,000 118,878,000 0 118,878,000 0 SHEFFIELD RECEIVABLCPABS4 06/10/24 06/10/24 06/10/24 06/10/24 09,000,000 0 00,000,000 0 SHEFFIELD RECEIVABLCPABS4 06/11/24 06/11/24 06/11/24 100,000,000 100,000,000 0 100,000,000 0 SHEFFIELD RECEIVABLCPABS4 06/20/24 06/20/24 06/20/24 06/20/24 08,000,000 0 125,000,000 0 125,000,000 0 125,000,000 0 125,000,000 0 125,000,000 0 125,000,000 0 125,000,000 0 125,000,000 0 125,000,000 0 125,000,000 0 125,000,000 0 125,000,000 0 125,000,000 0 125,000,000 0 125,000,000 0 125,000,000 0 125,000,000 0 125,000,000 125,000,000 125,000,000 125,000,000 125,000,000 125,000,000 125,000,000 125,000,000	PODIUM FUNDING TRUSCPABS3	06/05/24	06/05/24	06/05/24	115,000,000	115,000,000	0	115,000,000	0
SHEFFIELD RECEIVABLCPABS4 06/10/24 06/10/24 06/10/24 90,000,000 90,000,000 0 90,000,000 0 SHEFFIELD RECEIVABLCPABS4 06/11/24 06/11/24 06/11/24 100,000,000 0 100,000,000 0 SHEFFIELD RECEIVABLCPABS4 06/20/24 06/20/24 06/20/24 48,000,000 48,000,000 0 48,000,000 0 SHEFFIELD RECEIVABLCPABS4 06/20/24 06/20/24 06/20/24 48,000,000 48,000,000 0 48,000,000 0 STARBIRD FUNDING COCPABS4 06/20/24 06/20/24 06/20/24 85,000,000 30,000,000 0 30,000,000 0 TOYOTA CREDIT DE PUCP 06/17/24 06/17/24 06/03/24 75,000,000 75,000,000 0 30,000,000 0 UNITEDHEALTH GROUP,CP4-2 06/03/24 06/03/24 06/03/24 75,000,000 75,000,000 0 100,000,000 0 UNITEDHEALTH GROUP,CP4-2 06/25/24 06/25/24 06/25/24 100,000,000 0 100,000,000 0 <									
SHEFFIELD RECEIVABLCPABS4 06/11/24 06/11/24 06/11/24 100,000,000 0 100,000,000 0 SHEFFIELD RECEIVABLCPABS4 06/20/24 06/20/24 06/20/24 06/20/24 48,000,000 48,000,000 0 48,000,000 0 SHEFFIELD RECEIVABLCPABS4 06/24/24 06/24/24 06/24/24 125,000,000 125,000,000 0 125,000,000 0 STARBIRD FUNDING COCPABS4 06/20/24 02/20/24 02/20/24 02/20/24 02/20/24 02/20/24 02/20/24 02/20/20/24 02/20/20/20 00/20/20/20 02/20/20/20 02/20/20/24 02/20/									
SHEFFIELD RECEIVABLCPABS4 06/20/24 06/20/24 06/20/24 06/20/24 06/20/24 125,000,000 0 125,000,000 0 SHEFFIELD RECEIVABLCPABS4 06/24/24 06/24/24 06/24/24 125,000,000 0 125,000,000 0 125,000,000 0 STARBIRD FUNDING COCPABS4 06/20/24 06/20/24 06/20/24 85,000,000 85,000,000 0 85,000,000 0 85,000,000 0<							-		
SHEFFIELD RECEIVABLCPABS4 06/24/24 06/24/24 06/24/24 125,000,000 0 125,000,000 0 STARBIRD FUNDING COCPABS4 06/20/24 06/20/24 06/20/24 85,000,000 85,000,000 0 85,000,000 0 TOYOTA CREDIT DE PUCP 06/17/24 06/17/24 06/03/24 025,000,000 0 00,000,000 0 UNITEDHEALTH GROUP,CP4-2 06/03/24 06/03/24 06/03/24 06/02/24 00,000,000 0 00,000,000 0 0 00,000,000 0 0 0 0 0 0 0 0 0 0 0									
STARBIRD FUNDING COCPABS4 06/20/24 06/20/24 06/20/24 85,000,000 85,000,000 0 85,000,000 0 TOYOTA CREDIT DE PUCP 06/17/24 06/17/24 06/07/24 30,000,000 30,000,000 0 30,000,000 0 TRUIST BANK CDCD 06/03/24 06/03/24 06/03/24 06/03/24 75,000,000 75,000,000 0 75,000,000 0 UNITEDHEALTH GROUP,CP4-2 06/03/24 06/03/24 06/03/24 100,000,000 100,000,000 0 125,000,000 0 UNITEDHEALTH GROUP,CP4-2 06/25/24 06/25/24 06/25/24 100,000,000 100,000,000 0 100,000,000 0 UNITEDHEALTH GROUP,CP4-2 06/26/24 06/26/24 200,000,000 200,000,000 0 200,000,000 0 UNITEDHEALTH GROUP,CP4-2 06/27/24 06/27/24 06/27/24 25,000,000 20,000,000 0 200,000,000 0 UNITED FAITH GROUP,CP4-2 06/27/24 06/27/24 06/20/24 200,000,000 25,000,000 25,000,000							-		
TOYOTA CREDIT DE PUCP 06/17/24 06/17/24 06/17/24 30,000,000 30,000,000 0 30,000,000 0 TRUIST BANK CDCD 06/03/24 06/03/24 06/03/24 75,000,000 75,000,000 0 75,000,000 0 UNITEDHEALTH GROUP,CP4-2 06/03/24 06/03/24 06/03/24 125,000,000 125,000,000 0 125,000,000 0 UNITEDHEALTH GROUP,CP4-2 06/25/24 06/25/24 06/25/24 100,000,000 100,000,000 0 100,000,000 0 UNITEDHEALTH GROUP,CP4-2 06/26/24 06/25/24 06/25/24 20,000,000 20,000,000 0 200,000,000 0 UNITEDHEALTH GROUP,CP4-2 06/26/24 06/26/24 20,000,000 20,000,000 0 200,000,000 0 UNITED FAATH GROUP,CP4-2 06/27/24 06/20/24 20,000,000 25,000,000 20,000,000 0 UNITED FAATHS TREASURY BILL 06/20/24 06/20/24 200,000,000 0 20,000,000 0 WESTPAC BANKING CORCP4-2 06/11/24									
TRUIST BANK CDCD 06/03/24 06/03/24 06/03/24 75,000,000 75,000,000 0 75,000,000 0 UNITEDHEALTH GROUP,CP4-2 06/03/24 06/03/24 06/03/24 125,000,000 0 125,000,000 0 UNITEDHEALTH GROUP,CP4-2 06/25/24 06/25/24 06/25/24 100,000,000 0 100,000,000 0 UNITEDHEALTH GROUP,CP4-2 06/25/24 06/25/24 06/26/24 200,000,000 0 200,000,000 0 UNITEDHEALTH GROUP,CP4-2 06/27/24 06/27/24 06/27/24 25,000,000 25,000,000 0 25,000,000 0 UNITEDHEALTH GROUP,CP4-2 06/20/24 06/20/24 06/20/24 20,000,000 200,000,000 0 25,000,000 0 UNITED STATES TREASURY BILL 06/20/24 06/20/24 200,000,000 200,000,000 0 200,000,000 0 WESTPAC BANKING CORCP4-2 06/11/24 06/11/24 107,000,000 0 107,000,000 0									
UNITEDHEALTH GROUP,CP4-2 06/25/24 06/25/24 06/25/24 100,000,000 0 100,000,000 0 UNITEDHEALTH GROUP,CP4-2 06/26/24 06/26/24 06/26/24 200,000,000 0 200,000,000 0 UNITEDHEALTH GROUP,CP4-2 06/27/24 06/27/24 06/27/24 25,000,000 25,000,000 0 200,000,000 0 UNITED STATES TREASURY BILL 06/20/24 06/20/24 06/20/24 200,000,000 0 200,000,000 0 WESTPAC BANKING CORCP4-2 06/11/24 06/11/24 107,000,000 107,000,000 0 107,000,000 0							0		
UNITEDHEALTH GROUP,CP4-2 06/26/24 06/26/24 06/26/24 200,000,000 200,000,000 0 200,000,000 0 UNITEDHEALTH GROUP,CP4-2 06/27/24 06/27/24 06/27/24 25,000,000 25,000,000 0 25,000,000 0 UNITED STATES TREASURY BILL 06/20/24 06/20/24 06/20/24 200,000,000 200,000,000 0 200,000,000 0 WESTPAC BANKING CORCP4-2 06/11/24 06/11/24 107,000,000 107,000,000 107,000,000 0	UNITEDHEALTH GROUP,CP4-2	06/03/24	06/03/24	06/03/24	125,000,000	125,000,000	0	125,000,000	0
UNITEDHEALTH GROUP,CP4-2 06/27/24 06/27/24 06/27/24 25,000,000 25,000,000 0 25,000,000 0 UNITED STATES TREASURY BILL 06/20/24 06/20/24 06/20/24 200,000,000 200,000,000 0 200,000,000 0 WESTPAC BANKING CORCP4-2 06/11/24 06/11/24 107,000,000 107,000,000 0 107,000,000 0									
UNITED STATES TREASURY BILL 06/20/24 06/20/24 06/20/24 200,000,000 200,000,000 0 200,000,000 0 WESTPAC BANKING CORCP4-2 06/11/24 06/11/24 06/11/24 107,000,000 0 107,000,000 0									
WESTPAC BANKING CORCP4-2 06/11/24 06/11/24 107,000,000 0 107,000,000 0									
HIZCHO TRIARTY 06/03/24 06/03/24 06/03/24 130,000,000 130,000,000 0 130,000,000 0 HSBC TRIPARTY 06/03/24 06/03/24 100,000,000 100,000,000 0 100,000,000 0									



escription	Maturity	Trade	Settle	Paror	Principal	Traded	Settlement	Realized
	Date	Date	Date	Shares	0/2 000 000	Interest	Amount	Gain(Loss
ANK OF AMERICA TRIPARTY IZUHO TRIPARTY	06/03/24 06/04/24	06/03/24 06/04/24	06/03/24 06/04/24	962,000,000 150,000,000	962,000,000 150,000,000	0	962,000,000	0
BCTRIPARTY	06/04/24	06/04/24	06/04/24	100,000,000	100,000,000	0	100,000,000	0
NK OF AMERICA TRIPARTY	06/04/24	06/04/24	06/04/24	392,000,000	392,000,000	0	392,000,000	0
ZUHO TRIPARTY	06/05/24	06/05/24	06/05/24	150,000,000	150,000,000	0	150,000,000	0
BCTRIPARTY	06/05/24	06/05/24	06/05/24	100,000,000	100,000,000	0	100,000,000	0
NK OF AMERICA TRIPARTY	06/05/24	06/05/24	06/05/24	410,000,000	410,000,000	0	410,000,000	0
ZUHO TRIPARTY	06/06/24	06/06/24	06/06/24	150,000,000	150,000,000	0	150,000,000	0
BCTRIPARTY	06/06/24	06/06/24	06/06/24	100,000,000	100,000,000	0	100,000,000	0
NK OF AMERICA TRIPARTY	06/06/24	06/06/24	06/06/24	467,000,000	467,000,000	0	467,000,000	0
	06/07/24	06/07/24	06/07/24	150,000,000	150,000,000	0	150,000,000	0
BC TRIPARTY	06/07/24 06/07/24	06/07/24 06/07/24	06/07/24 06/07/24	100,000,000	100,000,000	0	100,000,000	0
NK OF AMERICA TRIPARTY ZUHO TRIPARTY	06/10/24	06/10/24	06/10/24	451,000,000 150,000,000	451,000,000 150,000,000	0	451,000,000 150,000,000	0
BCTRIPARTY	06/10/24	06/10/24	06/10/24	100,000,000	100,000,000	0	100,000,000	0
NK OF AMERICA TRIPARTY	06/10/24	06/10/24	06/10/24	509,000,000	509,000,000	0	509,000,000	0
ZUHO TRIPARTY	06/11/24	06/11/24	06/11/24	150,000,000	150,000,000	0	150,000,000	0
BCTRIPARTY	06/11/24	06/11/24	06/11/24	100,000,000	100,000,000	0	100,000,000	0
NK OF AMERICA TRIPARTY	06/11/24	06/11/24	06/11/24	657,000,000	657,000,000	0	657,000,000	0
ZUHO TRIPARTY	06/12/24	06/12/24	06/12/24	150,000,000	150,000,000	0	150,000,000	0
3C TRIPARTY	06/12/24	06/12/24	06/12/24	100,000,000	100,000,000	0	100,000,000	0
NK OF AMERICA TRIPARTY	06/12/24	06/12/24	06/12/24	777,000,000	777,000,000	0	777,000,000	0
CUHO TRIPARTY	06/13/24	06/13/24	06/13/24	150,000,000	150,000,000	0	150,000,000	0
SC TRIPARTY	06/13/24	06/13/24	06/13/24	100,000,000	100,000,000	0	100,000,000	0
NK OF AMERICA TRIPARTY	06/13/24	06/13/24	06/13/24	393,000,000	393,000,000	0	393,000,000	0
ZUHO TRIPARTY	06/14/24	06/14/24	06/14/24	150,000,000	150,000,000	0	150,000,000	0
BC TRIPARTY	06/14/24	06/14/24	06/14/24	100,000,000	100,000,000	0	100,000,000	0
NK OF AMERICA TRIPARTY	06/14/24	06/14/24	06/14/24	309,000,000	309,000,000	0	309,000,000	0
	06/17/24	06/17/24	06/17/24	150,000,000	150,000,000	0	150,000,000	0
BC TRIPARTY NK OF AMERICA TRIPARTY	06/17/24 06/17/24	06/17/24 06/17/24	06/17/24 06/17/24	100,000,000 392,000,000	100,000,000 392,000,000	0	392,000,000	0
UHO TRIPARTY	06/18/24	06/18/24	06/18/24	150,000,000	150,000,000	0	150,000,000	0
SC TRIPARTY	06/18/24	06/18/24	06/18/24	100,000,000	100,000,000	0	100,000,000	0
NK OF AMERICA TRIPARTY	06/18/24	06/18/24	06/18/24	796,000,000	796,000,000	0	796,000,000	0
CUHO TRIPARTY	06/20/24	06/20/24	06/20/24	150,000,000	150,000,000	0	150,000,000	0
BCTRIPARTY	06/20/24	06/20/24	06/20/24	100,000,000	100,000,000	0	100,000,000	0
NK OF AMERICA TRIPARTY	06/20/24	06/20/24	06/20/24	729,000,000	729,000,000	0	729,000,000	0
ZUHO TRIPARTY	06/21/24	06/21/24	06/21/24	150,000,000	150,000,000	0	150,000,000	0
BCTRIPARTY	06/21/24	06/21/24	06/21/24	100,000,000	100,000,000	0	100,000,000	0
NK OF AMERICA TRIPARTY	06/21/24	06/21/24	06/21/24	652,000,000	652,000,000	0	652,000,000	0
ZUHO TRIPARTY	06/24/24	06/24/24	06/24/24	150,000,000	150,000,000	0	150,000,000	0
BCTRIPARTY	06/24/24	06/24/24	06/24/24	100,000,000	100,000,000	0	100,000,000	0
NK OF AMERICA TRIPARTY	06/24/24	06/24/24	06/24/24	763,000,000	763,000,000	0	763,000,000	0
ZUHO TRIPARTY	06/25/24	06/25/24	06/25/24	150,000,000	150,000,000	0	150,000,000	0
BC TRIPARTY	06/25/24	06/25/24	06/25/24	100,000,000	100,000,000	0	100,000,000	0
NK OF AMERICA TRIPARTY	06/25/24	06/25/24	06/25/24	655,000,000	655,000,000	0	655,000,000	0
	06/26/24	06/26/24	06/26/24	150,000,000	150,000,000	0	150,000,000	0
BC TRIPARTY NK OF AMERICA TRIPARTY	06/26/24 06/26/24	06/26/24 06/26/24	06/26/24 06/26/24	100,000,000 675,000,000	100,000,000 675,000,000	0	100,000,000 675,000,000	0
UHO TRIPARTY	06/27/24	06/27/24	06/27/24	150,000,000	150,000,000	0	150,000,000	0
BCTRIPARTY	06/27/24	06/27/24	06/27/24	100,000,000	100,000,000	0	100,000,000	0
NK OF AMERICA TRIPARTY	06/27/24	06/27/24	06/27/24	894,000,000	894,000,000	0	894,000,000	0
ZUHO TRIPARTY	06/28/24	06/28/24	06/28/24	150,000,000	150,000,000	0	150,000,000	0
BCTRIPARTY	06/28/24	06/28/24	06/28/24	100,000,000	100,000,000	0	100,000,000	0
NK OF AMERICA TRIPARTY	06/28/24	06/28/24	06/28/24	528,000,000	528,000,000	0	528,000,000	0
ZUHO BANK, LTD., CANADA BRANCH	06/11/24	06/11/24	06/11/24	190,000,000	190,000,000	0	190,000,000	0
IB BANK ASA NEW YORK	06/11/24	06/11/24	06/11/24	750,000,000	750,000,000	0	750,000,000	0
ZUHO BANK, LTD. NEW YORK BRANCH	06/11/24	06/11/24	06/11/24	800,000,000	800,000,000	0	800,000,000	0
ZUHO BANK, LTD., CANADA BRANCH	06/12/24	06/12/24	06/12/24	180,000,000	180,000,000	0	180,000,000	0
IB BANK ASA NEW YORK	06/12/24	06/12/24	06/12/24	800,000,000	800,000,000	0	800,000,000	0
UHO BANK, LTD. NEW YORK BRANCH	06/12/24	06/12/24	06/12/24	850,000,000	850,000,000	0	850,000,000	0
STRALIA AND NEW ZEALAND BANKING GROUP D. D. D. D		06/20/24	06/20/24	1,295,000,000	1,295,000,000	0	1,295,000,000	0
	06/18/24	06/18/24	06/18/24	600,000,000	600,000,000	0	600,000,000	0
NAMRO BANK N.V.	06/20/24	06/20/24	06/20/24	1,295,000,000	1,295,000,000	0	1,295,000,000	0
	06/13/24	06/13/24	06/13/24	900,000,000	900,000,000	0	900,000,000	0
ZUHO BANK, LTD. NEW YORK BRANCH	06/13/24	06/13/24	06/13/24	1,000,000,000 690,000,000	1,000,000,000	0	1,000,000,000	0
BOBANK NEW YORK ZUHO BANK, LTD., CANADA BRANCH	06/20/24 06/14/24	06/20/24 06/14/24	06/20/24 06/14/24	95,000,000	690,000,000 95,000,000	0	690,000,000 95,000,000	0
IB BANK ASA NEW YORK	06/14/24	06/14/24	06/14/24	800,000,000	800,000,000	0	800,000,000	0
ZUHO BANK, LTD. NEW YORK BRANCH	06/14/24	06/14/24	06/14/24	900,000,000	900,000,000	0	900,000,000	0
ZUHO BANK, LTD., CANADA BRANCH	06/17/24	06/17/24	06/17/24	85,000,000	85,000,000	0	85,000,000	0
IB BANK ASA NEW YORK	06/17/24	06/17/24	06/17/24	800,000,000	800,000,000	0	800,000,000	0
ZUHO BANK, LTD. NEW YORK BRANCH	06/17/24	06/17/24	06/17/24	900,000,000	900,000,000	0	900,000,000	0
				,			, ,	



Description	Maturity	Trade	Settle	Paror	Principal	Traded	Settlement	Realized
	Date	Date	Date	Shares		Interest	Amount	Gain(Loss)
DNB BANK ASA NEW YORK	06/18/24	06/18/24	06/18/24	800,000,000	800,000,000	0	800,000,000	0
MIZUHO BANK, LTD. NEW YORK BRANCH RABOBANK NEW YORK	06/18/24 06/25/24	06/18/24 06/25/24	06/18/24 06/25/24	900,000,000	900,000,000	0	900,000,000	0
MIZUHO BANK, LTD., CANADA BRANCH	06/20/24	06/20/24	06/20/24	600,000,000 165,000,000	600,000,000 165,000,000	0	600,000,000 165,000,000	0
DNB BANK ASA NEW YORK	06/20/24	06/20/24	06/20/24	800,000,000	800,000,000	0	800,000,000	0
MIZUHO BANK, LTD. NEW YORK BRANCH	06/20/24	06/20/24	06/20/24	850,000,000	850,000,000	0	850,000,000	0
RABOBANK NEW YORK	06/26/24	06/26/24	06/26/24	690,000,000	690,000,000	0	690,000,000	0
AUSTRALIA AND NEW ZEALAND BANKING GROUP	06/26/24	06/26/24	06/26/24	1,290,000,000	1,290,000,000	0	1,290,000,000	0
LTD.								
ABN AMRO BANK N.V.	06/26/24	06/26/24	06/26/24	1,290,000,000	1,290,000,000	0	1,290,000,000	0
MIZUHO BANK, LTD., CANADA BRANCH	06/21/24	06/21/24	06/21/24	510,000,000	510,000,000	0	510,000,000	0
DNB BANK ASA NEW YORK	06/21/24	06/21/24	06/21/24	800,000,000	800,000,000	0	800,000,000	0
MIZUHO BANK, LTD. NEW YORK BRANCH	06/21/24	06/21/24 06/24/24	06/21/24 06/24/24	520,000,000	520,000,000	0	520,000,000 500,000,000	0
MIZUHO BANK, LTD., CANADA BRANCH DNB BANK ASA NEW YORK	06/24/24 06/24/24	06/24/24	06/24/24	500,000,000 900,000,000	500,000,000 900,000,000	0	900,000,000	0
MIZUHO BANK, LTD. NEW YORK BRANCH	06/24/24	06/24/24	06/24/24	525,000,000	525,000,000	0	525,000,000	0
MIZUHO BANK, LTD., CANADA BRANCH	06/25/24	06/25/24	06/25/24	625,000,000	625,000,000	0	625,000,000	0
DNB BANK ASA NEW YORK	06/25/24	06/25/24	06/25/24	1,000,000,000	1,000,000,000	0	1,000,000,000	0
MIZUHO BANK, LTD. NEW YORK BRANCH	06/25/24	06/25/24	06/25/24	400,000,000	400,000,000	0	400,000,000	0
MIZUHO BANK, LTD., CANADA BRANCH	06/26/24	06/26/24	06/26/24	900,000,000	900,000,000	0	900,000,000	0
DNB BANK ASA NEW YORK	06/26/24	06/26/24	06/26/24	1,000,000,000	1,000,000,000	0	1,000,000,000	0
MIZUHO BANK, LTD. NEW YORK BRANCH	06/26/24	06/26/24	06/26/24	125,000,000	125,000,000	0	125,000,000	0
MIZUHO BANK, LTD., CANADA BRANCH	06/27/24	06/27/24	06/27/24	885,000,000	885,000,000	0	885,000,000	0
DNB BANK ASA NEW YORK	06/27/24	06/27/24	06/27/24	1,000,000,000	1,000,000,000	0	1,000,000,000	0
DNB BANK ASA NEW YORK	06/28/24	06/28/24	06/28/24	1,000,000,000	1,000,000,000	0	1,000,000,000	0
MIZUHO BANK, LTD., CANADA BRANCH	06/28/24	06/28/24	06/28/24	890,000,000	890,000,000	0	890,000,000	0
	06/05/24	06/05/24	06/05/24	635,000,000	635,000,000	0	635,000,000	0
AUSTRALIA AND NEW ZEALAND BANKING GROUP	06/05/24	06/05/24	06/05/24	1,325,000,000	1,325,000,000	0	1,325,000,000	0
ABN AMRO BANK N.V.	06/05/24	06/05/24	06/05/24	1,325,000,000	1,325,000,000	0	1,325,000,000	0
RABOBANK NEW YORK	06/06/24	06/06/24	06/06/24	680,000,000	680,000,000	0	680,000,000	0
MIZUHO BANK, LTD., CANADA BRANCH	06/03/24	06/03/24	06/03/24	235,000,000	235,000,000	0	235,000,000	0
DNB BANK ASA NEW YORK	06/03/24	06/03/24	06/03/24	750,000,000	750,000,000	0	750,000,000	0
MIZUHO BANK, LTD. NEW YORK BRANCH	06/03/24	06/03/24	06/03/24	800,000,000	800,000,000	0	800,000,000	0
MIZUHO BANK, LTD., CANADA BRANCH	06/04/24	06/04/24	06/04/24	235,000,000	235,000,000	0	235,000,000	0
DNB BANK ASA NEW YORK	06/04/24	06/04/24	06/04/24	700,000,000	700,000,000	0	700,000,000	0
MIZUHO BANK, LTD. NEW YORK BRANCH	06/04/24	06/04/24	06/04/24	800,000,000	800,000,000	0	800,000,000	0
DNB BANK ASA NEW YORK	06/05/24	06/05/24	06/05/24	700,000,000	700,000,000	0	700,000,000	0
MIZUHO BANK, LTD., CANADA BRANCH	06/05/24	06/05/24	06/05/24	250,000,000	250,000,000	0	250,000,000	0
MIZUHO BANK, LTD. NEW YORK BRANCH	06/05/24	06/05/24	06/05/24	800,000,000	800,000,000	0	800,000,000	0
	06/12/24	06/12/24	06/12/24	600,000,000	600,000,000	0	600,000,000	0
MIZUHO BANK, LTD., CANADA BRANCH AUSTRALIA AND NEW ZEALAND BANKING GROUP	06/06/24 06/12/24	06/06/24 06/12/24	06/06/24 06/12/24	195,000,000 1,300,000,000	195,000,000 1,300,000,000	0	195,000,000 1,300,000,000	0
LTD.	00/12/24	00/12/24	00/12/24	1,300,000,000	1,300,000,000	U	1,300,000,000	U
ABN AMRO BANK N.V.	06/12/24	06/12/24	06/12/24	1,300,000,000	1,300,000,000	0	1,300,000,000	0
DNB BANK ASA NEW YORK	06/06/24	06/06/24	06/06/24	800,000,000	800,000,000	0	800,000,000	0
MIZUHO BANK, LTD. NEW YORK BRANCH	06/06/24	06/06/24	06/06/24	850,000,000	850,000,000	0	850,000,000	0
RABOBANK NEW YORK	06/13/24	06/13/24	06/13/24	695,000,000	695,000,000	0	695,000,000	0
MIZUHO BANK, LTD., CANADA BRANCH	06/07/24	06/07/24	06/07/24	185,000,000	185,000,000	0	185,000,000	0
DNB BANK ASA NEW YORK	06/07/24	06/07/24	06/07/24	700,000,000	700,000,000	0	700,000,000	0
MIZUHO BANK, LTD. NEW YORK BRANCH	06/07/24	06/07/24	06/07/24	820,000,000	820,000,000	0	820,000,000	0
DNB BANK ASA NEW YORK	06/07/24	06/07/24	06/07/24	200,000,000	200,000,000	0	200,000,000	0
MIZUHO BANK, LTD., CANADA BRANCH	06/10/24	06/10/24	06/10/24	195,000,000	195,000,000	0	195,000,000	0
DNB BANK ASA NEW YORK	06/10/24	06/10/24	06/10/24	1,100,000,000	1,100,000,000	0	1,100,000,000	0
MIZUHO BANK, LTD. NEW YORK BRANCH Total Maturities	06/10/24	06/10/24	06/10/24	850,000,000	850,000,000	0	850,000,000	0
Paydowns				97,355,405,000	97,355,405,000	U	97,355,405,000	V
ARIFL 2024-A A I	03/14/25	06/17/24	06/17/24	3,966,300	3,966,300	0	3,966,300	0
EFF 2023-3 A1	10/21/24	06/20/24	06/20/24	1,410,859	1,410,859	0	1,410,859	0
EFF 2024-1 A1	02/20/25	06/20/24	06/20/24	2,928,721	2,928,721	0	2,928,721	0
GALC 2024-1 A1	02/18/25	06/17/24	06/17/24	4,154,909	4,154,909	0	4,154,909	0
TLOT 2024-AAI	02/20/25	06/20/24	06/20/24	7,088,542	7,088,542	0	7,088,542	0
WLAKE 2024-IA AI	03/17/25	06/17/24	06/17/24	8,644,219	8,644,219	0	8,644,219	0
Total Paydowns				28,193,549	28,193,549	0	28,193,549	0
Sells								
DREYFUS GOVT CASH MGMT FUND	02/01/27	06/04/24	06/04/24	5,347,261	5,347,261	0	5,347,261	0
DREYFUS GOVT CASH MGMT FUND	02/01/27	06/07/24	06/07/24	5,860,642	5,860,642	0	5,860,642	0
DREYFUS GOVT CASH MGMT FUND	02/01/27	06/11/24	06/11/24	1,486,058	1,486,058	0	1,486,058	0
DREYFUS GOVT CASH MGMT FUND	02/01/27	06/13/24	06/13/24	4,224,109	4,224,109	0	4,224,109	0
DREYFUS GOVT CASH MGMT FUND	02/01/27	06/18/24	06/18/24	10,973,154	10,973,154	0	10,973,154	0
DREYFUS GOVT CASH MGMT FUND DREYFUS GOVT CASH MGMT FUND	02/01/27	06/24/24	06/24/24	4,701,727	4,701,727	0	4,701,727	0
Total Sells	02/01/27	06/26/24	06/26/24	3,902,022 36,494,973	3,902,022 36,494,973	0	3,902,022 36,494,973	0
				30,777,773	55,177,775		55,171,775	



1801 Hermitage Boulevard, Suite 100 Tallahassee, Florida 32308 (850) 488-4406

https://prime.sbafla.com

Our Mission

Our mission is to provide superior investment management and trust services by proactively and comprehensively managing risk and adhering to the highest ethical, fiduciary, and professional standards.

Federated Hermes